# Production of Pectin from Citrus, Lemon and Orange

Manufacturing Plant, Detailed Project Report, Profile, Business Plan, Industry Trends, Market Research, Survey, Manufacturing Process, Machinery, Raw Materials, Feasibility Study, Investment Opportunities, Cost and Revenue, Plant Economics, Production Schedule, Working Capital Requirement, Plant Layout, Process Flow Sheet, Cost of Project, Projected Balance Sheets, Profitability Ratios, Break Even Analysis



#### Introduction

Pectin is a structural heteropolysaccharide contained in the primary cell walls of terrestrial plants. It was first isolated and described in 1825 by Henri Braconnot. It is produced commercially as a white to light brown powder, mainly extracted from citrus fruits, and is used in food as a gelling agent, particularly in jams and jellies.



It is also used in dessert fillings, medicines, sweets, as a stabilizer in fruit juices and milk drinks, and as a source of dietary fiber.

Pectin is a naturally occurring substance (a polysaccaride) found in all plant tissue, calcium pectin being present between the cell walls and serving as a strengthening or building agent.



Fruits naturally possessing relatively large amount of pectin include lemons, bitter oranges, apples, quinces, currants and plums. The main use for pectin (vegetable agglutinate) is as a gelling agent, thickening agent and stabilizer in food. The classical application is giving the jelly-like consistency to jams or marmalades, which would otherwise be sweet juices.



Moreover, economic development in China has resulted in increasing purchase power of consumers, leading to increasing demand for high-quality processed foods.

Market for pectin has been witnessing significant growth on account of rising demand for food products from developed as well as developing economies. The industry has been mature in developed regions such Europe, followed by North America. However, the industry for pectin is anticipated to grow rapidly in emerging economies such as China and India owing to change in lifestyle of the individuals as well as changing consumer preferences for convenience foods.



Although the industry for pectin is rapidly growing driven by rising demand for processed and convenience foods, growing preference towards functional foods from various health conscious consumers have also played a key role in the growth of the market. As a whole it is a good project for new entrepreneurs to invest.

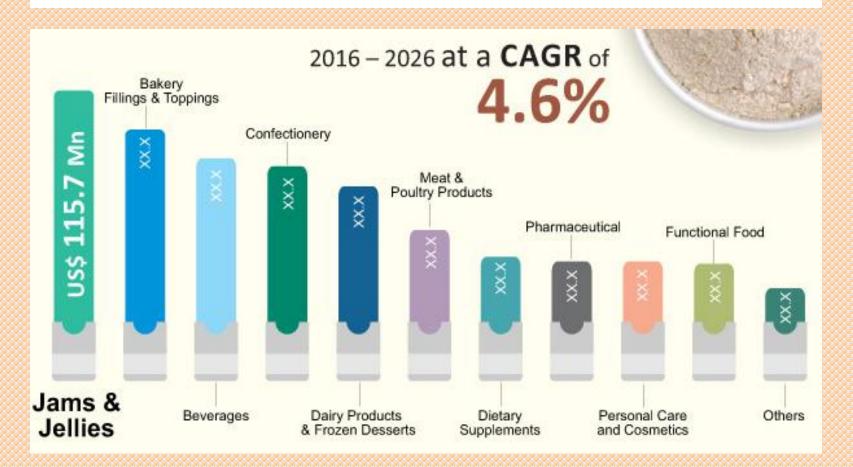


#### **Market Outlook**

Pectin market was estimated to be valued at more than US\$ 10 Mn by 2016 end and is expected to expand at a value CAGR of 5.3% over the forecast period.



#### Global Pectin Market

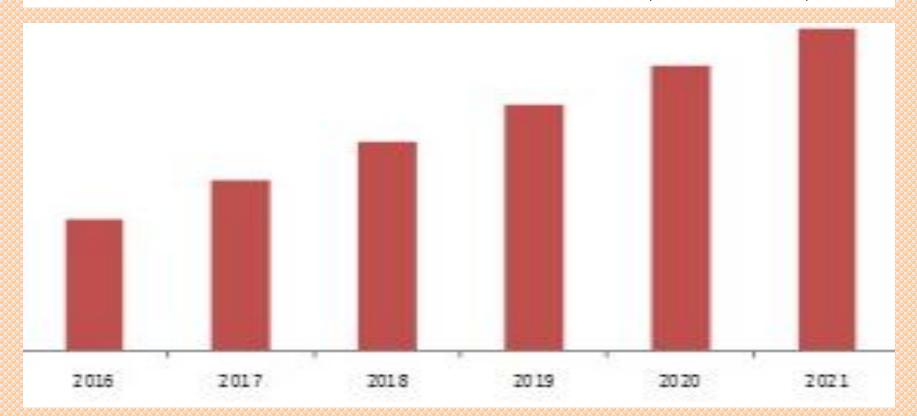




The global pectin market is expected to reach 1.9 billion by 2025, growing at an anticipated CAGR of 7.1% from 2016 to 2025.



#### Pectin Market Value, 2016-2021(\$ Million)





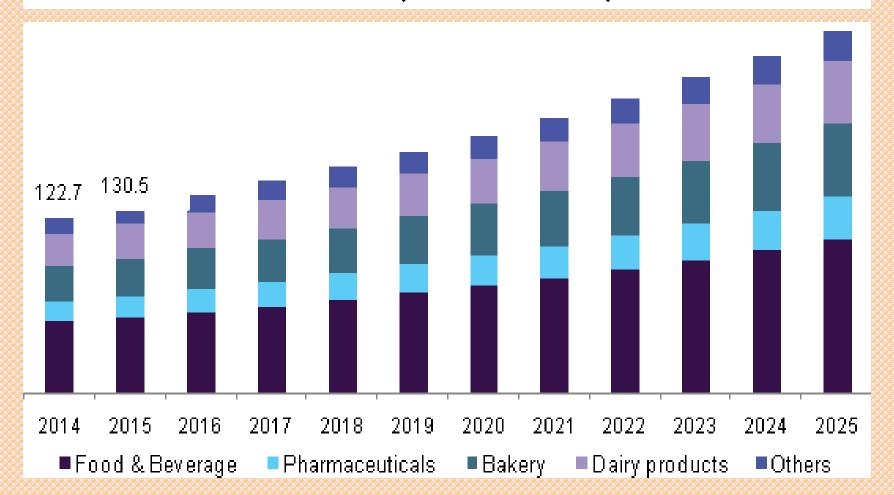
The global pectin market size was valued at USD 964.1 million in 2015 and is anticipated to grow at a CAGR of 7.1% over the next nine years. Increasing health concerns and growing usages of healthy & organic raw materials for producing edible products is expected to drive the market in the foreseeable period.



Pectin is a plant-derived soluble fiber compound, found in the plants cell walls. It is mainly extracted from citrus fruits, apples, apricots, cherries, oranges, and carrots. However, the major raw material used for the production of industrial product is apple and dried citrus peel which is available in white and light brown powder commercially.



U.S. Pectin Market Revenue by Application, 2014- 2025 (USD Million)





#### Few Indian Major Players are as under

- Krishna pectins pvt. Ltd.
- Devson Impex Private Limited
- Gujarat General Food Chem Pvt. Ltd.
- Asha Ram & Sons Private Limited



						2000000000000	
F PROJE	СТ	MEANS OF FINANCE					
					<b>Propose</b>		
<b>Existing</b>	<b>Proposed</b>	Total	<b>Particulars</b>	<b>Existing</b>	d	Total	
0.00	10.00	10.00	Capital	0.00	414.99	414.99	
0.00	130.50	130.50	Share Premium	0.00	0.00	0.00	
			Other Type Share				
0.00	1288.72	1288.72	Capital	0.00	0.00	0.00	
0.00	6.00	6.00	Reserves & Surplus	0.00	0.00	0.00	
0.00	55.25	55.25	Cash Subsidy	0.00	0.00	0.00	
0.00	15.00	15.00	Internal Cash Accruals	0.00	0.00	0.00	
			Long/Medium Term				
0.00	0.00	0.00	Borrowings	0.00	1244.98	1244.98	
0.00	2.00	2.00	Debentures / Bonds	0.00	0.00	0.00	
			Unsecured				
0.00	128.00	128.00	Loans/Deposits	0.00	0.00	0.00	
0.00	24.51	24.51					
0.00	1659.98	1659.98	TOTAL	0.00	1659.98	1659.98	
	0.00 0.00 0.00 0.00 0.00 0.00 0.00	0.00       130.50         0.00       1288.72         0.00       6.00         0.00       55.25         0.00       15.00         0.00       0.00         0.00       2.00         0.00       128.00         0.00       24.51	Existing         Proposed         Total           0.00         10.00         10.00           0.00         130.50         130.50           0.00         1288.72         1288.72           0.00         6.00         6.00           0.00         55.25         55.25           0.00         15.00         15.00           0.00         2.00         2.00           0.00         128.00         128.00           0.00         24.51         24.51	Existing         Proposed         Total         Particulars           0.00         10.00         10.00 Capital           0.00         130.50         130.50 Share Premium           Other Type Share         0.00         1288.72 Capital           0.00         6.00         6.00 Reserves & Surplus           0.00         55.25         55.25 Cash Subsidy           0.00         15.00         15.00 Internal Cash Accruals Long/Medium Term           0.00         0.00         0.00 Borrowings           0.00         2.00         Debentures / Bonds Unsecured           0.00         128.00         128.00 Loans/Deposits           0.00         24.51         24.51	Existing         Proposed         Total         Particulars         Existing           0.00         10.00         10.00 Capital         0.00           0.00         130.50         130.50 Share Premium         0.00           0.00         1288.72         1288.72 Capital         0.00           0.00         6.00         6.00 Reserves & Surplus         0.00           0.00         55.25         55.25 Cash Subsidy         0.00           0.00         15.00         Internal Cash Accruals         0.00           Long/Medium Term         0.00         0.00           0.00         2.00         Debentures / Bonds         0.00           Unsecured         128.00         Loans/Deposits         0.00           0.00         24.51         24.51	Existing         Proposed         Total         Particulars         Existing         Propose d           0.00         10.00         10.00 Capital         0.00         414.99           0.00         130.50         130.50 Share Premium         0.00         0.00           0.00         1288.72         1288.72 Capital         0.00         0.00           0.00         6.00         Reserves & Surplus         0.00         0.00           0.00         55.25         55.25 Cash Subsidy         0.00         0.00           0.00         15.00         Internal Cash Accruals Long/Medium Term         0.00         0.00         1244.98           0.00         2.00         2.00 Debentures / Bonds Unsecured         0.00         0.00         0.00           0.00         128.00         128.00 Loans/Deposits         0.00         0.00         0.00	



Year	Annu	alised	Book Value	Debt	Dividen d		iined iings	Payout	Probabl e Market Price	P/E Ratio	Yield Price/ Book Value
	EPS	CEPS	Por	Share	Per Share	Dor 9	Share			No.of Times	
	· CF3	, CEP3	, Lei	Silale `	\ \	%	\ \	%	`	1111162	%
						100.0		70			70
1-2	3.88	9.51	13.88	24.00	0.00	0	3.88	0.00	3.88	1.00	0.00
						100.0					
2-3	6.08	10.89	19.96	18.00	0.00	0	6.08	0.00	6.08	1.00	0.00
						100.0					
3-4	8.32	12.43	28.28	12.00	0.00	0	8.32	0.00	8.32	1.00	0.00
4-						100.0					
5	10.56	14.07	38.84	6.00	0.00	0	10.56	0.00	10.56	1.00	0.00
5-						100.0					
6	12.77	15.78	51.61	0.00	0.00	0	12.77	0.00	12.77	1.00	0.00



Year	D	). S. C. R	-	-	Equity as- Equity	Net	n on		Profita	ibility F	Ratio	Assets Turnov er Ratio	Curre nt Ratio
	Individ ual	Cumulat ive	Overa II					GPM	PBT	PAT	Net Contri bution		

%

1.82

0.98

0.48

0.20

0.04

%

%

32.71

%

40.47

45.74

%

49.40

%

51.94

%

%

16.71%

28.97%

37.63%

43.91%

48.53%

%

%

20.90

25.01

%

28.22

%

30.72

(Number of

times)

3.00

1.73

0.90

0.42

0.15

0.00

3.00

1.73

0.90

0.42

0.15

0.00

1.83

2.13 4-5 1.69 5-6 2.52 1.83

1.38

1.57

1.81

Initia

1-

2

2-3

3-4



(Number of times)

1.38

1.47

1.57

www.entrepreneurindia.co

%

%

%

%

%

%

0.64

0.74

0.80

0.80

0.78

15.57 889.3 85.93

4

31

50

68

86

1037. 85.91

1185. 85.91

1333. 85.91

1481. 85.90

0.74

1.40

2.22

3.22

16.98

г	•	ı	F		ľ	
E	5			•	ľ	-
				•	•	

BEP -	Maximum	Utilisation	Year

Cash BEP (% of Installed Capacity)

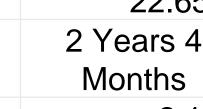
Total BEP (% of Installed Capacity)

IRR, PAYBACK and FACR

Payback Period of the Project is (In Years)

Fixed Assets Coverage Ratio (No. of times)

Internal Rate of Return .. (In %age)





35.07%

43.51%

22.65%



#### Major Queries/Questions Answered in the Report?

- 1. What is Pectin Manufacturing industry?
- 2. How has the Pectin Manufacturing industry performed so far and how will it perform in the coming years?
- 3. What is the Project Feasibility of Pectin Manufacturing Plant?
- 4. What are the requirements of Working Capital for setting up Pectin Manufacturing plant?



- 5. What is the structure of the Pectin Manufacturing Business and who are the key/major players?
- 6. What is the total project cost for setting up Pectin Manufacturing plant?
- 7. What are the operating costs for setting up Pectin Manufacturing plant?
- 8. What are the machinery and equipment requirements for setting up Pectin Manufacturing plant?



- 9. Who are the Suppliers and Manufacturers of Plant & Machinery for setting up Pectin Manufacturing plant?
- 10. What are the requirements of raw material for setting up Pectin Manufacturing plant?
- 11. Who are the Suppliers and Manufacturers of Raw materials for setting up Pectin Manufacturing plant?
- 12. What is the Manufacturing Process of Pectin?



- 13. What is the total size of land required for setting up Pectin Manufacturing plant?
- 14. What will be the income and expenditures for Pectin Manufacturing plant?
- 15. What are the Projected Balance Sheets of Pectin Manufacturing plant?
- 16. What are the requirement of utilities and overheads for setting up Pectin Manufacturing plant?
- 17. What is the Built up Area Requirement and cost for setting up Pectin Manufacturing Business?



- 18. What are the Personnel (Manpower)
  Requirements for setting up Pectin
  Manufacturing Business?
- 19. What are Statistics of Import & Export for Pectin?
- 20. What is the time required to break-even of Pectin Manufacturing Plant?
- 21. What is the Break-Even Analysis of Pectin Manufacturing plant?
- 22. What are the Project financials of Pectin Manufacturing plant?



- 23. What are the Profitability Ratios of Pectin Manufacturing plant?
- 24. What is the Sensitivity Analysis-Price/Volume of Pectin Manufacturing plant?
- 25. What are the Projected Pay-Back Period and IRR of Pectin Manufacturing plant?
- 26. What is the Process Flow Sheet Diagram of Pectin Manufacturing project?



27. What are the Market Opportunities for setting up Pectin Manufacturing plant?

28. What is the Market Study and Assessment for setting up Pectin Manufacturing plant?

29. What is the Plant Layout for setting up Pectin Manufacturing Business?



# Table of Contents of the Project Report



#### 1. PROJECT LOCATION

- 1.1. DISTRICT PROFILE & GEOTECHNICAL SITE CHARACTERIZATION
- 1.1.1. General
- 1.1.2. Location & Geographical Area
- 1.1.3. Topography
- 1.1.4. MAP
- 1.1.5. Economy
- 1.1.6. KEY PLAYERS IN THE IT & ELECTRONIC S ECTOR
- 1.1.7. Transport Communications
- 1.1.8. Educational and Medical Facilities



#### 2. INTRODUCTION

#### 3. PROPERTIES OF PECTIN

- 3.1. MOLECULAR STRUCTURE OF PECTIN
- 3.2. GELLING PROPERTIES OF PECTIN
- 3.3. GENERAL PROPERTIES OF PECTIN

#### 4. USES OF PECTIN

#### 5. HEALTH BENEFITS OF PECTIN

#### 6. TYPES OF PECTIN



### 7.1. IS 15929: 2012 PECTIN, FOOD GRADE — SPECIFICATION

#### 8. PECTIN STANDARDIZATION

#### 9. MARKET SURVEY

#### 10. EXPORT & IMPORT: ALL COUNTRIES

10.1. EXPORT: ALL COUNTRIES

10.2. IMPORT: ALL COUNTRIES



## 11. EXPORT & IMPORT STATISTICS DATA OF INDIA

- 11.1. EXPORT STATISTICS DATA FOR PECTIN
- 11.2. IMPORT STATISTICS DATA FOR PECTIN
- 12. TESTING OF PECTIN CONTENT
- 13. RAW MATERIALS
- 14. MANUFACTURING PROCESS



- 14.1. BASIC RAW MATERIAL
- 14.2. PROCESS
- 15. PROCESS FLOW DIAGRAM
- 16. SUPPLIERS OF PLANT & MACHINERY
- 17. SUPPLIERS OF RAW MATERIAL
- 18. PHOTOGRAPHS/IMAGES FOR REFERENCE
- 18.1. PRODUCT PHOTOGRAPHS



- 18.2. MACHINERY PHOTOGRAPHS
- 18.3. RAW MATERIAL PHOTOGRAPHS

#### 19. PLANT LAYOUT

# 20. QUOTATION OF PLANT, MACHINERY AND EQUIPMENTS FROM SUPPLIER



#### **Project Financials**

•	Project at a Glance	Annexure
•	Assumptions for Profitability workings	1
•	Plant Economics	2
•	Production Schedule	3
•	Land & Building	4
	Factory Land & Building Site Development Expenses	



•	Plant & Machinery5 Indigenous Machineries
	Other Machineries (Miscellaneous, Laboratory etc.)
•	Other Fixed Assets6
	Furniture & Fixtures
	Pre-operative and Preliminary Expenses
	Technical Knowhow
	Provision of Contingencies
•	Working Capital Requirement Per Month7
	Raw Material
	Packing Material
	Lab & ETP Chemical Cost
	Consumable Store



•	Overheads Required Per Month and Per Annum
•	Salary and Wages9
•	Turnover Per Annum10
•	Share Capital11
	Equity Capital
	Preference Share Canital



- Annexure 1 :: Cost of Project and Means of Finance
- Annexure 2 :: Profitability and Net Cash Accruals
- Revenue/Income/Realisation
- Expenses/Cost of Products/Services/Items
- Gross Profit
- Financial Charges
- Total Cost of Sales
- Net Profit After Taxes
- Net Cash Accruals



- Annexure 3 :: Assessment of Working Capital requirements
- Current Assets
- Gross Working Capital
- Current Liabilities
- Net Working Capital
- Working Note for Calculation of Work-inprocess
- Annexure 4 :: Sources and Disposition of Funds



- Annexure 5 :: Projected Balance Sheets
- ROI (Average of Fixed Assets)
- RONW (Average of Share Capital)
- ROI (Average of Total Assets)
- Annexure 6 :: Profitability Ratios
- D.S.C.R
- Earnings Per Share (EPS)
- Debt Equity Ratio



• Annexure 7 :: Break-Even Analysis

- Variable Cost & Expenses
- Semi-Variable/Semi-Fixed Expenses
- Profit Volume Ratio (PVR)
- Fixed Expenses / Cost
- B.E.P



#### • Annexure 8 to 11 :: Sensitivity Analysis-Price/Volume

- Resultant N.P.B.T
- Resultant D.S.C.R
- Resultant PV Ratio
- Resultant DER
- Resultant ROI
- Resultant BEP



- Annexure 12 :: Shareholding Pattern and Stake Status
- Equity Capital
- Preference Share Capital
- Annexure 13 :: Quantitative Details-Output/Sales/Stocks
- Determined Capacity P.A of Products/Services
- Achievable Efficiency/Yield % of Products/Services/Items
- Net Usable Load/Capacity of Products/Services/Items
- Expected Sales/ Revenue/ Income of Products/ Services/
   Items



• Annexure 14 :: Product wise Domestic Sales

#### Realisation

- Annexure 15 :: Total Raw Material Cost
- Annexure 16 :: Raw Material Cost per unit
- Annexure 17 :: Total Lab & ETP Chemical Cost
- Annexure 18 :: Consumables, Store etc.
- Annexure 19 :: Packing Material Cost
- Annexure 20 :: Packing Material Cost Per Unit



- Annexure 21 :: Employees Expenses
- Annexure 22 :: Fuel Expenses
- Annexure 23 :: Power/Electricity Expenses
- Annexure 24 :: Royalty & Other Charges
- Annexure 25 :: Repairs & Maintenance

#### Expenses

- Annexure 26 :: Other Manufacturing Expenses
- Annexure 27 :: Administration Expenses
- Annexure 28 :: Selling Expenses



- Annexure 29 :: Depreciation Charges as per Books (Total)
- Annexure 30 :: Depreciation Charges as per Books (P & M)
- Annexure 31 :: Depreciation Charges as per IT Act WDV (Total)
- Annexure 32 :: Depreciation Charges as per IT Act WDV (P & M)
- Annexure 33 :: Interest and Repayment Term Loans
- Annexure 34 :: Tax on Profits
- Annexure 35 :: Projected Pay-Back Period and IRR



#### Reasons for buying our report:

- This report helps you to identify a profitable project for investing or diversifying into by throwing light to crucial areas like industry size, market potential of the product and reasons for investing in the product
- This report provides vital information on the product like it's characteristics and segmentation
- This report helps you market and place the product correctly by identifying the target customer group of the product



- This report helps you understand the viability of the project by disclosing details like machinery required, project costs and snapshot of other project financials
- The report provides a glimpse of government regulations applicable on the industry
- The report provides forecasts of key parameters which helps to anticipate the industry performance and make sound business decisions



#### Our Approach:

- Our research reports broadly cover Indian markets, present analysis,
   outlook and forecast for a period of five years.
- The market forecasts are developed on the basis of secondary research and are cross-validated through interactions with the industry players
- We use reliable sources of information and databases. And information from such sources is processed by us and included in the report



#### Scope of the Report

The report titled "Market Survey cum Detailed Techno Economic Feasibility Report on Pectin from Citrus, Lemon and Orange" provides an insight into the Pectin market in India with focus on uses and applications, Manufacturing Process, Process Flow Sheets, Plant Layout and Project Financials of Pectin from Citrus, Lemon and Orange project. The report assesses the market sizing and growth of the Indian Pectin Industry. While expanding a current business or while venturing into new business, entrepreneurs are often faced with the dilemma of zeroing in on a suitable product/line. And before diversifying/venturing into any product, they wish to study the following aspects of the identified product:



- Good Present/Future Demand
- Export-Import Market Potential
- Raw Material & Manpower Availability
- Project Costs and Payback Period

We at NPCS, through our reliable expertise in the project consultancy and market research field, have demystified the situation by putting forward the emerging business opportunity in the Pectin Manufacturing sector in India along with its business prospects. Through this report we have identified Pectin Manufacturing project as a lucrative investment avenue.



#### **Tags**

Pectin Production, Commercial Production of Pectin, Manufacturing of Pectin, Manufacturing Process of Pectin, Production of Pectin, Process for Extraction of Pectin, Manufacture of Pectin, Pectin Manufacturing, Pectin Production Line, Pectin in Food Industry, Pectin Production from Orange, Pectin Production Plant, Pectin Manufacture in India, Extraction of Pectin from Citrus, Production of Pectin from Citrus Peel, Citrus Processing, Report on Pectin from Citrus, Method for Extraction of Pectin from Lemon, Pectin Manufacture, Pectin Manufacturing Process, Process for Making Pectin, Methods for Making Pectin, Process for Production of Pectin, Food Processing Industry, Pectin Processing Plant, Processing & Production of Pectin, Pectin Production Process, Pectin Production Business, Production of Pectin from Lime, Pectin Production Equipment, How to Make Pectin from Orange, Pectin Extraction Methods, Method for Manufacturing of Pectin, Method for Production of Pectin, Business Plan for Manufacturing of Pectin, Production Method of Pectin, Business Ideas for Manufacturing of Pectin, Pectin Manufacturing Projects, Starting Pectin Manufacturing Business, Manufacturing Business of Pectin from Citrus, Production of Pectin from Lemon, Commercial Production of Pectin from Lemon, Manufacturing of Pectin from Lemon, Manufacturing Process of Pectin from Lemon, Process for Extraction of Pectin from Lemon, Manufacture of Pectin from Lemon, Pectin from Lemon Production Line,



#### **Tags**

Production of Pectin from Orange, Commercial Production of Pectin from Orange, Manufacturing of Pectin from Orange, Manufacturing Process of Pectin from Orange, Process for Extraction of Pectin from Orange, Manufacture of Pectin from Orange, Pectin from Orange Production Line, Pectin Production Project Ideas, Projects on Small Scale Industries, Small Scale Industries Projects Ideas, Pectin Production Based Small Scale Industries Projects, Project Profile on Small Scale Industries, How to Start Pectin Production in India, Pectin Production Projects, New Project Profile on Pectin Production Industries, Project Report on Pectin Production Industry, Detailed Project Report on Pectin from Orange, Project Report on Pectin from Orange, Pre-Investment Feasibility Study on Pectin from Lemon, Techno-Economic Feasibility Study on Pectin from Lemon, Feasibility Report on Pectin from Lemon, Free Project Profile on Pectin from Citrus, Project Profile on Pectin from Orange, Download Free Project Profile on Pectin from Citrus, Industrial Project Report, Project Consultant, Project Consultancy, NPCS, Niir, Process Technology Books, Business Consultancy, Business Consultant, Project Identification and Selection, Preparation of Project Profiles, Startup, Business Guidance, Business Guidance to Clients, Startup Project for Pectin from Orange,



#### **Tags**

Startup Project, Startup Ideas, Project for Startups, Startup Project Plan, Business Start-Up, Business Plan for Startup Business, Great Opportunity for Startup, Small Start-Up Business Project, Project Report for Bank Loan, Project Report for Bank Finance, Project Report Format for Bank Loan in Excel, Excel Format of Project Report and CMA Data, Project Report Bank Loan Excel, Detailed Project Plan Reports



# Niir Project Consultancy Services (NPCS) can provide Detailed Project Report on Production of Pectin from Citrus, Lemon and Orange

Manufacturing Plant, Detailed Project Report, Profile, Business Plan, Industry Trends, Market Research, Survey, Manufacturing Process, Machinery, Raw Materials, Feasibility Study, Investment Opportunities, Cost and Revenue, Plant Economics, Production Schedule, Working Capital Requirement, Plant Layout, Process Flow Sheet, Cost of Project, Projected Balance Sheets, Profitability Ratios, Break Even Analysis

#### See more

https://goo.gl/BHd4Wu

https://goo.gl/0qkdct

https://goo.gl/tFnYdJ



## Visit us at

www.entrepreneurindia.co



# Take a look at Niir Project Consultancy Services on #Street View

https://goo.gl/VstWkd

Locate us on Google Maps

https://goo.gl/maps/BKkUtq9gevT2



#### **OUR CLIENTS**

Our inexhaustible Client list includes public-sector companies, Corporate Houses, Government undertaking, individual entrepreneurs, NRI, Foreign investors, non-profit organizations and educational institutions from all parts of the World. The list is just a glimpse of our esteemed & satisfied Clients.

Click here to take a look <a href="https://goo.gl/G3ICjV">https://goo.gl/G3ICjV</a>



### Free Instant Online Project Identification & Selection Search Facility

Selection process starts with the generation of a product idea. In order to select the most promising project, the entrepreneur needs to generate a few ideas about the possible projects.

Here's we offer a best and easiest way for every entrepreneur to searching criteria of projects on our website <a href="https://www.entrepreneurindia.co">www.entrepreneurindia.co</a> that is "Instant Online Project

**Identification and Selection**"



NPCS Team has simplified the process for you by providing a "Free Instant Online Project Identification & Selection" search facility to identify projects based on multiple search parameters related to project costs namely: Plant & Machinery Cost, Total Capital Investment, Cost of the project, Rate of Return% (ROR) and Break Even Point % (BEP). You can sort the projects on the basis of mentioned pointers and identify a suitable project matching your investment requisites.

Click here to go

http://www.entrepreneurindia.co/project-identification



#### Contact us

**Niir Project Consultancy Services** 

106-E, Kamla Nagar, Opp. Spark Mall,

New Delhi-110007, India.

Email: npcs.ei@gmail.com, info@entrepreneurindia.co

Tel: +91-11-23843955, 23845654, 23845886, 8800733955

Mobile: +91-9811043595

Website: www.entrepreneurindia.co, www.niir.org

Take a look at NIIR PROJECT CONSULTANCY SERVICES on

**#StreetView** 

https://goo.gl/VstWkd



# NIIR PROJECT CONSULTANCY SERVICES

An ISO 9001:2015 Company



#### Who are we?

- One of the leading reliable names in industrial world for providing the most comprehensive technical consulting services
- We adopt a systematic approach to provide the strong fundamental support needed for the effective delivery of services to our Clients' in India & abroad



We at NPCS want to grow with you by providing solutions scale to suit your new operations and help you reduce risk and give a high return on application investments. We have successfully achieved top-notch quality standards with a high level of customer appreciation resulting in long lasting relation and large amount of referral work through technological breakthrough and innovative concepts. A large number of our Indian, Overseas and NRI Clients have appreciated our expertise for excellence which speaks volumes about our commitment and dedication to every client's success.



We bring deep, functional expertise, but are known for our holistic perspective: we capture value across boundaries and between the silos of any organization. We have proven a multiplier effect from optimizing the sum of the parts, not just the individual pieces. We actively encourage a culture of innovation, which facilitates the development of new technologies and ensures a high quality product.



#### What do we offer?

- Project Identification
- Detailed Project Reports/Pre-feasibility Reports
- Market Research Reports
- Business Plan
- Technology Books and Directory
- O Industry Trend
- Databases on CD-ROM
- Laboratory Testing Services
- Turnkey Project Consultancy/Solutions
- Entrepreneur India (An Industrial Monthly Journal)



#### How are we different?

- We have two decades long experience in project consultancy and market research field
- We empower our customers with the prerequisite know-how to take sound business decisions
- We help catalyze business growth by providing distinctive and profound market analysis
- We serve a wide array of customers, from individual entrepreneurs to Corporations and Foreign Investors
- We use authentic & reliable sources to ensure business precision



#### **Our Approach**

Requirement collection

Thorough analysis of the project

**Economic feasibility study of the Project** 

Market potential survey/research

**Report Compilation** 



#### Who do we serve?

- Public-sector Companies
- O Corporates
- Government Undertakings
- Individual Entrepreneurs
- $\circ$  NRI's
- Foreign Investors
- Non-profit Organizations, NBFC's
- Educational Institutions
- Embassies & Consulates
- Consultancies
- Industry / trade associations



#### **Sectors We Cover**

- O Ayurvedic And Herbal Medicines, Herbal Cosmetics
- Alcoholic And Non Alcoholic Beverages, Drinks
- O Adhesives, Industrial Adhesive, Sealants, Glues, Gum & Resin
- Activated Carbon & Activated Charcoal
- Aluminium And Aluminium Extrusion Profiles & Sections,
- O Bio-fertilizers And Biotechnology
- Breakfast Snacks And Cereal Food
- O Bicycle Tyres & Tubes, Bicycle Parts, Bicycle Assembling



#### Sectors We Cover Cont...

- Bamboo And Cane Based Projects
- Building Materials And Construction Projects
- Biodegradable & Bioplastic Based Projects
- Chemicals (Organic And Inorganic)
- Confectionery, Bakery/Baking And Other Food
- Cereal Processing
- Coconut And Coconut Based Products
- Cold Storage For Fruits & Vegetables
- Coal & Coal Byproduct



#### Sectors We Cover Cont...

- Copper & Copper Based Projects
- Dairy/Milk Processing
- O Disinfectants, Pesticides, Insecticides, Mosquito Repellents,
- Electrical, Electronic And Computer based Projects
- O Essential Oils, Oils & Fats And Allied
- Engineering Goods
- Fibre Glass & Float Glass
- Fast Moving Consumer Goods
- Food, Bakery, Agro Processing



#### Sectors We Cover cont...

- Fruits & Vegetables Processing
- Ferro Alloys Based Projects
- Fertilizers & Biofertilizers
- Ginger & Ginger Based Projects
- Herbs And Medicinal Cultivation And Jatropha (Biofuel)
- Hotel & Hospitability Projects
- Hospital Based Projects
- Herbal Based Projects
- Inks, Stationery And Export Industries



#### Sectors We Cover Cont...

- Infrastructure Projects
- Jute & Jute Based Products
- Leather And Leather Based Projects
- Leisure & Entertainment Based Projects
- Livestock Farming Of Birds & Animals
- Minerals And Minerals
- Maize Processing(Wet Milling) & Maize Based Projects
- Medical Plastics, Disposables Plastic Syringe, Blood Bags
- O Organic Farming, Neem Products Etc.



#### Sectors We Cover Cont...

- O Paints, Pigments, Varnish & Lacquer
- Paper And Paper Board, Paper Recycling Projects
- Printing Inks
- Packaging Based Projects
- Perfumes, Cosmetics And Flavours
- O Power Generation Based Projects & Renewable Energy Based

#### **Projects**

- Pharmaceuticals And Drugs
- Plantations, Farming And Cultivations
- O Plastic Film, Plastic Waste And Plastic Compounds
- O Plastic, PVC, PET, HDPE, LDPE Etc.



#### Sectors We Cover cont...

- Potato And Potato Based Projects
- Printing And Packaging
- Real Estate, Leisure And Hospitality
- Rubber And Rubber Products
- Soaps And Detergents
- Stationary Products
- O Spices And Snacks Food
- Steel & Steel Products
- Textile Auxiliary And Chemicals



#### Sectors We Cover Cont...

- Township & Residential Complex
- Textiles And Readymade Garments
- Waste Management & Recycling
- Wood & Wood Products
- Water Industry(Packaged Drinking Water & Mineral Water)
- Wire & Cable



#### Contact us

**Niir Project Consultancy Services** 

106-E, Kamla Nagar, Opp. Spark Mall,

New Delhi-110007, India.

Email: <u>npcs.ei@gmail.com</u>, <u>info@entrepreneurindia.co</u>

Tel: +91-11-23843955, 23845654, 23845886, 8800733955

Mobile: +91-9811043595

Website: www.entrepreneurindia.co, www.niir.org

Take a look at NIIR PROJECT CONSULTANCY SERVICES on

**#StreetView** 

https://goo.gl/VstWkd



#### Follow us



https://www.linkedin.com/company/niir-project-consultancy-services



>https://www.facebook.com/NIIR.ORG



>https://www.youtube.com/user/NIIRproject



https://plus.google.com/+EntrepreneurIndiaNewDelhi



>https://twitter.com/npcs\_in



https://www.pinterest.com/npcsindia/





For more information, visit us at:

<a href="https://www.niir.org">www.niir.org</a>
<a href="https://www.entrepreneurindia.co">www.entrepreneurindia.co</a>

