Readymade Garments:

Clothing Business Ideas

& Opportunities

Manufacturing Plant, Detailed Project Report, Profile, Business Plan, Industry Trends, Market Research, Survey, Manufacturing Process, Machinery, Raw Materials, Feasibility Study, Investment Opportunities, Cost and Revenue, Plant Economics, Production Schedule, Working Capital Requirement, Plant Layout, Process Flow Sheet, Cost of Project, Projected Balance Sheets, Profitability Ratios, Break Even Analysis

Introduction



Ready-made garments are mass-produced finished textile products of the clothing industry. They are made from many different fabrics and yarns. Their characteristics depend on the fibers used in their manufacture.

The garments are very simple to manufacture and easily marketable both in urban and rural areas. The demand of readymade garments is increasing day by day due to urbanization of the cities.









Readymade garments are a part of our daily life. Clothes are an epitome of a culture. People in different parts of the world have their own styles of dressing which symbolize their culture and status. The Readymade garments industry is increasing day by day due to changes of fashion in day to day life. The textile industry including readymade garments occupies a unique position in the Indian


economy.







- Its predominant presence in the Indian economy is manifested in terms of its significant contribution to the industrial production, employment generation and foreign exchange earnings.
- The readymade garment industry in India owes its existence to the emergence of a highly profitable market for exports. Ready-made garments account for approximately 45% of India's total textile exports.










It has immense potential for employment generation particularly in the rural and remote areas of the country on account of its close linkage with agriculture. They represent value added and less import sub sector. In the recent years, however, the domestic demand has also been growing rapidly. Thus, due to demand it is a good project for entrepreneurs to invest.






<u>Market Outlook</u>

India's textiles sector is one of the oldest industries in Indian economy dating back several centuries. Even today, textiles sector is one of the largest contributors to India's exports with approximately 15 per cent of total exports. The textiles industry is also labour intensive and is one of the largest employers.







2020.




- India is the sixth largest supplier of readymade garments in the world with a 3.7 per cent share in global exports.
- The textile industry employs about 51 million people directly and 68 million people indirectly. India's overall textile exports during FY 2015-16 stood at US\$ 40 billion. The Indian textiles industry, currently estimated at around US\$ 120 billion, is expected to reach US\$ 230 billion by



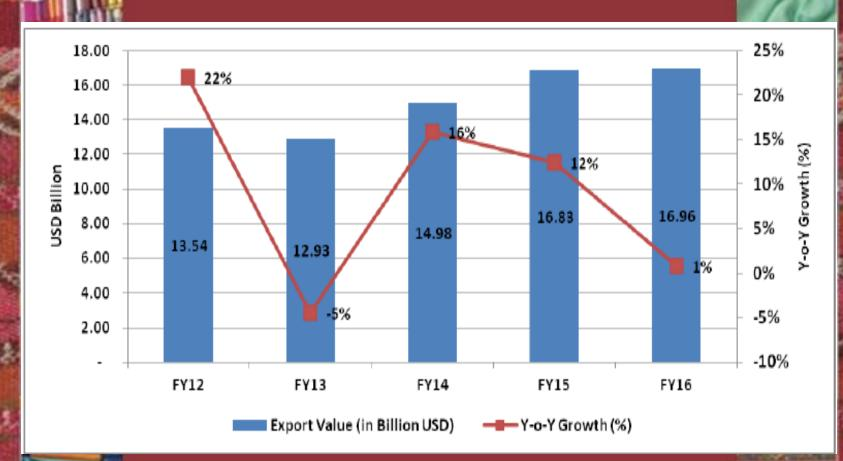




The Indian Textile Industry contributes approximately 4 per cent to India's Gross Domestic Product (GDP), and 14 per cent to overall Index of Industrial Production (IIP).



Indian Apparel Exports



Projections for India in World Exports

2				
	Year	World Textiles Exports (\$ Billion)	India's Exports (\$ billion)	
S	2016	860.6	54.4	
	2017	903.6	62.6	N -U
Č.	2018	948.8	72.1	
	2019	996.2	83.0	
*	2020	1046.0	95.5	17:34
	2021	1098.3	109.9	Necrosol State
1	2022	1153.3	126.5	12.4
-	2023	1210.9	145.6	-
/W.	entrepreneurindia.co			CS





The size of India's textile market in 2014 was USD99.0 billion which is expected to touch USD226 billion market by 2023 at a CAGR of 8.7 per cent between 2009-23E.





India's Textile Market Size



Few Indian Major Players are as under

- Achiever Apparels Pvt. Ltd.
- Arvind Clothing Ltd.
- Arvind Goodhill Suit Mfg. Pvt. Ltd.
 - Biba Apparels Pvt. Ltd.
 - Centex International Pvt. Ltd.
- Gini & Jony Ltd.

Project at a Glance



COST OF PROJECT

MEANS OF FINANCE

						Propose	
Particulars	Existing	Proposed	Total	Particulars	Existing	d	Total
Land & Site							
Development Exp.	0.00	105.00	105.00	Capital	0.00	95.93	95.93
Buildings	0.00	152.00	152.00	Share Premium	0.00	0.00	0.00
				Other Type Share			
Plant & Machineries	0.00	55.53	55.53	Capital	0.00	0.00	0.00
Motor Vehicles	0.00	6.00	6.00	Reserves & Surplus	0.00	0.00	0.00
Office Automation							
Equipments	0.00	31.50	31.50	Cash Subsidy	0.00	0.00	0.00
Technical Knowhow							
Fees & Exp.	0.00	5.00	5.00	Internal Cash Accruals	0.00	0.00	0.00
Franchise & Other				Long/Medium Term			
Deposits	0.00	0.00	0.00	Borrowings	0.00	287.80	287.80
Preliminary& Pre-							
operative Exp	0.00	2.00	2.00	Debentures / Bonds	0.00	0.00	0.00
Provision for				Unsecured			
Contingencies	0.00	4.00	4.00	Loans/Deposits	0.00	0.00	0.00
Margin Money - Working							
Capital	0.00	22.71	22.71				
TOTAL	0.00	383.74	383.74	TOTAL	0.00	383.74	383.74
	0.00			· • · · · ·	0.00		



Project at a Glance



1.2.1.1.1.1.1.1.1.1.1.1.1.1.1.1.1.1.1.1	No. of Concession, Name	and the second se								125	Charles and the
Year	- Annualised		Book Value	Debt	Dividen d	Retained Earnings		Payout Probabl e Market Price		P/E Ratio	Yield Price/ Book Value
	EPS CEPS		Per	Share	Per Share	Per Share				No.of Times	
	Ň	× ×	Ň	Ň	Ň	%	`	%	Ň		%
1-2	5.16	8.14	15.16	24.00	0.00	100.0 0	5.16	0.00	5.16	1.00	0.00
2-3	8.33	10.97	23.49	18.00	0.00	100.0 0	8.33	0.00	8.33	1.00	0.00
3-4	11.36	13.70	34.85	12.00	0.00	100.0 0	11.36	0.00	11.36	1.00	0.00
4- 5	14.23	16.30	49.09	6.00	0.00	100.0 0	14.23	0.00	14.23	1.00	0.00
5- 6	16.91	18.74	65.99	0.00	0.00	100.0 0	16.91	0.00	16.91	1.00	0.00



Pr	oje	ct a	t a	Gla	nce							1	K	2003
Year	D	. S. C. R	-	-	Equity as- Equity	Net	n on		Profita	ıbility F	Ratio		Assets Turnov er Ratio	
		Cumulat ive	Overa II					GPM	PBT	PAT	Net Contri bution			
	(Num	nber of tir	nes)	•	ber of es)	%	%	%	%	%		%		
Initia I				3.00	3.00									
1- 2	1.23	1.23		1.58	1.58	1.99		25.03 %	12.57%	8.33%	406.7 4	68.48 %	1.38	0.88
2-3	1.58	1.40		0.77	0.77	1.07		28.27 %	17.92%		465.1 4	67.12 %	1.50	1.27
3-4	1.98	1.57	1.96	0.34	0.34	0.57		30.41 %	21.62%	13.77 %	531.3 6	67.09 %	1.51	1.80
4-5	2.44	1.76		0.12	0.12	0.30		31.79 %	24.17%		597.5 9	67.07 %	1.46	2.44
5-6	2.98	1.96		0.00	0.00	0.15		32.63 %	25.90%		663.8 1	67.05 %	1.36	5.06
	28											H		20.0

(npcs)

Project at a Glance



npcs



BEP

BEP - Maximum Utilisation Year	5
Cash BEP (% of Installed Capacity)	58.48%
Total BEP (% of Installed Capacity)	61.14%
IRR, PAYBACK and FACR	
Internal Rate of Return (In %age)	25.08%
	2 Years 4
Payback Period of the Project is (In Years)	Months
Fixed Assets Coverage Ratio (No. of times)	3.910

Major Queries/Questions Answered in the Report?

- 1. What is Readymade Garments Manufacturing industry?
- 2. How has the Readymade Garments Manufacturing industry performed so far and how will it perform in the coming years ?
- 3. What is the Project Feasibility of Readymade Garments Manufacturing Plant ?
- 4. What are the requirements of Working Capital for setting up Readymade Garments Manufacturing project ?





5. What is the structure of the Readymade Garments Manufacturing Business and who are the key/major players ?

- 6. What is the total project cost for setting up Readymade Garments Manufacturing plant?
- 7. What are the operating costs for setting up Readymade Garments Manufacturing plant ?
- 8. What are the machinery and equipment requirements for setting up Readymade Garments Manufacturing project ?





9. Who are the Suppliers and Manufacturers of Plant & Machinery for setting up Readymade Garments Manufacturing plant ?

- 10. What are the requirements of raw material for setting up Readymade Garments Manufacturing project ?
- 11. Who are the Suppliers and Manufacturers of Raw materials for setting up Readymade Garments Manufacturing plant ?
- 12. What is the Manufacturing Process of Readymade Garments?



13. What is the total size of land required for setting up Readymade Garments Industry?

- 14. What will be the income and expenditures for Readymade Garments project ?
- 15. What are the Projected Balance Sheets of Readymade Garments Manufacturing plant ?
- 16. What are the requirement of utilities and overheads for setting up Readymade Garments Manufacturing project?
- 17. What is the Built up Area Requirement and cost for setting up Readymade Garments Manufacturing Business?



18. What are the Personnel (Manpower) Requirements for setting up Readymade Garments Production?

19. What are Statistics of Import & Export for Readymade Garments?

20. What is the time required to break-even of Readymade Garments Manufacturing ?

21.What is the Break-Even Analysis of Readymade Garments Manufacturing plant?

22.What are the Project financials of Readymade Garments Factory?





- 23. What are the Profitability Ratios of Readymade Garments Manufacturing plant?
- 24. What is the Sensitivity Analysis-Price/Volume of Readymade Garments Manufacturing project?
- 25. What are the Projected Pay-Back Period and IRR of Readymade Garments Manufacturing plant?
- 26. What is the Process Flow Sheet Diagram of Readymade Garments Manufacturing project?







- 28. What is the Market Study and Assessment for setting up Readymade Garments Manufacturing unit?
- 29. What is the Plant Layout for setting up Readymade Garments Manufacturing Business?









Table of Contentsof theProject Report



1. PROJECT LOCATION

- 1.1. DISTRICT PROFILE & GEOTECHNICAL SITE CHARACTERIZATION
- 1.1.1. General
- 1.1.2. Location & Geographical Area.
- 1.1.3. Topography
- 1.1.4. Map
- 1.1.5. Administrative set up.
- 1.1.6. Industry at a Glance
- 1.1.7. Growth Trend
- 1.1.8. Major Exportable Item





2. INTRODUCTION

- 2.1. HISTORY OF READYMADE GARMENTS2.2. FUTURE POTENTIALS
- 3. USES
- 4. JEANS
- 4.1. HISTORY OF JEANS4.2. KEY TRENDS IN DENIM MARKET4.3. POPULAR JEANS BRAND NAMES



5. B.I.S. SPECIFICATION

5.1. IS: 2364 – 1987– GLOSSARY OF TEXTILE TERMS-WOVEN FABRICS

6. IS: 15798 – 2007–TEXTILES—REQUIREMENTS FOR LABELLING AND MARKING OF CONSUMER TEXTILES — SPECIFICATION

- 7. BENEFITS OF WEARING JEANS
- 8. 100% EXPORT ORIENTED UNIT





9. MARKET SURVEY

9.1. READYMADE GARMENTS LEADING BRANDS 9.2. 9.3. COTTON GARMENTS 9.4. **UNDERGARMENTS** 9.5. MARKET STRUCTURE 9.6. LEADING BRANDS 9.7. DENIM AND JEANS NEWLY EMERGING INDICATORS 9.8. MARKET STRUCTURE 9.9. 9.10. LEADING BRAND



10. EXPORT & IMPORT: ALL COUNTRIES

10.1. EXPORT: ALL COUNTRIES10.2. IMPORT: ALL COUNTRIES

11. FINANCIALS & COMPARISON OF MAJOR INDIAN PLAYERS/COMPANIES

- 11.1. ABOUT FINANCIAL STATEMENTS OF CMIE DATABASE
- 11.2. PROFITS & APPROPRIATIONS
- 11.3. TOTAL LIABILITIES
- 11.4. TOTAL ASSETS
- 11.5. NET CASH FLOW FROM OPERATING ACTIVITIES
- 11.6. SECTION -I





11.6.1.	Name of Company with Contact Details
11.6.2.	Name of Director(S)
11.6.3.	Plant Capacity
11.6.4.	Location of Plant
11.6.5.	Name of Raw Material(S) Consumed With
	Quantity &Cost
11.7.	SECTION-II
11.7.1.	Assets
11.7.2.	Cash Flow
11.7.3.	Cost as % Ge of Sales
11.7.4.	Growth in Assets & Liabilities
11.7.5.	Growth in Income & Expenditure
11.7.6.	Income & Expenditure
11.7.7.	Liabilities
11.7.8.	Liquidity Ratios
11.7.9.	Profitability Ratio
nnos II	
(npcs)	www.entrepreneurindia.co

- 11.7.10. Profits
- 11.7.11. Return Ratios
- 11.7.12. Structure of Assets & Liabilities (%)
- 11.7.13. Working Capital & Turnover Ratios

12. EXPORT & IMPORT STATISTICS DATA

12.1. EXPORT STATISTICS DATA FOR JEANS (READYMADE GARMENT)
12.2. IMPORT STATISTICS DATA FOR JEANS (READYMADE GARMENT)

13. PRESENT MANUFACTURERS

14. PROPERTIES OF COTTON FIBRES



15. GUIDELINES FOR JUDGING QUALITY OF FABRICS

15.1. MATERIAL15.2. WEAVE15.3. FINISH15.4. FINISHING DETAILS

16. DENIM QUALITY

16.1. SIZE AND FIT STANDARDS16.2. DENIM FABRIC PROPERTIES16.3. DIMENSIONAL STABILITY16.4. TEAR STRENGTH



17. DENIM DYES

18. MANUFACTURING PROCESS OF JEANS

- 18.1. RAW MATERIAL REQUIRED
- 18.2. MANUFACTURING PROCESS
- 18.3. USED AND DISTRESSED LOOKS
- 18.4. ENVIRONMENTAL AND HUMANITARIAN IMPACT

19. PROCESS FLOW DIAGRAM OF JEANS

20. BUYING HOUSE

20.1. WORKING PROCEDURE OF A BUYING HOUSE





21.FLOW DIAGRAM OF BUYING HOUSE

22. QUALITY CONTROL

23. SUPPLIERS OF RAW MATERIAL

24. SUPPLIERS OF PLANT & MACHINERY

25. PHOTOGRAPHS/IMAGES FOR REFERENCE

25.1. MACHINERY PHOTOGRAPHS25.2. RAW MATERIALS PHOTOGRAPHS25.3. PRODUCT PHOTOGRAPHS



26. PLANT LAYOUT

27. QUOTATION OF PLANT, MACHINERY AND EQUIPMENTS FROM SUPPLIER






Project Financials

•	Project at a Glance	Annexure
•	Assumptions for Profitability workings	1
•	Plant Economics	2
•	Production Schedule	3
•	Land & Building	4
	Factory Land & Building Site Development Expenses	












- Salary and Wages9
- Turnover Per Annum10
- Share Capital.....

Equity Capital Preference Share Capital





- Annexure 1 :: Cost of Project and Means of Finance
- Annexure 2 :: Profitability and Net Cash Accruals
- Revenue/Income/Realisation
- Expenses/Cost of Products/Services/Items
- Gross Profit
- Financial Charges
- Total Cost of Sales
- Net Profit After Taxes
- Net Cash Accruals

• Annexure 3 :: Assessment of Working Capital requirements

- Current Assets
- Gross Working Capital
- Current Liabilities
- Net Working Capital
- Working Note for Calculation of Work-inprocess
- Annexure 4 :: Sources and Disposition of Funds





• Annexure 5 :: Projected Balance Sheets

- ROI (Average of Fixed Assets)
- RONW (Average of Share Capital)
- ROI (Average of Total Assets)
- Annexure 6 :: Profitability Ratios
- **D.S.C.R**
- Earnings Per Share (EPS)
- Debt Equity Ratio

• Annexure 7 :: Break-Even Analysis

- Variable Cost & Expenses
- Semi-Variable/Semi-Fixed Expenses
- Profit Volume Ratio (PVR)
- Fixed Expenses / Cost
 - B.E.P



• Annexure 8 to 11 :: Sensitivity Analysis-Price/Volume

- Resultant N.P.B.T
- Resultant D.S.C.R
- Resultant PV Ratio
- Resultant DER
- Resultant ROI
- Resultant BEP





- Annexure 12 :: Shareholding Pattern and Stake Status
- Equity Capital
- Preference Share Capital
- Annexure 13 :: Quantitative Details-Output/Sales/Stocks
- Determined Capacity P.A of Products/Services
- Achievable Efficiency/Yield % of Products/Services/Items
- Net Usable Load/Capacity of Products/Services/Items
- Expected Sales/ Revenue/ Income of Products/ Services/ Items





Annexure 14 :: Product wise Domestic Sales
 Realisation

••

::

•••

•••

•••

- Annexure 15
- Annexure 16
- Annexure 17
- Annexure 18
- Annexure 19
- Annexure 20

- **Total Raw Material Cost**
 - Raw Material Cost per unit
- **Total Lab & ETP Chemical Cost**
- **Consumables, Store etc.**
- Packing Material Cost
- **::** Packing Material Cost Per Unit





- Annexure 21
- Annexure 22
- Annexure 23
- Annexure 24
- Annexure 25

Expenses

- Annexure 26
- Annexure 27
 - Annexure 28

- **::** Employees Expenses
 - Fuel Expenses

•••

::

::

•••

::

•••

::

- **Power/Electricity Expenses**
- **Royalty & Other Charges**
- **Repairs & Maintenance**

- **Other Manufacturing Expenses**
 - **Administration Expenses**
- Selling Expenses



- Annexure 29 :: Depreciation Charges as per Books (Total)
- Annexure 30 :: Depreciation Charges as per Books (P & M)
- Annexure 31 :: Depreciation Charges as per IT Act WDV (Total)
- Annexure 32 :: Depreciation Charges as per IT Act WDV (P & M)
- Annexure 33 :: Interest and Repayment Term Loans
- Annexure 34 :: Tax on Profits
- Annexure 35 :: Projected Pay-Back Period and IRR

Reasons for Buying our Report:

• This report helps you to identify a profitable project for investing or diversifying into by throwing light to crucial areas like industry size, market potential of the product and reasons for investing in the product

- This report provides vital information on the product like it's characteristics and segmentation
- This report helps you market and place the product correctly by

identifying the target customer group of the product





- This report helps you understand the viability of the project by disclosing details like machinery required, project costs and snapshot of other project financials
- The report provides a glimpse of government regulations applicable on the industry
- The report provides forecasts of key parameters which helps to anticipate the industry performance and make sound business decisions







Our Approach:



• Our research reports broadly cover Indian markets, present analysis,

outlook and forecast for a period of five years.

- The market forecasts are developed on the basis of secondary research and are cross-validated through interactions with the industry players
- We use reliable sources of information and databases. And information from such sources is processed by us and included in the

report






Scope of the Report



The report titled "Market Survey cum Detailed Techno Economic Feasibility Report on Readymade Garments" provides an insight into the Readymade Garments market in India with focus on uses and applications, Manufacturing Process, Process Flow Sheets, Plant Layout and Project Financials of Readymade Garments project. The report assesses the market sizing and growth of the Indian Readymade Garments Industry. While expanding a current business or while venturing into new business, entrepreneurs are often faced with the dilemma of zeroing in on a suitable product/line. And before diversifying/venturing into any product, they wish to study the following aspects of the identified product:





- Good Present/Future Demand
- Export-Import Market Potential
- Raw Material & Manpower Availability
- Project Costs and Payback Period

We at NPCS, through our reliable expertise in the project consultancy and market research field, have demystified the situation by putting forward the emerging business opportunity in the Readymade Garments. sector in India along with its business prospects. Through this report we have identified Readymade Garments project as a lucrative investment avenue.



Tags



Indian Garment Industry, Garment Industry in India, Garment Industry, Projects on Readymade Garments, Textile Industry, Textiles and Garments, Textile Industry in India, Readymade Garments Industry, How to Start Garment Business With Low Investment, Most Profitable Apparel Business Ideas, Plan for Starting Up Readymade Garment Business, How to Start Clothing Business, How to Start Garment Business, How to Start Small Business, Garment Business, Readymade Garments Business Plan in India, Garment Business Opportunities, Small Textile Business Ideas, Small Business Ideas in Garment Industry, Profitable Small Business Opportunities in Clothing Industry, Start Readymade Garments Business, Garment Manufacturing Business, Readymade Garments Manufacturing, Commercial Readymade Garments Manufacturing Business, Project Report on Readymade Garments Manufacturing, Project Profile on Readymade Garments, Process of Garment Manufacturing, Garment Manufacturing Business Plan, How Can I Start Readymade Garments Business in India?, How do I Start Garments Business in India?, Starting Clothing Business, How to Start Clothing Line,



How to Start Successful Garment Manufacturing Business, Clothing Business Ideas & Opportunities, Starting Your Own Successful Clothing Line, Business Plan for Garment Manufacturing, Steps to Success for Clothing Industry, Production Planning for Garment Manufacturing, Production Planning in Clothing Industry, Textile & Garment Manufacturing, Manufacturing Process for Clothing Industry, How to Start Clothing and Apparel Business, Planning for Textile and Clothing Business, Starting & Operating Textile and Clothing Manufacturing Business, Business Plan for Opening Textile Manufacturing, Clothing Manufacturing Plant, I am Planning To Start Manufacturing Unit of Jeans?, Jeans Pant Manufacturing Unit, Process of Making Jeans, Jeans Manufacturing Industry, Guide to Start Jeans Manufacturing Business, Readymade Apparels Denim Manufacturing Unit, Denim Garments Making, How to Start Jeans Factory, Start Jeans Manufacturing Business, Readymade Garment Business, Garment Manufacturing Plant, Starting Garment Manufacturing Manufacturing Plant, Garment Manufacturing Unit, Textile and Apparel, Guideline for Garments Manufacturing Process, How to Start Garments Manufacturing in India, Set Up Small Scale Garment Manufacturing Unit., I Would Like to Start Garment Manufacturing Unit?, Apparel Production Unit, Business Opportunity in Garment Manufacturing, Apparel Manufacturing, Apparel Manufacturing Process, Apparel Production, Production of Clothes, Apparel Production Process, Readymade Garment Manufacturing Project Ideas, Projects on Small Scale Industries, Small Scale Industries Projects Ideas, Apparel Production Based Small Scale Industries Projects, Project Profile on Small Scale Industries, How to Start Garments Manufacturing Industry in India, Readymade Garment Manufacturing Projects,






New Project Profile on Apparel Production Industries, Project Report on Garments Manufacturing Industry, Detailed Project Report on Garments Manufacturing, Project Report on Readymade Garment Manufacturing, Pre-Investment Feasibility Study on Readymade Garment Manufacturing, Techno-Economic Feasibility Study on Garments Manufacturing, Feasibility Report on Garments Manufacturing, Free Project Profile on Readymade Garment Manufacturing, Project Profile on Garments Manufacturing, Download Free Project Profile on Apparel Production, Industrial Project Report, Project Consultant, Project Consultancy, NPCS, Niir, Process Technology Books, Business Consultancy, Business Consultant, Project Identification and Selection, Preparation of Project Profiles, Startup, Business Guidance, Business Guidance to Clients, Startup Project for Apparel Production, Startup Project, Startup Ideas,





Project for Startups, Startup Project Plan, Business Start-Up, Business Plan for Startup Business, Great Opportunity for Startup, Small Start-Up Business Project, Project Report for Bank Loan, Project Report for Bank Finance, Project Report Format for Bank Loan in Excel, Excel Format of Project Report and CMA Data, Project Report Bank Loan Excel, Detailed Project Plan Report



Niir Project Consultancy Services (NPCS) can provide Detailed Project Report on Readymade Garments: Clothing Business Ideas & Opportunities

See more https://goo.gl/awM4eD https://goo.gl/PwJ7av https://goo.gl/cpAzUy









Take a look at Niir Project Consultancy Services on #Street View https://goo.gl/VstWkd

Locate us on


Google Maps

https://goo.gl/maps/BKkUtq9gevT2

OUR CLIENTS

Our inexhaustible Client list includes public-sector companies, Corporate Houses, Government undertaking, individual entrepreneurs, NRI, Foreign investors, nonprofit organizations and educational institutions from all parts of the World. The list is just a glimpse of our esteemed & satisfied Clients.

Click here to take a look https://goo.gl/G3ICjV





Free Instant Online Project Identification & Selection Search Facility

Selection process starts with the generation of a product idea. In order to select the most promising project, the entrepreneur needs to generate a few ideas about the possible projects. Here's we offer a best and easiest way for every entrepreneur to searching criteria of projects on our website www.entrepreneurindia.co that is "Instant Online Project Identification and Selection"



NPCS Team has simplified the process for you by providing a "Free Instant Online Project Identification & Selection" search facility to identify projects based on multiple search parameters related to project costs namely: Plant & Machinery Cost, Total Capital Investment, Cost of the project, Rate of Return% (ROR) and Break Even Point % (BEP). You can sort the projects on the basis of mentioned pointers and identify a suitable project matching your investment requisites.

Click here to go

http://www.entrepreneurindia.co/project-identification



1

Contact us

Niir Project Consultancy Services 106-E, Kamla Nagar, Opp. Spark Mall, New Delhi-110007, India. Email: <u>npcs.ei@gmail.com</u>, <u>info@entrepreneurindia.co</u> Tel: +91-11-23843955, 23845654, 23845886, 8800733955 Mobile: +91-9811043595 Website : <u>www.entrepreneurindia.co</u> , <u>www.niir.org</u> Take a look at NIIR PROJECT CONSULTANCY SERVICES on **#StreetView**

https://goo.gl/VstWkd







Who are we?



- One of the leading reliable names in industrial world for providing the most comprehensive technical consulting services
- We adopt a systematic approach to provide the strong fundamental support needed for the effective delivery of services to our Clients' in India & abroad



We at NPCS want to grow with you by providing solutions scale to suit your new operations and help you reduce risk and give a high return on application investments. We have successfully achieved top-notch quality standards with a high level of customer appreciation resulting in long lasting relation and large amount of referral work through technological breakthrough and innovative concepts. A large number of our Indian, Overseas and NRI Clients have appreciated our expertise for excellence which speaks volumes about our commitment and dedication to every client's success.





We bring deep, functional expertise, but are known for our holistic perspective: we capture value across boundaries and between the silos of any organization. We have proven a multiplier effect from optimizing the sum of the parts, not just the individual pieces. We actively encourage a culture of innovation, which facilitates the development of new technologies and ensures a high quality product.





What do we Offer?

- Project Identification
- Detailed Project Reports/Pre-feasibility Reports
- Market Research Reports
- Business Plan
- Technology Books and Directory
- Industry Trend
- Databases on CD-ROM
- Laboratory Testing Services
- Turnkey Project Consultancy/Solutions
- Entrepreneur India (An Industrial Monthly Journal)





How are we Different ?



- We have two decades long experience in project consultancy and market research field
- We empower our customers with the prerequisite know-how to take sound business decisions
- We help catalyze business growth by providing distinctive and profound market analysis
- We serve a wide array of customers, from individual entrepreneurs to Corporations and Foreign Investors
- We use authentic & reliable sources to ensure business precision





Our Approach

Requirement collection

Thorough analysis of the project

Economic feasibility study of the Project

Market potential survey/research

Report Compilation

Who do we Serve?

- Public-sector Companies
- Corporates
- Government Undertakings
- Individual Entrepreneurs
- \circ NRI's
- Foreign Investors
- Non-profit Organizations, NBFC's
- Educational Institutions
- Embassies & Consulates
- Consultancies
- Industry / trade associations






Sectors We Cover



- Ayurvedic And Herbal Medicines, Herbal Cosmetics
- Alcoholic And Non Alcoholic Beverages, Drinks
- O Adhesives, Industrial Adhesive, Sealants, Glues, Gum & Resin
- Activated Carbon & Activated Charcoal
- Aluminium And Aluminium Extrusion Profiles & Sections,
- Bio-fertilizers And Biotechnology
- O Breakfast Snacks And Cereal Food
- O Bicycle Tyres & Tubes, Bicycle Parts, Bicycle Assembling







- Bamboo And Cane Based Projects
- Building Materials And Construction Projects
- Biodegradable & Bioplastic Based Projects
- Chemicals (Organic And Inorganic)
- Confectionery, Bakery/Baking And Other Food
- Cereal Processing
- Coconut And Coconut Based Products
- Cold Storage For Fruits & Vegetables
- Coal & Coal Byproduct







- Copper & Copper Based Projects
- Dairy/Milk Processing
- O Disinfectants, Pesticides, Insecticides, Mosquito Repellents,
- Electrical, Electronic And Computer based Projects
- Essential Oils, Oils & Fats And Allied
- Engineering Goods
- Fibre Glass & Float Glass
- Fast Moving Consumer Goods
- Food, Bakery, Agro Processing



COL ST



- Fruits & Vegetables Processing
- Ferro Alloys Based Projects
- Fertilizers & Biofertilizers
- Ginger & Ginger Based Projects
- Herbs And Medicinal Cultivation And Jatropha (Biofuel)
- Hotel & Hospitability Projects
- Hospital Based Projects
- Herbal Based Projects
- Inks, Stationery And Export Industries



101.2



- Infrastructure Projects
- Jute & Jute Based Products
- Leather And Leather Based Projects
- Leisure & Entertainment Based Projects
- Livestock Farming Of Birds & Animals
- Minerals And Minerals
- *Maize Processing(Wet Milling) & Maize Based Projects*
- Medical Plastics, Disposables Plastic Syringe, Blood Bags
- Organic Farming, Neem Products Etc.







- Paints, Pigments, Varnish & Lacquer
- Paper And Paper Board, Paper Recycling Projects
- Printing Inks
- Packaging Based Projects
- Perfumes, Cosmetics And Flavours
- Power Generation Based Projects & Renewable Energy Based Projects
- Pharmaceuticals And Drugs
- Plantations, Farming And Cultivations
- Plastic Film, Plastic Waste And Plastic Compounds
- Plastic, PVC, PET, HDPE, LDPE Etc.



ì



- Potato And Potato Based Projects
- Printing And Packaging
- *Real Estate, Leisure And Hospitality*
- Rubber And Rubber Products
- Soaps And Detergents
- Stationary Products
- Spices And Snacks Food
- Steel & Steel Products
- Textile Auxiliary And Chemicals







- Township & Residential Complex
- Textiles And Readymade Garments
- Waste Management & Recycling
- Wood & Wood Products
- Water Industry(Packaged Drinking Water & Mineral Water)
- 0 Wire & Cable





Contact us

Niir Project Consultancy Services 106-E, Kamla Nagar, Opp. Spark Mall, New Delhi-110007, India. Email: <u>npcs.ei@gmail.com</u>, <u>info@entrepreneurindia.co</u> Tel: +91-11-23843955, 23845654, 23845886, 8800733955 Mobile: +91-9811043595 Website : www.entrepreneurindia.co, www.niir.org Take a look at NIIR PROJECT CONSULTANCY SERVICES on **#StreetView**

https://goo.gl/VstWkd











<u>https://www.linkedin.com/company/niir-project-</u> <u>consultancy-services</u>



<u>https://www.facebook.com/NIIR.ORG</u>



<u>https://www.youtube.com/user/NIIRproject</u>

<u>https://plus.google.com/+EntrepreneurIndiaNewDelhi</u>



g-

><u>https://twitter.com/npcs_in</u>



https://www.pinterest.com/npcsindia/



For more information, visit us at: <u>www.niir.org</u> <u>www.entrepreneurindia.co</u>