High Performance Pigments (HPP)

Organic - Benzimidazolones, Quinacridones, Perylenes, DPP

Inorganic/Metallic - *Bismuth Canadate, Cadmium*

Application (Coatings, Plastics, Inks, and Cosmetic Products)

High Terformance Tigments Market worth 5.71 Billion USD by 2021





Introduction

High Performance Pigments Market include coatings, plastics, cosmetics, and inks. High performance pigments are categorized into organic and inorganic based on their origin. Organic pigments are derived from natural sources and contain carbon chains and carbon rings. These can be further classified into synthetic and natural segments. Synthetic ones are derived from petroleum products while the natural ones are derived from plant and animal sources.



High performance pigments (HPPs) are inorganic and organic pigments that exhibit high insolubility, color strength, heat stability, weather and light fastness properties, bleeding and solvent fastness, and low migration. These are primarily used in outdoor applications such as signage, advertising, and decals, and also for indoor applications such as floor and wall coverings. They are also used in printing inks used for specialty packaging such as retort packaging, metal decorating inks, security inks, electrophotographic toners, color filters used in liquid crystal displays.



Inorganic pigments, which are usually precipitated metallic salts, are not carbon based. The inorganic pigments dominated the global industry in the recent past and are presumed to continue their dominance over the forecast period. However, organic pigments have been penetrating the market at a rapid pace and presumed to experience a much higher growth rate compared to inorganic products.

High performance pigments (HPP) and special effect pigments, such as metallic and pearlescent, are used as automotive coatings and are currently a nascent market in India.



The Indian dyestuff and pigments industry is highly fragmented with large number of small players in the unorganized sector. There are around 50 players in large scale and organized sector, located mainly in Gujarat and Maharashtra.

India has grown significantly as a producer and exporter of organic pigments, particularly phthalocyanine blue, green and some high performance pigments. India is amongst the largest sources of coloured organic pigments, competing with China for a dominant share of the export market.

The global High Performance Pigments Market is expected to reach USD 6.32 billion by 2022.



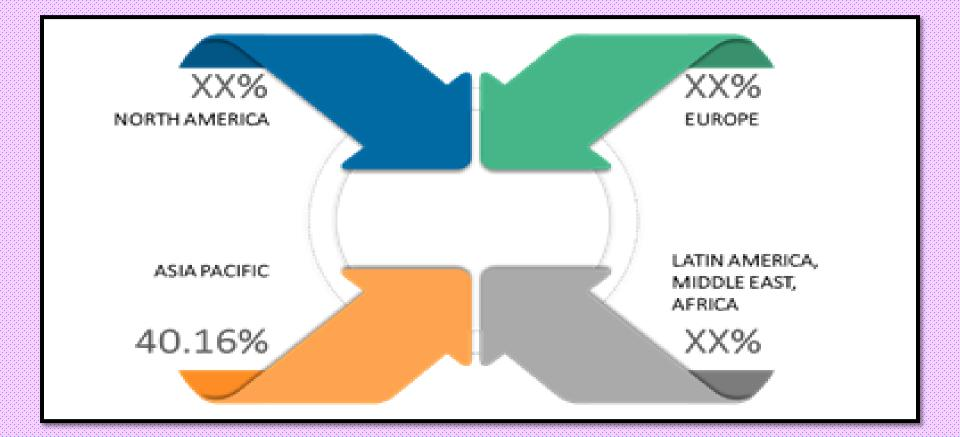
Growing of automotive coatings demand on account of increasing automobile production particularly in Asia Pacific is expected to remain a key driving factor for the global High Performance Pigments Market.

Inorganic high performance pigments emerged as the leading product segment with demand share exceeding 60% of the global market in 2014. However, organic high performance pigments are presumed to witness a faster growth rate on account of changing customer buying patterns and favorable regulatory scenario. Global High Performance Pigments Market demand was 154.8 kilo tons in 2014 and is expected to reach 233.0 kilo tons by 2022, at a CAGR of 5.2% from 2015 to 2022.



Global High Performance Pigments Market Share, by

Region, 2016



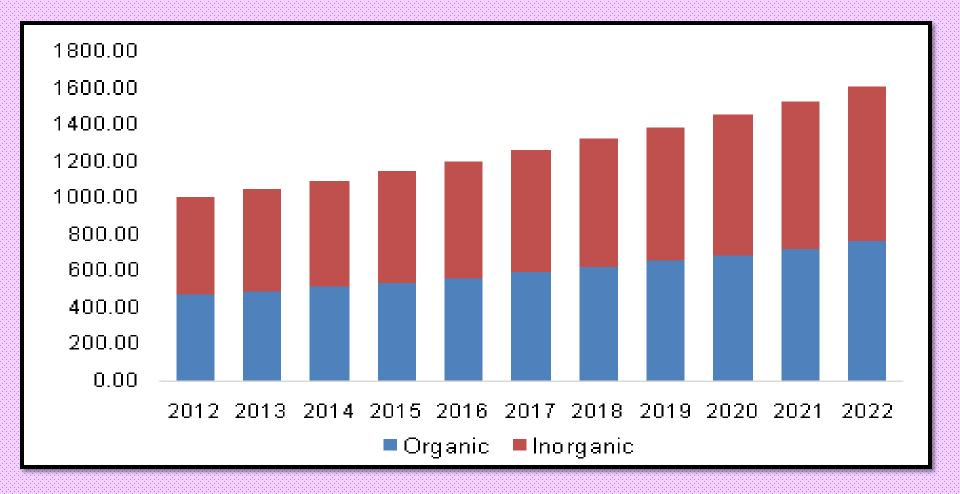


Coatings were the leading application segment and accounted for 59.9% of total market volume in 2014. Growth of global automotive coatings industry is expected to drive this segment over the forecast period. It is also expected to witness the highest growth of 5.4% over the forecast period. Developments in the ink jet printing technology are expected to lead high performance pigment demand in the ink industry.



U.S. HIGH PERFORMANCE PIGMENTS MARKET REVENUE BY

PRODUCT, 2012 - 2022 (USD MILLION)

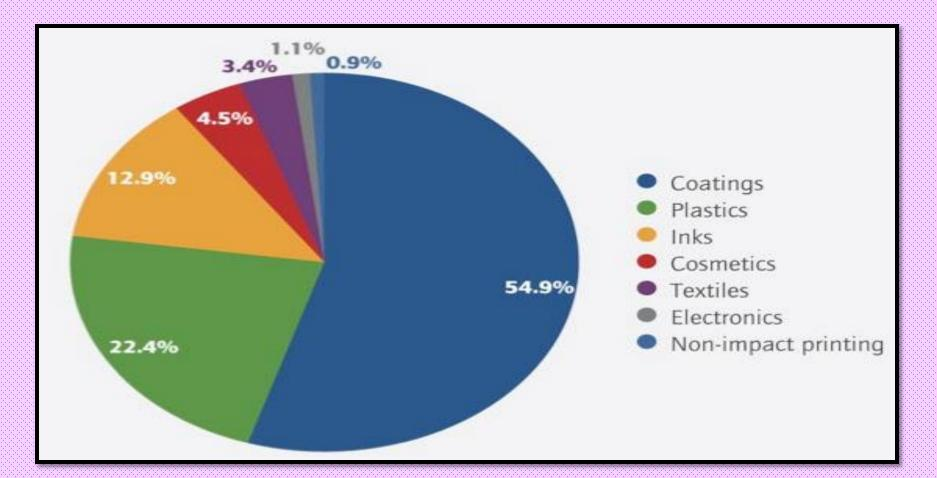




The global HPPs market will grow at a significant pace during the forecast period. This is mainly due to the high demand for HPPs from the automobile segment. The high performance pigments market is posed for steady growth worldwide. The market for high performance pigments (HPP) will accelerate steadily at a compound annual growth rate (CAGR) of 3 percent, reaching 206,921 tons in 2021 – at this time world market value will be \$5.49 billion.



High Performance Pigments Market by Segment





Major Queries/Questions Answered in the Report?

- 1. What is High Performance Pigments Industry?
- 2. How has the High Performance Pigments Industry performed so far and how will it perform in the coming years ?
- 3. What is the Project Feasibility of High Performance Pigments Industry?
- 4. What are the requirements of Working Capital for setting up High Performance Pigments Industry?



- 5. What is the structure of the High Performance Pigments Industry and who are the key/major players?
- 6. What is the total project cost for setting up High Performance Pigments Industry?
- 7. What are the operating costs for setting up High Performance Pigments Industry ?
- 8. What are the machinery and equipment requirements for setting up High Performance Pigments Industry ?



9. Who are the Suppliers and Manufacturers of Plant & Machinery for setting up High Performance Pigments Industry?

- 10. What are the requirements of raw material for setting up High Performance Pigments Industry?
- 11. Who are the Suppliers and Manufacturers of Raw materials for setting up High Performance Pigments Industry?
- 12. What is the Plant Layout for setting up High Performance Pigments Industry?



13. What is the total size of land required for setting up High Performance Pigments Industry?

14. What will be the income and expenditures for High Performance Pigments Industry?

15. What are the Projected Balance Sheets of High Performance Pigments Industry ?

16. What are the requirement of utilities and overheads for setting up High Performance Pigments Industry?

17. What is the Built up Area Requirement and cost for setting up High Performance Pigments Industry?



18. What are the Personnel (Manpower) Requirements for setting up High Performance Pigments Industry?

- **19.** What is the Market Study and Assessment for setting up High Performance Pigments Industry?
- 20. What is the time required to break-even of High Performance Pigments Industry?
- 21.What is the Break-Even Analysis of High Performance Pigments Industry?
- 22.What are the Project financials of High Performance Pigments Industry?



23. What are the Profitability Ratios of High Performance Pigments Industry?

24. What is the Sensitivity Analysis-Price/Volume of High Performance Pigments Industry?

- 25. What are the Projected Pay-Back Period and IRR of High Performance Pigments Industry?
- 26. What is the Process Flow Sheet Diagram of High Performance Pigments Industry?

27. What are the Market Opportunities for setting up High Performance Pigments Industry?



Table of Contentsof theProject Report



Project Financials

•	Project at a Glance	Annexure
•	Assumptions for Profitability workings	1
•	Plant Economics	2
•	Production Schedule	3
•	Land & Building. Factory Land & Building Site Development Expenses	4



•	Plant & Machinery
•	Other Fixed Assets
•	Working Capital Requirement Per Month



•	Overheads Required Per Month and Per Annum
	Utilities & Overheads (Power, Water and Fuel Expenses etc.)
	Royalty and Other Charges
	Selling and Distribution Expenses

- Salary and Wages9
- Turnover Per Annum10
- Share Capital.....11

Equity Capital Preference Share Capital

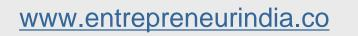


- Annexure 1 :: Cost of Project and Means of Finance
- Annexure 2 :: Profitability and Net Cash Accruals
- Revenue/Income/Realisation
- Expenses/Cost of Products/Services/Items
- Gross Profit
- Financial Charges
- Total Cost of Sales
- Net Profit After Taxes
- Net Cash Accruals



• Annexure 3 :: Assessment of Working Capital requirements

- Current Assets
- Gross Working Capital
- Current Liabilities
- Net Working Capital
- Working Note for Calculation of Work-in-process
- Annexure 4 :: Sources and Disposition of Funds





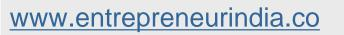
• Annexure 5 :: Projected Balance Sheets

- ROI (Average of Fixed Assets)
- RONW (Average of Share Capital)
- ROI (Average of Total Assets)
- Annexure 6 :: Profitability Ratios
- **D.S.C.R**
- Earnings Per Share (EPS)
- Debt Equity Ratio



• Annexure 7 :: Break-Even Analysis

- Variable Cost & Expenses
- Semi-Variable/Semi-Fixed Expenses
- Profit Volume Ratio (PVR)
- Fixed Expenses / Cost
- **B.E.P**





• Annexure 8 to 11 :: Sensitivity Analysis-Price/Volume

- Resultant N.P.B.T
- Resultant D.S.C.R
- Resultant PV Ratio
- Resultant DER
- Resultant ROI
- Resultant BEP



- Annexure 12 :: Shareholding Pattern and Stake Status
- Equity Capital
- Preference Share Capital
- Annexure 13 :: Quantitative Details-Output/Sales/Stocks
- Determined Capacity P.A of Products/Services
- Achievable Efficiency/Yield % of Products/Services/Items
- Net Usable Load/Capacity of Products/Services/Items
- Expected Sales/ Revenue/ Income of Products/ Services/ Items



Product wise Domestic Sales Annexure 14 •• **Realisation**

Annexure 15 ••

•••

- Annexure 16 ::
- Annexure 17 ::
- Annexure 18 •••
- Annexure 19
- Annexure 20 ::

- **Total Raw Material Cost**
- **Raw Material Cost per unit**
- **Total Lab & ETP Chemical Cost**
- **Consumables, Store etc.**
 - **Packing Material Cost**
- **Packing Material Cost Per Unit**



Annexure 21 :: Emp

::

::

•••

•••

- Annexure 22 ::
- Annexure 23
- Annexure 24
- Annexure 25
- Annexure 26
- Annexure 27
- Annexure 28

- **::** Employees Expenses
- :: Fuel Expenses
 - **Power/Electricity Expenses**
- **::** Royalty & Other Charges
 - **Repairs & Maintenance Expenses**
 - **Other Manufacturing Expenses**
 - Administration Expenses
- :: Selling Expenses



- Annexure 29 :: Depreciation Charges as per Books (Total)
- Annexure 30 :: Depreciation Charges as per Books (P & M)
- Annexure 31 :: Depreciation Charges as per IT Act WDV (Total)
- Annexure 32 :: Depreciation Charges as per IT Act WDV (P & M)
- Annexure 33 :: Interest and Repayment Term Loans
- Annexure 34 :: Tax on Profits
- Annexure 35 :: Projected Pay-Back Period and IRR



Reasons for Buying our Report:

- This report helps you to identify a profitable project for investing or diversifying into by throwing light to crucial areas like industry size, market potential of the product and reasons for investing in the product
- This report provides vital information on the product like it's characteristics and segmentation
- This report helps you market and place the product correctly by

identifying the target customer group of the product



• This report helps you understand the viability of the project by disclosing details like machinery required, project costs and snapshot of other project financials

- The report provides a glimpse of government regulations applicable on the industry
- The report provides forecasts of key parameters which helps to anticipate the industry performance and make sound business decisions





• Our research reports broadly cover Indian markets, present analysis,

outlook and forecast for a period of five years.

- The market forecasts are developed on the basis of secondary research and are cross-validated through interactions with the industry players
- We use reliable sources of information and databases. And information from such sources is processed by us and included in the report



Scope of the Report

The report titled "Market Survey cum Detailed Techno Economic Feasibility Report on High Performance Pigments (HPP)" provides an insight into High Performance Pigments (HPP) market in India with focus on uses and applications, Manufacturing Process, Process Flow Sheets, Plant Layout and Project Financials of High Performance Pigments (HPP) project. The report assesses the market sizing and growth of the Indian High Performance Pigments (HPP). Industry. While expanding a current business or while venturing into new business, entrepreneurs are often faced with the dilemma of zeroing in on a suitable product/line. And before diversifying/venturing into any product, they wish to study the following aspects of the identified product:



- Good Present/Future Demand
- Export-Import Market Potential
- Raw Material & Manpower Availability
- Project Costs and Payback Period

We at NPCS, through our reliable expertise in the project consultancy and market research field, have demystified the situation by putting forward the emerging business opportunity in the High Performance Pigments (HPP) sector in India along with its business prospects. Through this report we have identified High Performance Pigments (HPP) project as a lucrative investment avenue.



Tags

High Performance Pigments Industry, Pigment Production, Performance Pigments, Organic & High Performance Pigments, HPP, Organic Benzimidazolones, Quinacridones, Perylenes, DPP and Inorganic/Metallic -Bismuth Canadate, Cadmium), Application (Coatings, Plastics, Inks, and Cosmetic Products), Market Players Such as BASF SE (Germany), Clariant AG (U.S.), Huntsman Corporation (Japan), Lanxess AG (Germany), Solvay SA (Belgium), Atul Ltd. (India), Sudarshan Chemical Industries Ltd (India), Heubach GMBH (Germany), Sun Chemical Corporation (U.S.), Synthesia A.S. (Czech Republic), Ferro Corporation (U.S.), and Gharda Chemicals Ltd. (India)., Cosmetic products and coatings for decorative and automotive coatings is driving the market for HPPs in these regions., High Performance Pigments (HPPs), High Performance Organic Pigments, (Industrial Coatings, Decorative Coatings, Industrial Organic Pigments, Industrial Inorganic Pigments



Niir Project Consultancy Services (NPCS) can provide Detailed Project Report on High Performance Pigments (HPP) Organic - Benzimidazolones, Quinacridones, Perylenes, DPP Inorganic/Metallic - Bismuth Canadate, Cadmium Application (Coatings, Plastics, Inks, and Cosmetic Products)

High Performance Pigments Market worth 5.71 Billion USD by 2021

See more

https://goo.gl/iGuKuW https://goo.gl/RRv2Jn https://goo.gl/kTY6qw



Visit us at

www.entrepreneurindia.co



Take a look at Niir Project Consultancy Services on #Street View https://goo.gl/VstWkd

Locate us on

Google Maps

https://goo.gl/maps/BKkUtq9gevT2

npcs

OUR CLIENTS

Our inexhaustible Client list includes public-sector companies, Corporate Houses, Government undertaking, individual entrepreneurs, NRI, Foreign investors, non-profit organizations and educational institutions from all parts of the World. The list is just a glimpse of our esteemed & satisfied Clients.

Click here to take a look https://goo.gl/G3ICjV



Free Instant Online Project

Identification and Selection Service

Our Team has simplified the process for you by providing a "Free Instant Online Project Identification & Selection" search facility to identify projects based on multiple search parameters related to project costs namely: Plant & Machinery Cost, Total Capital Investment, Cost of the project, Rate of Return% (ROR) and Break Even Point % (BEP). You can sort the projects on the basis of mentioned pointers and identify a suitable project matching your investment requisites......<u>Read more</u>



Download Complete List of Project

Reports:

Detailed Project Reports

NPCS is manned by engineers, planners, specialists, financial experts, economic analysts and design specialists with extensive experience in the related industries.

Our Market Survey cum Detailed Techno Economic Feasibility Report provides an insight of market in India. The report assesses the market sizing and growth of the Industry. While expanding a current business or while venturing into new business, entrepreneurs are often faced with the dilemma of zeroing in on a suitable product/line.



And before diversifying/venturing into any product, they wish to study the following aspects of the identified product:

- Good Present/Future Demand
- Export-Import Market Potential
- Raw Material & Manpower Availability
- Project Costs and Payback Period

The detailed project report covers all aspect of business, from analyzing the market, confirming availability of various necessities such as Manufacturing Plant, Detailed Project Report, Profile, Business Plan, Industry Trends, Market Research, Survey, Manufacturing Process, Machinery, Raw Materials, Feasibility Study, Investment Opportunities, Cost and Revenue, Plant Economics, Production Schedule,



Working Capital Requirement, uses and applications, Plant Layout, Project Financials, Process Flow Sheet, Cost of Project, Projected Balance Sheets, Profitability Ratios, Break Even Analysis. The DPR (Detailed Project Report) is formulated by highly accomplished and experienced consultants and the market research and analysis are supported by a panel of experts and digitalized data bank.

We at NPCS, through our reliable expertise in the project consultancy and market research field, have demystified the situation by putting forward the emerging business opportunity in India along with its business prospects......<u>Read more</u>



Contact us

NIIR PROJECT CONSULTANCY SERVICES

106-E, Kamla Nagar, Opp. Spark Mall,

New Delhi-110007, India.

Email: <u>npcs.ei@gmail.com</u> , <u>info@entrepreneurindia.co</u>

Tel: +91-11-23843955, 23845654, 23845886, 8800733955

Mobile: +91-9811043595

Fax: +91-11-23845886

Website : <u>www.entrepreneurindia.co</u> , <u>www.niir.org</u>

Take a look at NIIR PROJECT CONSULTANCY SERVICES on #StreetView

https://goo.gl/VstWkd





An ISO 9001:2015 Company



Who are we?

- One of the leading reliable names in industrial world for providing the most comprehensive technical consulting services
- We adopt a systematic approach to provide the strong fundamental support needed for the effective delivery of services to our Clients' in India & abroad





We at NPCS want to grow with you by providing solutions scale to suit your new operations and help you reduce risk and give a high return on application investments. We have successfully achieved top-notch quality standards with a high level of customer appreciation resulting in long lasting relation and large amount of referral work through technological breakthrough and innovative concepts. A large number of our Indian, Overseas and NRI Clients have appreciated our expertise for excellence which speaks volumes about our commitment and dedication to every client's success.



We bring deep, functional expertise, but are known for our holistic perspective: we capture value across boundaries and between the silos of any organization. We have proven a multiplier effect from optimizing the sum of the parts, not just the individual pieces. We actively encourage a culture of innovation, which facilitates the development of new technologies and ensures a high quality product.



What do we offer?

- Project Identification
- Detailed Project Reports/Pre-feasibility Reports
- Market Research Reports
- Business Plan
- Technology Books and Directory
- Industry Trend
- Databases on CD-ROM
- Laboratory Testing Services
- Turnkey Project Consultancy/Solutions
- Entrepreneur India (An Industrial Monthly Journal)



How are we different ?

- We have two decades long experience in project consultancy and market research field
- We empower our customers with the prerequisite know-how to take sound business decisions
- We help catalyze business growth by providing distinctive and profound market analysis
- We serve a wide array of customers, from individual entrepreneurs to Corporations and Foreign Investors
- We use authentic & reliable sources to ensure business precision



Our Approach



Thorough analysis of the project

Economic feasibility study of the Project

Market potential survey/research

Report Compilation



Contact us

NIIR PROJECT CONSULTANCY SERVICES

106-E, Kamla Nagar, Opp. Spark Mall,

New Delhi-110007, India.

Email: <u>npcs.ei@gmail.com</u> , <u>info@entrepreneurindia.co</u>

Tel: +91-11-23843955, 23845654, 23845886, 8800733955

Mobile: +91-9811043595

Fax: +91-11-23845886

Website : <u>www.entrepreneurindia.co</u> , <u>www.niir.org</u>

Take a look at NIIR PROJECT CONSULTANCY SERVICES on #StreetView

https://goo.gl/VstWkd







<u>https://www.linkedin.com/company/niir-project-</u> <u>consultancy-services</u>



<u>https://www.facebook.com/NIIR.ORG</u>



X+

<u>https://www.youtube.com/user/NIIRproject</u>

<u>https://plus.google.com/+EntrepreneurIndiaNewDelhi</u>



><u>https://twitter.com/npcs_in</u>









For more information, visit us at: <u>www.niir.org</u> <u>www.entrepreneurindia.co</u>

