# **Production of Fruit Pulp.** Mango Pulp, Guava Pulp, **Pomegranate Pulp, Papaya Pulp Manufacturing** Project. Fruit Processing Plant.





## **Introduction**

Pulp can either mean the soft, moist part of a fruit or is a technical term from the fruit industry. Pulp is a mass of pressed fresh fruit or vegetable matter and not meant for immediate consumption. Pulp is mushy but can contain fruit parts or sometimes even whole fruits.

Pulp is used for the production of jams, marmalades, jellys, sweets, drinks and fillings of baked goods. For preservation pulp can be treated with formic acid, sorbic acid or sulphuric acid. For short-time preservation pulp is sometimes frozen.





Fruit Pulp is processed fruit products which are useful in the preparation of various food, beverages, cosmetics and other products. The production of Fruit Pulp requires extraction of juice with the crushing of membranes of the fruit which contains juice and then processing it to make it a thick paste. Fruit Pulps helps in maintaining the underlying basis for organic agriculture and interaction of the ecological effects of the inputs into our food supply. Fruit Pulps retains most of the nutrients of fruit and thus preferred in various food and beverage products. Fruit pulp consists of more fiber due to the presence of crushed membrane of the fruit and hence is more beneficial as compared to juice concentrate. However, fruit pulp carries an intense flavor of the fruit which limits its use in the beverage industry.



Growing demand for fruit pulp in baby food and organic food products to boost revenue growth of the global fruit pulp market Main factors driving increasing adoption of fruit pulp across the globe. The shelf life of fruit pulp is longer than fresh fruit. Frozen or chilled fruit pulp retains all the vitamins, minerals, and proteins obtained after processing the pulp. A longer storage life without much alteration to the natural content and flavor is a main factor boosting global market demand for fruit pulp.





A longer shelf life also means reduced transportation and storage costs, and this factor encourages manufacturers to increase production of fruit pulp. Also, fruit pulp possesses the same properties (taste, texture, flavor, color) as fresh fruit – in fact, fruit pulp imparts an enhanced color and taste to the finished product. This is another main factor driving the demand for fruit pulp in the global market. Pulp/puree is used as a sweetener in various food products such as snacks, juices, yogurt, and baby food, and also in ready-to-drink smoothies. Food producers are moving towards producing fruit pulp based food products owing to the enhanced properties of fruit pulp. This factor is also fueling revenue growth of the global fruit pulp market.



### **Global Fruit Pulp Market Value, By Fruit Family**

## **Type, 2017 (US\$ Mn)**





A growing demand for super fruits has been observed in some parts of Europe. Several processors of fruits are developing new fruit pulp products made from super fruits. Also, in some countries of the Asia Pacific, fruit extracts in the form of pulp and puree are being witnessed in great demand across multiple applications. The global demand for fruit pulp from manufacturers of fruit based beverages has increased over the years, owing to the growing use of fruit pulp in beverages to enhance the taste and flavor. All these factors are acting in favor of the global fruit pulp market and boosting both global market demand and subsequently revenue generation.





Consumers prefer a smooth texture globally, and hence the application of fruit pulp is confined to developing countries. A wide range of fruit juice made from fruit pulp is present in emerging markets such as China, India, Indonesia, the Philippines, etc. Also, a significant range is available in Developed regions which are not widely accepted in developed countries due to strong taste and thick texture of fruit pulp. The fruit pulp is widely used in North America and Western Europe in bakery industry due to its features. In other regions, Fruit Pulp consumption is limited.





Fruit Pulp market will face a surge in demand as many food producing companies started focusing on Organic foods. Fruit pulp has a longer shelf life than the fruit itself due to which Fruit Pulp market is expected to grow during the forecast period.

Fruit Pulp market has an opportunity to replace raw fruit consumption due to changing food preferences. Fruit Pulp market can be segmented on the basis of type which includes mango, strawberry, apple, guava, citrus fruit, berries, grape and others (pear, kiwi fruit, passion fruit, etc.).





The Fruit Pulp market can be segmented on the basis of form which includes liquid and powder. The Fruit Pulp market can be segmented on the basis of form which includes brine, syrup and water. Fruit Pulp market can also be segmented on the basis of the application which includes Food (bakery and confectionary, dairy and condiments, desserts and others (concentrate, etc.)), Beverage (Juice and Others (Cocktails, mocktails, etc.))





## Mango

Mango pulp is used as a major food ingredient in the making of mango juice, nectars, juice blends, dairy, bakery, baby food manufacturing, ice-creams etc. However, in recent years the popularity of mango has spread to the western markets with consumers showing interest in the taste. The US juice industry and fresh market has shown consistent interest in both fresh mango and its processed products. The US juice industry has been making more and more use of mango pulp in its orange juice blends.





Mango Pulp is prepared from selected varieties of Fresh Mango Fruit. Fully matured Mangoes are harvested, quickly transported to the fruit processing plant, inspected and washed. Selected high quality fruits go to the controlled ripening chambers; Fully Ripened Mango fruits are then washed, blanched, pulped, deseeded, centrifuged, homogenized, concentrated when required, thermally processed and aseptically filled maintaining sterility. The preparation process includes cutting, de-stoning, refining and packing.





In case of aseptic product the pulp is sterilized and packed in aseptic bags. The refined pulp is also packed in cans, hermetically sealed and retorted. Frozen pulp is pasteurized and deep-frozen in plate freezers. The process ensures that the natural flavour and aroma of the fruit is retained in the final product.

Mango Pulp/Concentrate is perfectly suited for conversion to juices, nectars, drinks, jams, fruit cheese and various other kinds of beverages. It can also be used in puddings, bakery fillings, fruit meals for children and flavours for food industry, and also to make the most delicious ice creams, yoghurt and confectionery.



India is also a major exporter of Mango Pulp in the world. The country has exported 1, 35,621.22 MT of Mango Pulp to the world for the worth of Rs. 864.97 crores / 129.29 USD Millions during the year 2016-17.

Fruit pulp industry is having great demand in India as well as having export market. India is the home of mango fruit. A large number of varieties are found in almost all parts of the country.



npcs

### Guava

Guava Puree is produced from fresh highest quality guava fruits, maintaining commercial sterility. The Guava pulp obtained is pure and creamy white in texture, assuring highest quality standards. The selected white guava fruit is then processed hygienically through cold extractor grinding, followed by an enzymatic deactivation, evaporation and sterilization.

Guava Pulp is made from select variety of white and pink Guavas, ripened under controlled atmospheric conditions. The preparation process includes washing, cutting, de-stoning, refining and packing.



In case of aseptic packing the pulp is sterilized and packed in aseptic bags. The refined pulp is also packed in cans, hermetically sealed and retorted. Frozen pulp is pasteurized and deep-frozen in plate freezers. The process ensures that the natural flavour and aroma of the fruit is retained in the final product.

There is a growing demand of Guava pulp in local and international markets. Guava pulps are important value added products having demand in both local and export markets. The local market of fruit juices, nectars and drinks has been growing at a very high rate during the past five years. Consequently, the demand for fruit pulps has also increased during this period.



## Papaya

Papaya (Carica papaya) is a tropical fruit having commercial importance because of its high nutritive and medicinal value. Papaya cultivation had its origin in South Mexico and Costa Rica. Total annual world production is estimated at 6 million tonnes of fruits. India leads the world in papaya production with an annual output of about 3 million tonnes. Other leading producers are Brazil, Mexico, Nigeria, Indonesia, China, Peru, Thailand and Philippines.





The market demand for tropical fruits has been growing steadily over the past two decades. Global production of tropical fruits (excluding bananas) reached 73.02 million (M) metric tonnes (t) in 2010. Gaining in popularity worldwide, papaya is now ranked third with 11.22 Mt, or 15.36 percent of the total tropical fruit production, behind mango with 38.6 Mt (52.86%) and pineapple with 19.41 Mt (26.58%). Global papaya production has grown significantly over the last few years, mainly as a result of increased production in India. Papaya has become an important agricultural export for developing countries, where export revenues of the fruit provide a livelihood for thousands of people, especially in Asia and Latin America. Papaya exports contribute to the growing supply of healthy food products on international markets.



### Pomegranate

Global demand is good for Indian pomegranates, especially in the German and Dutch markets, where they are known for good quality. An Indian trader attributes this to having the edge over other producing countries when it comes to keeping up on investments in production technology, along with more experience.

Pomegranates include hundreds of ruby-red edible seeds. The seeds, called arils, are surrounded by a sack filled with a tartly sweet juice. Mashing a pomegranate into pulp removes the juice for drinking or for use as a cooking ingredient. A single pomegranate can provide as much as a half cup of juice when mashed effectively.



### **Benefits of Pomegranate Pulp:**

- Protect Blood Vessels
- Protect Lowering of Blood Pressure
- Prevent Thickening of Arterial Walls
- Inhibit the growth of Diseases Causing Bacteria

Maharashtra is the leading producer of pomegranate followed by Karnataka, Andhra Pradesh, Gujarat and Tamil Nadu. Ganesh, Bhagwa, Ruby, Arakta and Mridula are the different varieties of pomegranates produced in Maharashtra. In India, pomegranate is commercially cultivated in Solapur, Sangli, Nasik, Ahmednagar, Pune, Dhule, Aurangabad, Satara, Osmanabad and Latur districts of Maharashtra; Bijapur, Belgaum and Bagalkot districts of Karnataka and to a smaller extent in Gujarat, Andhra Pradesh and Tamil Nadu.



The total production of pomegranate is concentrated mainly in the Western Maharashtra, Karnataka, Gujarat, Andhra Pradesh, Tamil Nadu and Rajasthan in India. Maharashtra is the leading State with 82 thousands hactor area under pomegranate cultivation, followed by Karnataka and Gujarat with 13.6 thousand ha and 5.8 thousand ha respectively, Andhra Pradesh and Tamil Nadu stood at fourth and fifth position with. 2.8 And 0.5 thousand ha of pomegranate cultivation in India.





The Indian pomegranate production is growing by 20 to 25%every year. Demand is on the rise, both at domestic level and in the export market. India is the only country able to deliver pomegranates all year round thanks to its climate. The bestknown variety in India is the Bhagwa, a huge sweet variety of really good quality. India is a big player and exports to destinations in Europe, the Middle East and Asia. The country is also expecting to enter the U.S. market. India competes with various players in the world, but it manages to stand out with unique varieties. The trend in India is convenience; pomegranates are widely appreciated and the seeds are really popular amongst consumers.



## **Machinery Photographs**





#### FRUIT WASHING MACHINE


#### FRUIT MILL/CRUSHER





**TRANSFER PUMP TO HOMOGINISER** 

npcs



#### AIR COMPRESSOR



#### SUGAR SYRUP TRANSFER PUMP





**PULP PACKING MACHINE** 



## Few Indian Major Players are as under

- Canfruit Export India Ltd.
- Capricorn Food Products India Ltd.
- Enkay Texofood Industries Ltd.
- Fortune Foods Ltd.
- Navaras Food Products Ltd
- Tricom Fruit Products Ltd.



npcs

A CONTRACTOR OF							
PROJECT AT A GLANCE						(` in la	acs)
COST O	F PROJE	СТ	MEANS	OF FINAN	ICE		
			_			Propose	
Particulars	Existing	Proposed	Total	Particulars	Existing	d	Total
Land & Site Development							
Exp.	0.00	27.00		Capital	0.00	94.71	94.71
Buildings	0.00	158.50	158.50	Share Premium	0.00	0.00	0.00
				Other Type Share			
Plant & Machineries	0.00	65.53	65.53	Capital	0.00	0.00	0.00
Motor Vehicles	0.00	8.00	8.00	Reserves & Surplus	0.00	0.00	0.00
Office Automation							
Equipments	0.00	50.00	50.00	Cash Subsidy	0.00	0.00	0.00
Technical Knowhow Fees							
& Exp.	0.00	2.50	2.50	Internal Cash Accruals	0.00	0.00	0.00
Franchise & Other				Long/Medium Term			
Deposits	0.00	0.00	0.00	Borrowings	0.00	284.12	284.12
Preliminary& Pre-operative							
Ехр	0.00	2.50	2.50	Debentures / Bonds	0.00	0.00	0.00
Provision for				Unsecured			
Contingencies	0.00	6.50	6.50	Loans/Deposits	0.00	0.00	0.00
Margin Money - Working Capital	0.00	58.29	58.29				
TOTAL	0.00			TOTAL	0.00	378.83	378.83
	0.00				5.00	2. 2.00	



Year	Annualised		Book Value	Debt	Divide nd	Retained Earnings		Payou t	Probab le Market Price		Yield Price/ Book Value
	EPS CEPS		Per Share		Per Share	Per Share				No.of Times	
	``	`	`	`	Ň	%	`	%	``		%
1-						100.0					
2	4.60	8.10	14.60	24.00	0.00	0	4.60	0.00	4.60	1.00	0.00
						100.0					
2-3	8.32	11.41	22.92	18.00	0.00	0	8.32	0.00	8.32	1.00	0.00
						100.0					
3-4	11.92	14.65	34.84	12.00	0.00	0	11.92	0.00	11.92	1.00	0.00
						100.0					
4-5	15.30	17.72	50.14	6.00	0.00	0	15.30	0.00	15.30	1.00	0.00
						100.0					
5-6	18.42	20.56	68.56	0.00	0.00	0	18.42	0.00	18.42	1.00	0.00
No.											



1.1.1.1														
Yea r	D	. S. C. R	-	-	Equity as- Equity	Net	n on	Profitability Ratio					Asset s Turno ver Ratio	Curre nt Ratio
		Cumula tive	Over all					GPM	PBT	PAT	Net Contri bution			
	(Number of times)			•	ber of es)	%	%	%	%	%		%		
Initi al	·			3.00	3.00									
1- 2	1.22	1.22		1.64	1.64	3.95		7.82%	2.63%	1.78%		22.74 %	3.59	1.06
2-3	1.63	1.42		0.79	0.79	2.48		8.91%	4.27%	2.76%		22.73 %	3.79	1.17
3-4	2.10	1.63	2.08	0.34	0.34	1.61		9.64%	5.43%	3.46%		22.73 %	3.79	1.33
4-5	2.63	1.84		0.12	0.12	1.11		10.12 %	6.22%	3.95%	834.6 5	22.73 %	3.67	1.50
5-6	3.26	2.08		0.00	0.00	0.80		10.43 %	6.76%	4.28%	927.3 8		3.49	1.88
ww	w.enti	reprene	eurine	dia.co									np	CS

BEP	
BEP - Maximum Utilisation Year	5
Cash BEP (% of Installed Capacity)	68.07%
Total BEP (% of Installed Capacity)	70.26%
IRR, PAYBACK and FACR	
Internal Rate of Return (In %age)	28.35%
	2 Years 4
Payback Period of the Project is (In Years)	Months
Fixed Assets Coverage Ratio (No. of times)	20.617





## **Major Queries/Questions Answered in the Report?**

- 1. What is Fruit Pulp Manufacturing industry?
- 2. How has the Fruit Pulp Manufacturing industry performed so far and how will it perform in the coming years ?
- 3. What is the Project Feasibility of Fruit Pulp Manufacturing Plant ?
- 4. What are the requirements of Working Capital for setting up Fruit Pulp Manufacturing plant ?



5. What is the structure of the Fruit Pulp Manufacturing Business and who are the key/major players ?

- 6. What is the total project cost for setting up Fruit Pulp Manufacturing Business?
- 7. What are the operating costs for setting up Fruit Pulp Manufacturing plant ?
- 8. What are the machinery and equipment requirements for setting up Fruit Pulp Manufacturing plant ?



9. Who are the Suppliers and Manufacturers of Plant & Machinery for setting up Fruit Pulp Manufacturing plant ?

- **10.** What are the requirements of raw material for setting up Fruit Pulp Manufacturing plant ?
- 11. Who are the Suppliers and Manufacturers of Raw materials for setting up Fruit Pulp Manufacturing Business?
- **12. What is the Manufacturing Process of Fruit Pulp?**



13. What is the total size of land required for setting up Fruit Pulp Manufacturing plant ?

14. What will be the income and expenditures for Fruit Pulp Manufacturing Business?

15. What are the Projected Balance Sheets of Fruit Pulp Manufacturing plant ?

16. What are the requirement of utilities and overheads for setting up Fruit Pulp Manufacturing plant?

17. What is the Built up Area Requirement and cost for setting up Fruit Pulp Manufacturing Business?



18. What are the Personnel (Manpower) Requirements for setting up Fruit Pulp Manufacturing Business?

**19.** What are Statistics of Import & Export for Fruit Pulp?

20. What is the time required to break-even of Fruit Pulp Manufacturing Business?

21.What is the Break-Even Analysis of Fruit Pulp Manufacturing plant?

22.What are the Project financials of Fruit Pulp Manufacturing Business?



23. What are the Profitability Ratios of Fruit Pulp Manufacturing Project?

24. What is the Sensitivity Analysis-Price/Volume of Fruit Pulp Manufacturing plant?

- 25. What are the Projected Pay-Back Period and IRR of Fruit Pulp Manufacturing plant?
- 26. What is the Process Flow Sheet Diagram of Fruit Pulp Manufacturing project?



**27.** What are the Market Opportunities for setting up Fruit Pulp Manufacturing plant?

28. What is the Market Study and Assessment for setting up Fruit Pulp Manufacturing Business?

**29.** What is the Plant Layout for setting up Fruit Pulp Manufacturing Business?



# Table of Contentsof theProject Report

### **1. PROJECT PROFILE**

# 1.1. HYDERABAD: DISTRICT PROFILE & GEOTECHNICAL SITE CHARACTERIZATION

- 1.1.1. General
- 1.1.2. Location & Geographical Area
- 1.1.3. Physical Characteristics
- 1.1.4. Rainfall
- 1.1.5. Climate
- 1.1.6. Demographics
- 1.1.7. Culture and Attitudes
- 1.1.8. Map
- 1.1.9. Transport
- 1.1.10. Administration
- 1.1.11. Economy
- 2. INTRODUCTION
- 3. USES OF FRUIT PULP



### 4. TYPES OF FRUITS USED TO MAKE PULP

- 4.1. MANGO
- 4.2. HEALTH BENEFITS OF MANGOS
- 4.3. VARIETY OF MANGOES
- 4.4. GUAVA
- 4.5. HEALTH BENEFITS OF GUAVA AND GUAVA LEAVES
- 4.6. POMEGRANATE
- 4.7. HEALTH BENEFITS OF POMEGRANATE
- 4.8. PAPAYA
- 4.9. HEALTH BENEFITS OF PAPAYA

### 5. B.I.S. SPECIFICATION

- 5.1. IS: 3880: 1976 CANNED MANGO PULP
- 6. NUTRITIONAL VALUE OF FRUIT
- 6.1. MANGO
- 6.2. GUAVA PULP
- 6.3. PAPAYA PULP



### 6.4. POMEGRANATE PULP

### 7. MARKET SURVEY

- 7.1. FRUIT BEVERAGES
- 7.2. NEWLY EMERGING INDICATORS

### 8. EXPORT & IMPORT: ALL COUNTRIES

- 8.1. EXPORT: ALL COUNTRIES
- 8.1.1. Fruit Pulpor Fruit Juice Based Drinks
- 8.1.2. Mango Pulp
- 8.2. IMPORT: ALL COUNTRIES
- 8.2.1. Fruit Pulpor Fruit Juice Based Drinks
- 8.2.2. Mango Pulp

### 9. FINANCIALS & COMPARISON OF MAJOR INDIAN PLAYERS/COMPANIES

### 9.1. ABOUT FINANCIAL STATEMENTS OF CMIE DATABASE

9.2. PROFITS & APPROPRIATIONS



- 9.3. TOTAL LIABILITIES
- 9.4. TOTAL ASSETS
- 9.5. NET CASH FLOW FROM OPERATING ACTIVITIES
- 9.6. SECTION I
- 9.6.1. Name of Company with Contact Details
- 9.6.2. Name of Director(S)
- 9.6.3. Plant Capacity
- 9.6.4. Location of Plant
- 9.6.5. Name of Raw Material(S) Consumed With Quantity & Cost
- 9.7. SECTION II
- 9.7.1. Assets
- 9.7.2. Cash Flow
- 9.7.3. Cost as% Ge of Sales
- 9.7.4. Forex Transaction
- 9.7.5. Growth in Assets & Liabilities
- 9.7.6. Growth in Income & Expenditure
- 9.7.7. Income & Expenditure
- 9.7.8. Liabilities
- 9.7.9. Liquidity Ratios
- 9.7.10. Profitability Ratio



- 9.7.11. Profits
- 9.7.12. Return Ratios
- 9.7.13. Structure of Assets & Liabilities (%)
- 9.7.14. Working Capital & Turnover Ratios

### **10. EXPORT & IMPORT STATISTICS DATA OF INDIA**

- 10.1. EXPORT STATISTICS DATA FOR MANGO PULP
- 10.2. IMPORT STATISTICS DATA FOR MANGO PULP

### **11.NUTRITIONAL VALUE OF MANGO PULP**

11.1. NUTRITION FACTS

### **12. MANUFACTURING PROCESS OF PULP**

- 12.1. RAW MATERIAL REQUIRED
- 12.2. PROCESS DETAILS
- 12.3. PROCEDURE TO ADD PRESERVATIVES IN FRUIT PULP
- 12.4. ASEPTIC PACKAGING
- 12.5. ASEPTIC PACKAGING FOR FRUIT PULP



**13. PROCESS FLOW DIAGRAM** 

**14. QUALITY CONTROL MEASURES** 

**15. GOOD MANUFACTURING PRACTICES USED IN FOOD INDUSTRY** 

16. FOOD SAFETY & STANDARD REQUIRED FOR CONSTRUCTING FRUIT PROCESSING UNIT

**17.WASTE COLLECTION AND MANAGEMENT PROCEDURES** 

### **18. BUYER'S LIST**

- 18.1. CONTACT DETAILS OF BUYER'S
- 18.2. NAME OF DIRECTOR(S)
- 18.3. PLANT CAPACITY
- 18.4. LOCATION OF PLANT
- 18.5. COMPANY WISE CONSUMPTION DETAIL OF THE RAW MATERIALS

**19. SUPPLIERS OF RAW MATERIAL** 



### **20. SUPPLIERS OF PLANT & MACHINERY**

21. COMPLETE MACHINERY SUPPLIERS OF FRUIT PULP

22. RAW MATERIAL, PRODUCT & MACHINERY PHOTOGRAPHS

- 22.1. RAW MATERIAL PHOTOGRAPHS
- 22.2. PRODUCT PHOTOGRAPHS
- 22.3. MACHINERY PHOTOGRAPHS

### **23. PLANT LAYOUT**

24. QUOTATION OF PLANT, MACHINERY AND EQUIPMENTS FROM SUPPLIER



# **Project Financials**

•	Project at a Glance	Annexure
•	Assumptions for Profitability workings	1
•	Plant Economics	2
•	Production Schedule	3
•	Land & Building	4
	Factory Land & Building Site Development Expenses	





Plant & Machinery..... **Indigenous Machineries Other Machineries (Miscellaneous, Laboratory etc.) Furniture & Fixtures Pre-operative and Preliminary Expenses Technical Knowhow Provision of Contingencies** Working Capital Requirement Per Month......7 **Raw Material Packing Material** Lab & ETP Chemical Cost **Consumable Store** 



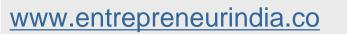
- Salary and Wages ......9
- Turnover Per Annum ......10
- Share Capital.....
  11

Equity Capital Preference Share Capital





- Annexure 1 :: Cost of Project and Means of Finance
- Annexure 2 :: Profitability and Net Cash Accruals
- Revenue/Income/Realisation
- Expenses/Cost of Products/Services/Items
- Gross Profit
- Financial Charges
- Total Cost of Sales
- Net Profit After Taxes
- Net Cash Accruals





### • Annexure 3 :: Assessment of Working Capital requirements

- Current Assets
- Gross Working Capital
- Current Liabilities
- Net Working Capital
- Working Note for Calculation of Work-in-process

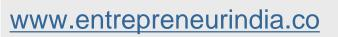
### • Annexure 4 :: Sources and Disposition of Funds





### • Annexure 5 :: Projected Balance Sheets

- ROI (Average of Fixed Assets)
- RONW (Average of Share Capital)
- ROI (Average of Total Assets)
- Annexure 6 :: Profitability Ratios
- **D.S.C.R**
- Earnings Per Share (EPS)
- Debt Equity Ratio





• Annexure 7 :: Break-Even Analysis

- Variable Cost & Expenses
- Semi-Variable/Semi-Fixed Expenses
- Profit Volume Ratio (PVR)
- Fixed Expenses / Cost
- **B.E.P**





• Annexure 8 to 11 :: Sensitivity Analysis-Price/Volume

- Resultant N.P.B.T
- Resultant D.S.C.R
- Resultant PV Ratio
- Resultant DER
- Resultant ROI
- Resultant BEP





- Annexure 12 :: Shareholding Pattern and Stake Status
- Equity Capital
- Preference Share Capital
- Annexure 13 :: Quantitative Details-Output/Sales/Stocks
- Determined Capacity P.A of Products/Services
- Achievable Efficiency/Yield % of Products/Services/Items
- Net Usable Load/Capacity of Products/Services/Items
- Expected Sales/ Revenue/ Income of Products/ Services/ Items





Annexure 14 :: Product wise Domestic Sales
 Realisation

•••

•••

- Annexure 15 :: Tot
- Annexure 16 ::
- Annexure 17
- Annexure 18
- Annexure 19

- **Total Raw Material Cost**
- Raw Material Cost per unit
- **Total Lab & ETP Chemical Cost**
- :: Consumables, Store etc.
  - Packing Material Cost
- Annexure 20 :: Packing Material Cost Per Unit



- Annexure 21 :: H
- Annexure 22 :
- Annexure 23
- Annexure 24
- Annexure 25
- Annexure 26
- Annexure 27
- Annexure 28 :: Sellin

- **::** Employees Expenses
  - :: Fuel Expenses

...

•••

•••

•••

...

- **Power/Electricity Expenses**
- **Royalty & Other Charges** 
  - **Repairs & Maintenance Expenses**
  - **Other Manufacturing Expenses**
  - Administration Expenses
- :: Selling Expenses



• Annexure 29 :: Depreciation Charges – as per Books (Total)

• Annexure 30 :: Depreciation Charges – as per Books (P & M)

- Annexure 31 :: Depreciation Charges as per IT Act WDV (Total)
- Annexure 32 :: Depreciation Charges as per IT Act WDV (P & M)
- Annexure 33 :: Interest and Repayment Term Loans
- Annexure 34 :: Tax on Profits
- Annexure 35 :: Projected Pay-Back Period and IRR





# **Reasons for Buying our Report:**

• This report helps you to identify a profitable project for investing or diversifying into by throwing light to crucial areas like industry size, market potential of the product and reasons for investing in the product

- This report provides vital information on the product like it's characteristics and segmentation
- This report helps you market and place the product correctly by

identifying the target customer group of the product



• This report helps you understand the viability of the project by disclosing details like machinery required, project costs and snapshot of other project financials

- The report provides a glimpse of government regulations applicable on the industry
- The report provides forecasts of key parameters which helps to anticipate the industry performance and make sound business decisions







• Our research reports broadly cover Indian markets, present analysis,

outlook and forecast for a period of five years.

- The market forecasts are developed on the basis of secondary research and are cross-validated through interactions with the industry players
- We use reliable sources of information and databases. And information from such sources is processed by us and included in the report



### Scope of the Report

The report titled "Market Survey cum Detailed Techno Economic Feasibility Report on Fruit Pulp " provides an insight into Fruit Pulp market in India with focus on uses and applications, Manufacturing **Process, Process Flow Sheets, Plant Layout and Project Financials of** Fruit Pulp project. The report assesses the market sizing and growth of the Indian Fruit Pulp Industry. While expanding a current business or while venturing into new business, entrepreneurs are often faced with the dilemma of zeroing in on a suitable product/line. And before diversifying/venturing into any product, they wish to study the following aspects of the identified product:





- Good Present/Future Demand
- Export-Import Market Potential
- Raw Material & Manpower Availability
- Project Costs and Payback Period

We at NPCS, through our reliable expertise in the project consultancy and market research field, have demystified the situation by putting forward the emerging business opportunity in the Fruit Pulp sector in India along with its business prospects. Through this report we have identified Fruit Pulp project as a lucrative investment avenue.





# Tags

Fruit Pulp Processing Plant, Fruit Pulp Processing, Fruit Pulp Production, Fruit Processing Unit, Project Report on Production of Mango Pulp, Fruit Pulp Manufacturing Business, Fruit Pulp Processing Unit, Start a Mango Pulp Extraction Unit, Mango Pulp Processing Industry, Project Report on Mango Pulp Processing, Mango Pulp Processing Plant, How Mango Pulp is Processing? Fruit Pulp Manufacturing Project, Fruit Pulp Processing Industry, Production of Fruit Pulp, Fruit Pulp Production Plant, How to Start Pulp Production, Profitable Fruit Pulp Processing Business Ideas & Opportunities, How to Start Fruit Pulp Production Business, Fruit Pulp Processing Business, Commercial Processing of Mango Pulp, Mango Pulp Manufacture, Mango Pulp Manufacturing Process, Guava Pulp Manufacture, Guava Pulping, How to Make Guava Pulp, Guava Pulp Manufacturing Process, Production of Guava Pulp, Fruit Pulping Unit, How to Start Guava Pulp Production, Pomegranate Pulp Processing Plant, Mango Processing, Mango Processing Plant, Commercial Processing of Mangoes, Mango Processing Industry,



How to Process Mangoes, Guava Processing Plant, processing of Guava, Pomegranate Processing, Pomegranates Processing Plant, Pomegranate Pulp Processing, Pomegranate Pulp Production, Pomegranate Processing Unit, Project Report on Production of Pomegranate Pulp, Pomegranate Pulp Manufacturing Business, Pomegranate Pulp Processing Unit, Start a Pomegranate Pulp Extraction Unit, Fruit Processing, Fruit Pulp Processing project ideas, Projects on Small Scale Industries, Small scale industries projects ideas, Fruit Pulp Processing Based Small Scale Industries Projects, Project profile on small scale industries, How to Start Fruit Pulp Processing Industry in India, Fruit Pulp Processing Projects, New project profile on Fruit Pulp Processing industries, Project Report on Mango Pulp Manufacturing Industry, Detailed Project Report on Pomegranate Pulp Production, Project Report on Pomegranate Pulp Production, Pre-Investment Feasibility Study on Guava Pulp Production, Techno-Economic feasibility study on Pomegranate Pulp Production, Feasibility report on Pomegranate Pulp Production, Free Project Profile on Guava Pulp Production, Project profile on Mango Pulp Manufacturing, Download free project profile on Guava Pulp Production



# Niir Project Consultancy Services (NPCS) can provide Detailed Project Report on **Production of Fruit Pulp.** Mango Pulp, Guava Pulp, Pomegranate Pulp, Papaya Pulp Manufacturing Project. Fruit Processing Plant.

See more https://goo.gl/ckcP7R https://goo.gl/NAEurS https://goo.gl/YAyKsW https://goo.gl/g1zWVK





# Take a look at Niir Project Consultancy Services on #Street View https://goo.gl/VstWkd

Locate us on

# **Google Maps**

https://goo.gl/maps/BKkUtq9gevT2



# **OUR CLIENTS**

Our inexhaustible Client list includes public-sector companies, Corporate Houses, Government undertaking, individual entrepreneurs, NRI, Foreign investors, non-profit organizations and educational institutions from all parts of the World. The list is just a glimpse of our esteemed & satisfied Clients.

# Click here to take a look https://goo.gl/G3ICjV



# **Free Instant Online Project**

# **Identification and Selection Service**

Our Team has simplified the process for you by providing a "Free Instant Online Project Identification & Selection" search facility to identify projects based on multiple search parameters related to project costs namely: Plant & Machinery Cost, Total Capital Investment, Cost of the project, Rate of Return% (ROR) and Break Even Point % (BEP). You can sort the projects on the basis of mentioned pointers and identify a suitable project matching your investment requisites......<u>Read more</u>



# **Download Complete List of Project**

# **Reports:**

### Detailed Project Reports

NPCS is manned by engineers, planners, specialists, financial experts, economic analysts and design specialists with extensive experience in the related industries.

Our Market Survey cum Detailed Techno Economic Feasibility Report provides an insight of market in India. The report assesses the market sizing and growth of the Industry. While expanding a current business or while venturing into new business, entrepreneurs are often faced with the dilemma of zeroing in on a suitable product/line.



And before diversifying/venturing into any product, they wish to study the following aspects of the identified product:

- Good Present/Future Demand
- Export-Import Market Potential
- Raw Material & Manpower Availability
- Project Costs and Payback Period

The detailed project report covers all aspect of business, from analyzing the market, confirming availability of various necessities such as Manufacturing Plant, Detailed Project Report, Profile, Business Plan, Industry Trends, Market Research, Survey, Manufacturing Process, Machinery, Raw Materials, Feasibility Study, Investment Opportunities, Cost and Revenue, Plant Economics, Production Schedule,



Working Capital Requirement, uses and applications, Plant Layout, Project Financials, Process Flow Sheet, Cost of Project, Projected Balance Sheets, Profitability Ratios, Break Even Analysis. The DPR (Detailed Project Report) is formulated by highly accomplished and experienced consultants and the market research and analysis are supported by a panel of experts and digitalized data bank.

We at NPCS, through our reliable expertise in the project consultancy and market research field, have demystified the situation by putting forward the emerging business opportunity in India along with its business prospects......<u>Read more</u>

# **Contact us**

# **NIIR PROJECT CONSULTANCY SERVICES**

- 106-E, Kamla Nagar, Opp. Spark Mall,
- New Delhi-110007, India.
- Email: <u>npcs.ei@gmail.com</u> , <u>info@entrepreneurindia.co</u>
- Tel: +91-11-23843955, 23845654, 23845886, 8800733955
- Mobile: +91-9811043595
- Fax: +91-11-23845886
- Website : <u>www.entrepreneurindia.co</u> , <u>www.niir.org</u>
- Take a look at NIIR PROJECT CONSULTANCY SERVICES on #StreetView

https://goo.gl/VstWkd



# NIR PROJECT CONSULTANCY SERVICES

# An ISO 9001:2015 Company



# Who are we?


- One of the leading reliable names in industrial world for providing the most comprehensive technical consulting services
- We adopt a systematic approach to provide the strong fundamental support needed for the effective delivery of services to our Clients' in India & abroad



We at NPCS want to grow with you by providing solutions scale to suit your new operations and help you reduce risk and give a high return on application investments. We have successfully achieved top-notch quality standards with a high level of customer appreciation resulting in long lasting relation and large amount of referral work through technological breakthrough and innovative concepts. A large number of our Indian, Overseas and NRI Clients have appreciated our expertise for excellence which speaks volumes about our commitment and dedication to every client's success.



We bring deep, functional expertise, but are known for our holistic perspective: we capture value across boundaries and between the silos of any organization. We have proven a multiplier effect from optimizing the sum of the parts, not just the individual pieces. We actively encourage a culture of innovation, which facilitates the development of new technologies and ensures a high quality product.



## What do we offer?

- Project Identification
- Detailed Project Reports/Pre-feasibility Reports
- Market Research Reports
- Business Plan
- Technology Books and Directory
- Industry Trend
- Databases on CD-ROM
- Laboratory Testing Services
- Turnkey Project Consultancy/Solutions
- Entrepreneur India (An Industrial Monthly Journal)



### How are we different ?

- We have two decades long experience in project consultancy and market research field
- We empower our customers with the prerequisite know-how to take sound business decisions
- We help catalyze business growth by providing distinctive and profound market analysis
- We serve a wide array of customers, from individual entrepreneurs to Corporations and Foreign Investors
- We use authentic & reliable sources to ensure business precision

# **Our Approach**

**Requirement collection** 

Thorough analysis of the project

Economic feasibility study of the Project

Market potential survey/research

**Report Compilation** 

# **Contact us**

# **NIIR PROJECT CONSULTANCY SERVICES**

106-E, Kamla Nagar, Opp. Spark Mall,

New Delhi-110007, India.

Email: <u>npcs.ei@gmail.com</u> , <u>info@entrepreneurindia.co</u>

Tel: +91-11-23843955, 23845654, 23845886, 8800733955

Mobile: +91-9811043595

Fax: +91-11-23845886

Website : <u>www.entrepreneurindia.co</u> , <u>www.niir.org</u>

Take a look at NIIR PROJECT CONSULTANCY SERVICES on #StreetView

https://goo.gl/VstWkd





<u>https://www.linkedin.com/company/niir-project-</u> <u>consultancy-services</u>



in

<u>https://www.facebook.com/NIIR.ORG</u>



><u>https://www.youtube.com/user/NIIRproject</u>

<u>https://plus.google.com/+EntrepreneurIndiaNewDelhi</u>



S-

><u>https://twitter.com/npcs\_in</u>



https://www.pinterest.com/npcsindia/



# For more information, visit us at: <u>www.niir.org</u> <u>www.entrepreneurindia.co</u>

