





# Production of Dehydrated Vegetables,

# Mushroom and Soup.

Start a Dehydrating Vegetables
Business.

Wegetable Dehydration and Processing Factory

# **Introduction**

Dehydrating or drying of vegetables is one of the oldest and easiest methods of vegetable and food preservation. In dehydration water and moisture from a vegetables is removed, which makes them smaller and lighter, as well as stops microbial growth and hence longer shelf life.

Dehydrated vegetables can be defined as a vegetable preserved and stored with the help of dehydration technique for a long period of time. There are various techniques of dehydration by which the vegetables can be preserved and can be consumed whenever needed as a fresh vegetable.





Due to dehydration process the supply of vegetables is available during off season also. Vegetables are dried so that the storage stability can be enhanced which reduces transport weight also. Quality of dried products and energy consumption depends on the process of drying process.

In dehydration process the moisture from the vegetables is removed, which stops the growth of bacteria, molds and yeast which normally spoils the food. Removing moisture from vegetables makes them smaller and lighter. Sun-drying of vegetables is the oldest method used since centuries, various modern techniques have been developed for commercial dehydration of vegetables.



# There are many benefits associated with dehydrated fruits and vegetables and they are given below:

• Storage and preservation:

Drying or dehydration is one of the most ancient and traditional methods of preserving food, and it helps remove any extra moisture so as to prevent any spoilage or decay. The foods can be dehydrated using the advanced dehydrators of today and this method makes for a great way or enjoying produce when they are out of season. This is an awesome alternative to freezing or canning foods.





# • Less Expensive

Processed snacks cost quite a bit of money on their own, and healthy and organic dehydrated food cost even more. You can save a lot of money by buying fresh food in bulk and dehydrating it yourself. That way you can take advantage of any deals you find at your grocery store's produce section by dehydrating it and storing it for later. This practice will also allow you to replace many store-bought snacks. All of this adds up, and you will find that you are spending a lot less in the long run.

## Reduces Waste

In the U.S. alone, we somehow manage to waste \$165 billion worth of food every year. With a dehydrator, you can reduce waste by dehydrating foods that are coming close to spoiling.



When your fresh fruit starts going soft, slice it up and put it in the food dehydrators. If you have meat that needs to be cooked, make some jerky. This method can help you from throwing out that sack of apples or bunch of bananas that you forgot about until they started turning brown. Simply slice them up and enjoy them later!


## Convenience

Dried fruit or vegetables is convenient to pack for anyone "on-the-go" because it doesn't need to be refrigerated, it's not messy or sticky, it's compact and doesn't take up a lot of space, it doesn't weigh much, and it provides quick energy.



## Nutritional Value

Nutritiously, the heat from dehydrating does tend to destroy some vitamins in the food, but fortunately dried fruit retains all of its fiber and iron. Fiber is associated with lowering risk of certain cancers such as colorectal cancer and other gastrointestinal cancers. Also, a home dehydrator is not nearly as harsh on nutrients compared to the commercial process of drying. Dried fruit contains no fat, cholesterol, or sodium. Another perk of using your own dehydrator—you can ensure no additives or preservatives, and also use organic when desired.





The food industry is witnessing a substantial growth over the last decade. Dehydrated fruits & vegetables are in high demand among the food processors, owing to the advantage of their out of season availability. The significant factor driving the growth of the dehydrated fruits & vegetables market is the increased shelf life of the product. Increased vegan population and intake of fruits & vegetables for nutrition, are boosting the growth of the market. The development of the food technology is also adding fuel to the growth of the market.

The hectic lifestyles of the people, coupled with the changing dietary patterns of the consumers, further are expected to propel the demand for the dehydrated fruits & vegetables, in future. Also, growth of organized retail industry is also one of the factors expected to increase the growth of dehydrated fruits & vegetables market during the forecast period.



Mushrooms are grouped as vegetables and are porous, fleshy, spongy, and fruity parts of a fungus. Increased recognition of nutritional and medicinal values of mushroom leads to increase in its demand, which created a new segment called dried mushroom, a dehydrated regular or organic mushroom with no preservatives. The quality of mushroom depends on its desirable taste, aroma, and absence of poisonous content. Mushrooms are becoming popular among health conscious consumers, less sodium content, being glutenfree, cholesterol-free and fat-free, and a rich source of nutrition.





The growth of the global dried mushroom market is driven by growing demand for organic food and increasing health consciousness among consumers. The properties of dried mushroom including no added preservatives, natural product, and high vitamin-D content fueling the global dried mushroom market. Macroeconomic factors such as rapid rate of urbanization, increasing per capita income, changing lifestyle, and growing economy driving the global dried mushroom market. Some of the factors trending the global dried mushroom market include mergers & acquisitions between companies of dried mushroom market, high investment in the food industry, and new product launches such as mushroom spices. The company operates in the dried mushroom market can increase its share through collaboration with domestic players, forward integration, and launching organic products in the market.



Dried soup is an instant soup mix consisting of dehydrated vegetables, meat, grains, legumes, etc. along with flavoring agents and preservatives. The ingredients in dried soup are dehydrated using slow air drying or freeze drying process without losing the nutritious value of the food. They are more nutritious than canned soups which consist of high amounts of sodium and preservatives. Dried soups are considered as a convenience food and are hugely popular among the working class consumers. They are available in two packaging forms i.e. cups and pouches.





Dried soup continues to gain more impetus in the F&B sector owing to its increasing popularity among consumers across the globe. It is safe, easy to make, portable and above all, suites the requirements of a modern consumer. In recent years, there has been a significant increase in the global consumption of various convenience food items including dried soup. Moreover, introduction of soups that are gluten free and contain more nutritional value is expected to reflect favourable on the sales of dried soup over the next couple of years. As per the recent study conducted by Future Market Insights (FMI), the global dried soup market is set to surpass a valuation of US\$ 2,000 Mn by the end of 2022. The study has also identified a number of additional factors that are likely to influence the growth of the market during the forecast period (2017-2022).




The increasing demand for convenience food coupled with a rise in disposable incomes and health consciousness among the people drive the dried soup market growth. Strategic partnerships with companies act as a catalyst for the expansion of the industry. However, health concerns related to preservatives added to dried soups for longer shelflife, tend to restrain the market. The health conscious population is less inclined to opt for such products. To tackle this problem, vendors are introducing organic soups that are healthier than the regular ones. Innovation, in both product and packaging, plays a key role to attract the consumers.





# Global Dried Soup Market





Demand for dehydrated dried soups is significantly higher than instant dried soup. Sales of dehydrated dried soups currently account for more than three-forth revenue share of the global dried soup market. Dehydrated dried soups are available in a wide-range of flavour, vegetables, grains, dehydrated meat and legumes. Moreover, convenience of quick and easy preparation afforded by dehydrated dried soups remains highly appealing for a large number of consumers. In many of the European countries, consumption of dehydrated dried soup has been substantially high. By the end of 2017, over US\$ 500 Mn worth dehydrated dried soup is expected to be consumed in Europe. Meanwhile, consumption of instant dried soup is likely to remain sluggish throughout the assessment period.



India is the world's 2nd largest producer of vegetables in the world next only to China. But the fruit and vegetable processing industry in India is highly decentralized. A large number of units are in the small scale sector, having small capacities up to 250 tonnes per annum though big Indian and multinational companies have capacities in the range of 30 tonnes per hour or so. Hence India now ranks only third in the production of Dried and Preserved vegetables.

World demand for dried and dehydrated vegetables is expected to increase over the long term as industrialized countries develop new markets and end-uses for these products. Being the prime export producers, developing countries are expected to gradually enlarge their share of the total export market.



Ultimately, a country's export competitiveness in this specific product line is expected to be largely dependent on the ability of its producers to provide high-quality products that meet increasingly stringent product requirements.

Dehydrated vegetables can be segmented on the basis of their types, application, dehydration technology, and regions. On the basis of product type Dehydrated vegetable market is segmented as organic and conventional dehydrated vegetables. As global consumers are becoming more health conscious and organic food consumption is a trend, organic dehydrated vegetables segment possess major market shares. On the basis of application dehydrated vegetables market is segmented into soups, bakery and confectionery products, infant food products, ready mixes(ready to cook, ready to eat, seasoning, premixes etc.), snack products, powdered beverages and others.



Amongst applications market segments ready mixes and soup segments are trending and acquires major shares in the global market.


Dehydrated food market can be segmented on the basis of technology which includes spray dried, freeze dried, vacuum dried, sun dried, hot air dried and others. Traditionally among all these segments sun dried process of dehydration was the major segment in terms of usage by food manufacturers followed by hot air dried process. However due to the introduction of new technology spray dried is expected to account for largest share in terms of market revenue contribution, followed by freeze dried during the forecast period. Vacuum dried segment is expected to show a consistent growth as compared to others. Limited usage in food products is expected to be the restraining factor for the growth of vacuum dried technology in dehydrated food market in the near future.



# **Project at a Glance**

· rojout at e							
PROJECT AT A GLANCE							`in lacs)
COST O	F PROJE	CT		MEANS	OF FINAN	CE	
Particulars	Existing	Proposed	Total	Particulars	Existing	Propose d	Total
Land & Site Development							
Exp.	0.00	95.00	95.00	Capital	0.00	98.65	98.65
Buildings	0.00	103.00	103.00	Share Premium	0.00	0.00	0.00
				Other Type Share			
Plant & Machineries	0.00	102.00	102.00	Capital	0.00	0.00	0.00
Motor Vehicles	0.00	8.00	8.00	Reserves & Surplus	0.00	0.00	0.00
Office Automation Equipments	0.00	36.75	36.75	Cash Subsidy	0.00	0.00	0.00
Technical Knowhow Fees & Exp.	0.00	15.00	15.00	Internal Cash Accruals	0.00	0.00	0.00
Franchise & Other Deposits	0.00	0.00	0.00	Long/Medium Term Borrowings	0.00	295.95	295.95
Preliminary& Pre-operative Exp	0.00	2.00		Debentures / Bonds	0.00	0.00	0.00
Provision for Contingencies	0.00		9.00	Unsecured Loans/Deposits	0.00	0.00	0.00
Margin Money - Working Capital	0.00	23.85	23.85				

394.60 TOTAL



0.00

0.00

394.60

TOTAL

# **Project at a Glance**

www.entrepreneurindia.co

Year Annualised Book Debt Divide

Value

									Price		
					Per					No.of	
	EPS	CEPS	Per S	Share	Share	Per S	Share			Times	
	`	•	`	`	`	%	`	%	`		%
1-						100.0					
2	5.33	8.69	15.33	24.00	0.00	0	5.33	0.00	5.33	1.00	0.00
						100.0					
2-3	8.67	11.62	24.00	18.00	0.00	0	8.67	0.00	8.67	1.00	0.00
						100.0					
3-4	11.88	14.47	35.88	12.00	0.00	0	11.88	0.00	11.88	1.00	0.00
						100.0					
4-5	14.92	17.20	50.80	6.00	0.00	0	14.92	0.00	14.92	1.00	0.00
						100.0					
5-6	17.76	19.77	68.57	0.00	0.00	0	17.76	0.00	17.76	1.00	0.00

Retained

**Earnings** 

nd

Payou Probab P/E Yield Price/

**Ratio Book Value** 

Pr	oject at a	Gla	ince		
Yea	D. S. C. R.	Debt /	<b>Equity</b>	Total	I
r		-	as-	Net	
		Depo	<b>Equity</b>	Wort	

all

Individ Cumula Over

(Number of times)

1.29

1.46

1.65

1.85

2.06

www.entrepreneurindia.co

2.06

tive

ual

Initi al

1-

1.29

2-3 1.65

3-4 2.07

2.56

3.14

4-5

5-6

Project at a	a Glance
rea D. S. C. R.	Debt / Equity

4	Ula	IIICE		
	Debt /	<b>Equity</b>	<b>Total</b>	Retur
	_	as-	Net	n on

(Number of

times)

3.00

1.57

0.75

0.33

0.12

0.00

sits

**Debt** 

3.00

1.57

0.75

0.33

0.12

0.00

Net

Wort

h

%

**GPM** 

%

22.10

%

25.67

28.03

%

29.57

30.51

%

**PBT** 

%

17.17%

20.96%

23.57%

25.35%

11.69% 8.02%

h

%

1.97

1.05

0.56

0.29

0.14

**Profitability Ratio** 

PAT

%

%

13.41

%

Net

bution

1

11.18 522.3 68.27

14.97 671.4 68.26

16.04 745.9 68.26

6

Contri Ratio

450.2 68.66

596.8 68.27

P/V

%

%

%

%

%

%

**Asset Curre** 

Turno Ratio

S

ver

Ratio

1.50

1.62

1.62

1.54

1.43

nt

0.93

1.36

1.94

2.63

5.46

# **Project at a Glance**

Q	ᆮ	D

BEP -	Maximum	Utilisation	Year

Cash BEP (% of Installed Capacity)

Total BEP (% of Installed Capacity) IRR, PAYBACK and FACR

Internal Rate of Return .. (In %age)

Payback Period of the Project is (In Years)

Fixed Assets Coverage Ratio (No. of times)



60.14%

62.80%

27.21%

4.510

2 Years 3

**Months** 

www.entrepreneurindia.co

# Major Queries/Questions Answered in the Report?

- 1. What is Dehydrated Vegetables, Mushroom and Soup Manufacturing industry?
- 2. How has the Dehydrated Vegetables, Mushroom and Soup Manufacturing industry performed so far and how will it perform in the coming years?
- 3. What is the Project Feasibility of Dehydrated Vegetables, Mushroom and Soup Manufacturing Plant?
- 4. What are the requirements of Working Capital for setting up Dehydrated Vegetables, Mushroom and Soup Manufacturing plant?



- 5. What is the structure of the Dehydrated Vegetables, Mushroom and Soup Manufacturing Business and who are the key/major players?
- 6. What is the total project cost for setting up Dehydrated Vegetables, Mushroom and Soup Manufacturing Business?
- 7. What are the operating costs for setting up Dehydrated Vegetables, Mushroom and Soup Manufacturing plant?
- 8. What are the machinery and equipment requirements for setting up Dehydrated Vegetables, Mushroom and Soup Manufacturing plant?



- 9. Who are the Suppliers and Manufacturers of Plant & Machinery for setting up Dehydrated Vegetables, Mushroom and Soup Manufacturing plant?
- 10. What are the requirements of raw material for setting up Dehydrated Vegetables, Mushroom and Soup Manufacturing plant?
- 11. Who are the Suppliers and Manufacturers of Raw materials for setting up Dehydrated Vegetables, Mushroom and Soup Manufacturing Business?
- 12. What is the Manufacturing Process of Dehydrated Vegetables, Mushroom and Soup?



- 13. What is the total size of land required for setting up Dehydrated Vegetables, Mushroom and Soup Manufacturing plant?
- 14. What will be the income and expenditures for Dehydrated Vegetables, Mushroom and Soup Manufacturing Business?
- 15. What are the Projected Balance Sheets of Dehydrated Vegetables, Mushroom and Soup Manufacturing plant?
- 16. What are the requirement of utilities and overheads for setting up Dehydrated Vegetables, Mushroom and Soup Manufacturing plant?
- 17. What is the Built up Area Requirement and cost for setting up Dehydrated Vegetables, Mushroom and Soup Manufacturing Business?



- 18. What are the Personnel (Manpower) Requirements for setting up Dehydrated Vegetables, Mushroom and Soup Manufacturing Business?
- 19. What are Statistics of Import & Export for Dehydrated Vegetables, Mushroom and Soup?
- 20. What is the time required to break-even of Dehydrated Vegetables, Mushroom and Soup Manufacturing Business?
- 21. What is the Break-Even Analysis of Dehydrated Vegetables, Mushroom and Soup Manufacturing plant?
- **22.**What are the Project financials of Dehydrated Vegetables, Mushroom and Soup Manufacturing Business?



- 23. What are the Profitability Ratios of Dehydrated Vegetables, Mushroom and Soup Manufacturing Project?
- 24. What is the Sensitivity Analysis-Price/Volume of Dehydrated Vegetables, Mushroom and Soup Manufacturing plant?
- 25. What are the Projected Pay-Back Period and IRR of Dehydrated Vegetables, Mushroom and Soup Manufacturing plant?
- 26. What is the Process Flow Sheet Diagram of Dehydrated Vegetables, Mushroom and Soup Manufacturing project?



- 27. What are the Market Opportunities for setting up Dehydrated Vegetables, Mushroom and Soup Manufacturing plant?
- 28. What is the Market Study and Assessment for setting up Dehydrated Vegetables, Mushroom and Soup Manufacturing Business?
- 29. What is the Plant Layout for setting up Dehydrated Vegetables, Mushroom and Soup Manufacturing Business?



# Table of Contents of the Project Report



#### 1. PROJECT LOCATION

- 1.1. BANGALORE: CITY PROFILE & GEOTECHNICAL SITE CHARACTERIZATION
- 1.1.1. General
- 1.1.2. Climate & Rainfall
- 1.1.3. Physical Characteristics
- 1.1.4. Map
- 1.1.5. Economy & Industry
- 1.1.6. Transportation and Communications

#### 2. INTRODUCTION

#### 3. DEHYDRATING VEGETABLES

- 3.1. DEHYDRATION PRESERVES FOODS
- 3.2. NUTRITIONAL VALUE OF DRIED FOODS
- 3.3. SELECTING VEGETABLES

#### 4. USES & APPLICATIONS

#### 5. DEHYDRATED PRODUCTS

#### 6. B.I.S. SPECIFICATION

- 6.1. IS: 4452 2009 DEHYDRATED ONION SPECIFICATION (FIRST REVISION)
- 6.2. IS: 4625 1968 SPECIFICATION FOR DEHYDRATED CARROTS
- 6.3. IS: 4626 1978 SPECIFICATION FOR DEHYDRATED POTATOES (FIRST REVISION)
- 6.4. IS: 4627 1968 SPECIFICATION FOR DEHYDRATED CABBAGE

#### 7. MARKET SURVEY



7.1.	MARKET DEMAND
7.2.	MARKET SEGMENTATION
7.3.	REGIONAL OUTLOOK
7.4.	DRIVERS
7.5.	KEY PLAYERS
7.6.	MAJOR COMPANIES PRESENT IN THE MARKET
8.	EXPORT & IMPORT: ALL COUNTRIES
8.1.	EXPORT: ALL COUNTRIES
8.2.	IMPORT: ALL COUNTRIES
9.	FINANCIALS & COMPARISON OF MAJOR PLAYERS/COMPANIES
9.1.	ABOUT FINANCIAL STATEMENTS OF CMIE DATABASE
9.2.	PROFITS & APPROPRIATIONS
9.3.	TOTAL LIABILITIES
9.4.	TOTAL ASSETS
9.5.	NET CASH FLOW FROM OPERATING ACTIVITIES
9.6.	SECTION – I
9.6.1.	Name of Company with Contact Details
9.6.2.	Name of Director(S)
9.6.3.	Plant Capacity
9.6.4.	Location of Plant
9.6.5.	Name of Raw Material(S) Consumed With Quantity & Cost
9.7.	SECTION – II
9.7.1.	Assets
9.7.2.	Cash Flow
9.7.3.	Cost as % Ge of Sales
9.7.4.	Forex Transaction



- 9.7.5. Growth in Assets & Liabilities
  9.7.6. Growth in Income & Expenditure
  9.7.7. Income & Expenditure
  9.7.8. Liabilities
- 9.7.9. Liquidity Ratios
  9.7.10 Profitability Ratio
- 9.7.10. Profitability Ratio 9.7.11. Profits
- 9.7.12. Return Ratios
- 9.7.13. Structure of Assets & Liabilities (%)
- 10. EXPORT & IMPORT STATISTICS DATA OF INDIA
- 10.1. EXPORT STATISTICS DATA FOR DRIED VEGETABLE 10.2. IMPORT STATISTICS DATA FOR DRIED VEGETABLE

#### 11. PRESENT MANUFACTURERS

- 12. GOOD PRACTICES FOR DEHYDRATED VEGETABLES
- 12.1. THE BASICS OF FOOD DEHYDRATION
- 12.2. SUITABLE VEGETABLES FOR DRYING
- 13. MANUFACTURING PROCESS
- 13.1. DEHYDRATING TOMATOES
- 13.2. DEHYDRATING PEPPERS
- 13.3. DEHYDRATING ONIONS
- 13.4. DEHYDRATING MUSHROOMS
- 14. VEGETABLE SOUP



<b>15.</b>	PROCESS FLOW DIAGRAM
15.1. 15.2.	DEHYDRATED VEGETABLES VEGETABLE SOUP
10.2.	VEGETTIBLE 5001
16.	PLANT AND MACHINERY DETAILS
16.1.	TUNNEL DRYERS
16.2.	WORKING PRINCIPLE
16.3.	MAIN TECHNICAL PARAMETER
16.4.	TECHNICAL PARAMETERS
17. SUP	PLIERS OF PLANT & MACHINERY

PHOTOGRAPHS/IMAGES FOR REFERENCE

# (npcs)

**19.** 

20.

19.1.

19.2.

19.3.

14.1.

14.2.

14.3. 14.4. **MANUFACTURE** 

CORNSTARCH

18. SUPPLIERS OF RAW MATERIAL

PLANT LAYOUT

PRODUCT PHOTOGRAPHS

MACHINERY PHOTOGRAPHS

RAW MATERIAL PHOTOGRAPHS

RECIPE

PROCESS

# **Project Financials**

•	Project at a Glance	Annexure	
•	Assumptions for Profitability workings	1	
•	Plant Economics	2	
•	Production Schedule	3	
•	Land & Building	4	
	Factory Land & Building		
	Site Development Expenses		



•	Plant & Machinery5 Indigenous Machineries Other Machineries (Miscellaneous, Laboratory etc.)	
•	Other Fixed Assets6	
	Furniture & Fixtures	
	Pre-operative and Preliminary Expenses	
	Technical Knowhow	
	Provision of Contingencies	
•	Norking Capital Requirement Per Month7	
	Raw Material	
	Packing Material	
	Lab & ETP Chemical Cost	
	Consumable Store	



•	Overheads Required Per Month and Per Annum
•	Salary and Wages9
•	Turnover Per Annum10
•	Share Capital11
	Equity Capital  Preference Share Capital



- Annexure 1 :: Cost of Project and Means of Finance
- Annexure 2 :: Profitability and Net Cash Accruals
- Revenue/Income/Realisation
- Expenses/Cost of Products/Services/Items
- Gross Profit
- Financial Charges
- Total Cost of Sales
- Net Profit After Taxes
- Net Cash Accruals



- Annexure 3 :: Assessment of Working Capital requirements
- Current Assets
- Gross Working Capital
- Current Liabilities
- Net Working Capital
- Working Note for Calculation of Work-in-process
- Annexure 4 :: Sources and Disposition of Funds





- Annexure 5 :: Projected Balance Sheets
- ROI (Average of Fixed Assets)
- RONW (Average of Share Capital)
- ROI (Average of Total Assets)
- Annexure 6 :: Profitability Ratios
- D.S.C.R
- Earnings Per Share (EPS)
- Debt Equity Ratio



• Annexure 7 :: Break-Even Analysis

- Variable Cost & Expenses
- Semi-Variable/Semi-Fixed Expenses
- Profit Volume Ratio (PVR)
- Fixed Expenses / Cost
- B.E.P



• Annexure 8 to 11 :: Sensitivity Analysis-Price/Volume

- Resultant N.P.B.T
- Resultant D.S.C.R
- Resultant PV Ratio
- Resultant DER
- Resultant ROI
- Resultant BEP



- Annexure 12 :: Shareholding Pattern and Stake Status
- Equity Capital
- Preference Share Capital
- Annexure 13 :: Quantitative Details-Output/Sales/Stocks
- Determined Capacity P.A of Products/Services
- Achievable Efficiency/Yield % of Products/Services/Items
- Net Usable Load/Capacity of Products/Services/Items
- Expected Sales/ Revenue/ Income of Products/ Services/
   Items



• Annexure 14 :: Product wise Domestic Sales

Realisation

• Annexure 15 :: Total Raw Material Cost

• Annexure 16 :: Raw Material Cost per unit

• Annexure 17 :: Total Lab & ETP Chemical Cost

• Annexure 18 :: Consumables, Store etc.

• Annexure 19 :: Packing Material Cost

• Annexure 20 :: Packing Material Cost Per Unit



•	Annexure 21	::	<b>Employees Expenses</b>
•	Annexure 22	::	Fuel Expenses
•	Annexure 23	::	Power/Electricity Expenses
•	Annexure 24	::	Royalty & Other Charges
•	Annexure 25	::	Repairs & Maintenance Expenses
•	Annexure 26	::	Other Manufacturing Expenses
•	Annexure 27	::	Administration Expenses
•	Annexure 28	::	Selling Expenses



- Annexure 29 :: Depreciation Charges as per Books (Total)
- Annexure 30 :: Depreciation Charges as per Books (P & M)
- Annexure 31 :: Depreciation Charges as per IT Act WDV (Total)
- Annexure 32 :: Depreciation Charges as per IT Act WDV (P & M)
- Annexure 33 :: Interest and Repayment Term Loans
- Annexure 34 :: Tax on Profits
- Annexure 35 :: Projected Pay-Back Period and IRR



#### Reasons for Buying our Report:

- This report helps you to identify a profitable project for investing or diversifying into by throwing light to crucial areas like industry size, market potential of the product and reasons for investing in the product
- This report provides vital information on the product like it's characteristics and segmentation
- This report helps you market and place the product correctly by identifying the target customer group of the product



- This report helps you understand the viability of the project by disclosing details like machinery required, project costs and snapshot of other project financials
- The report provides a glimpse of government regulations applicable on the industry
- The report provides forecasts of key parameters which helps to anticipate the industry performance and make sound business decisions



### Our Approach:

- Our research reports broadly cover Indian markets, present analysis, outlook and forecast for a period of five years.
- The market forecasts are developed on the basis of secondary research and are cross-validated through interactions with the industry players
- We use reliable sources of information and databases. And information from such sources is processed by us and included in the report



#### Scope of the Report

The report titled "Market Survey cum Detailed Techno Economic Feasibility Report on Dehydrated Vegetables, Mushroom and Soup." provides an insight into Dehydrated Vegetables, Mushroom and Soup market in India with focus on uses and applications, Manufacturing Process, Process Flow Sheets, Plant Layout and Project Financials of Dehydrated Vegetables, Mushroom and Soup project. The report assesses the market sizing and growth of the Indian Dehydrated Vegetables, Mushroom and Soup Industry. While expanding a current business or while venturing into new business, entrepreneurs are often faced with the dilemma of zeroing in on a suitable product/line. And before diversifying/venturing into any product, they wish to study the following aspects of the identified product:



- Good Present/Future Demand
- Export-Import Market Potential
- Raw Material & Manpower Availability
- Project Costs and Payback Period

We at NPCS, through our reliable expertise in the project consultancy and market research field, have demystified the situation by putting forward the emerging business opportunity in the Dehydrated Vegetables, Mushroom and Soup sector in India along with its business prospects. Through this report we have identified Dehydrated Vegetables, Mushroom and Soup project as a lucrative investment avenue.



#### **Tags**

Dehydrated Vegetables, Dehydration of Vegetables, Process for Producing Dehydrated Vegetables, Production of Dehydrated Vegetables, Dehydration of Vegetables Pdf, Dehydration of Vegetables Project Report, Dehydrated Vegetables Plant, Demand of Dehydrated Vegetables, Vegetable Dehydration Plant, Dehydrated Vegetables Process, Dehydration of Vegetables Project Report, Dehydrated Produce, Dried and Preserved Vegetables, Dried Vegetable Products, Production of Dried Vegetable, Food Preservation, How to Dehydrate Vegetables, Vegetable Processing, Business Opportunity in Dehydrated Vegetables, Business Plan of Dehydration Vegetable, Dehydration of Vegetables Pdf, Dehydrated Vegetables Plant, Vegetable Dehydration and Processing Factory, Dried Vegetables Industry, Food Manufacturing, Commercial Dehydration, Drying and Dehydration of Vegetables, Potential of Dehydrated Vegetable Production, Dry and Dried Produce, Vegetable Dehydration Process, Vegetable Dehydration Plant Cost, Start a Dehydrating Vegetables Business, Dehydration Process in India, Using Dehydration to Preserve Vegetables, How to Dry Vegetables for Storage, How to Make Dehydrated Mushrooms, Dehydrated Mushroom, How to Dehydrate Mushrooms, Dehydrate / Dehydrating Mushrooms, How to Dry Mushrooms,

How To Dehydrate & Preserve Fresh Mushrooms, Processing of Dehydrated Mushrooms, Mushroom Dehydration, How to Dehydrate Soup, Soup Dehydration, Dehydrating Soup, Detailed Project Report on Soup Dehydration, Project Report on Mushroom Dehydration, Pre-Investment Feasibility Study on Soup Dehydration, Techno-Economic feasibility study on Vegetable Dehydration, Feasibility report on Mushroom Dehydration, Free Project Profile on Soup Dehydration, Project profile on Mushroom Dehydration, Download free project profile on Mushroom Dehydration, Startup Project for Mushroom Dehydration, Project report for bank loan, Project report for bank finance, Project report format for bank loan in excel, Excel Format of Project Report and CMA Data, Project Report Bank Loan Excel, Start a Dehydrating Vegetables Business, Vegetable Dehydration and Processing Factory





Niir Project Consultancy Services (NPCS)
can provide Detailed Project Report on
Production of Dehydrated Vegetables,
Mushroom and Soup.
Start a Dehydrating Vegetables Business.
Vegetable Dehydration and Processing
Factory

See more

https://goo.gl/R8ZL82

https://goo.gl/pQg2sT

https://goo.gl/9J4AYi



# Visit us at







# Take a look at Niir Project Consultancy Services on #Street View

https://goo.gl/VstWkd

Locate us on

Google Maps

https://goo.gl/maps/BKkUtq9gevT2



#### **OUR CLIENTS**

Our inexhaustible Client list includes public-sector companies, Corporate Houses, Government undertaking, individual entrepreneurs, NRI, Foreign investors, non-profit organizations and educational institutions from all parts of the World. The list is just a glimpse of our esteemed & satisfied Clients.

Click here to take a look <a href="https://goo.gl/G3ICjV">https://goo.gl/G3ICjV</a>



# Free Instant Online Project Identification and Selection Service

Our Team has simplified the process for you by providing a "Free Instant Online Project Identification & Selection" search facility to identify projects based on multiple search parameters related to project costs namely: Plant & Machinery Cost, Total Capital Investment, Cost of the project, Rate of Return% (ROR) and Break Even Point % (BEP). You can sort the projects on the basis of mentioned pointers and identify a suitable project matching your investment requisites......Read more



# <u>Download Complete List of Project</u>

#### <u>Reports:</u>

#### Detailed Project Reports

NPCS is manned by engineers, planners, specialists, financial experts, economic analysts and design specialists with extensive experience in the related industries.

Our Market Survey cum Detailed Techno Economic Feasibility Report provides an insight of market in India. The report assesses the market sizing and growth of the Industry. While expanding a current business or while venturing into new business, entrepreneurs are often faced with the dilemma of zeroing in on a suitable product/line.



And before diversifying/venturing into any product, they wish to study the following aspects of the identified product:

- Good Present/Future Demand
- Export-Import Market Potential
- Raw Material & Manpower Availability
- Project Costs and Payback Period

The detailed project report covers all aspect of business, from analyzing the market, confirming availability of various necessities such as Manufacturing Plant, Detailed Project Report, Profile, Business Plan, Industry Trends, Market Research, Survey, Manufacturing Process, Machinery, Raw Materials, Feasibility Study, Investment Opportunities, Cost and Revenue, Plant Economics, Production Schedule,



Working Capital Requirement, uses and applications, Plant Layout, Project Financials, Process Flow Sheet, Cost of Project, Projected Balance Sheets, Profitability Ratios, Break Even Analysis. The DPR (Detailed Project Report) is formulated by highly accomplished and experienced consultants and the market research and analysis are supported by a panel of experts and digitalized data bank.

We at NPCS, through our reliable expertise in the project consultancy and market research field, have demystified the situation by putting forward the emerging business opportunity in India along with its business prospects......Read more



## Contact us

#### NIIR PROJECT CONSULTANCY SERVICES

106-E, Kamla Nagar, Opp. Spark Mall,

New Delhi-110007, India.

Email: <u>npcs.ei@gmail.com</u>, <u>info@entrepreneurindia.co</u>

Tel: +91-11-23843955, 23845654, 23845886, 8800733955

Mobile: +91-9811043595

Fax: +91-11-23845886

Website: www.entrepreneurindia.co, www.niir.org

Take a look at NIIR PROJECT CONSULTANCY SERVICES on #StreetView

https://goo.gl/VstWkd



# Nir Project Consultancy Services





#### Who are we?

- One of the leading reliable names in industrial world for providing the most comprehensive technical consulting services
- We adopt a systematic approach to provide the strong fundamental support needed for the effective delivery of services to our Clients' in India & abroad



We at NPCS want to grow with you by providing solutions scale to suit your new operations and help you reduce risk and give a high return on application investments. We have successfully achieved top-notch quality standards with a high level of customer appreciation resulting in long lasting relation and large amount of referral work through technological breakthrough and innovative concepts. A large number of our Indian, Overseas and NRI Clients have appreciated our expertise for excellence which speaks volumes about our commitment and dedication to every client's success.



We bring deep, functional expertise, but are known for our holistic perspective: we capture value across boundaries and between the silos of any organization. We have proven a multiplier effect from optimizing the sum of the parts, not just the individual pieces. We actively encourage a culture of innovation, which facilitates the development of new technologies and ensures a high quality product.





#### What do we offer?

- Project Identification
- Detailed Project Reports/Pre-feasibility Reports
- Market Research Reports
- O Business Plan
- Technology Books and Directory
- Industry Trend
- Databases on CD-ROM
- Laboratory Testing Services
- Turnkey Project Consultancy/Solutions
- Entrepreneur India (An Industrial Monthly Journal)



#### How are we different?

- We have two decades long experience in project consultancy and market research field
- We empower our customers with the prerequisite know-how to take sound business decisions
- We help catalyze business growth by providing distinctive and profound market analysis
- We serve a wide array of customers, from individual entrepreneurs to Corporations and Foreign Investors
- We use authentic & reliable sources to ensure business precision



## Our Approach

#### Requirement collection



**Economic feasibility study of the Project** 

Market potential survey/research

**Report Compilation** 



#### Contact us

#### NIIR PROJECT CONSULTANCY SERVICES

106-E, Kamla Nagar, Opp. Spark Mall,

New Delhi-110007, India.

Email: <u>npcs.ei@gmail.com</u>, <u>info@entrepreneurindia.co</u>

Tel: +91-11-23843955, 23845654, 23845886, 8800733955

Mobile: +91-9811043595

Fax: +91-11-23845886

Website: www.entrepreneurindia.co, www.niir.org

Take a look at NIIR PROJECT CONSULTANCY SERVICES on #StreetView

https://goo.gl/VstWkd



## Follow us



https://www.linkedin.com/company/niir-project-consultancy-services



https://www.facebook.com/NIIR.ORG



>https://www.youtube.com/user/NIIRproject



>https://plus.google.com/+EntrepreneurIndiaNewDelhi



https://twitter.com/npcs\_in



https://www.pinterest.com/npcsindia/





For more information, visit us at:

<a href="https://www.niir.org">www.niir.org</a>
<a href="https://www.entrepreneurindia.co">www.entrepreneurindia.co</a>

