





Sandwich Panel




Manufacturing Business



#### Introduction

Sandwich panels (sometimes referred to as composite panels or structural insulating panels (SIP) consist of two layers of a rigid material bonded to either side of a lightweight core. The three components act together as a composite; that is, the combination of the characteristics of the components results in better performance than would be possible if they were acting alone.





#### **Features:**

- High thermal efficiency
- High strength to weight ratio
- Available in length upto 6 Mtrs.
- Thickness range of 40 to 150 mm
- Specially designed camlock type system for airtightness
- Lightweight and easy to assemble
- Relocatable-modular design
- Maintenance free





It is an aesthetic material used for surface cladding. They are seperated as roof, facade and cold room panels. Sandwich panel systems include the panels themselves, the joints between them, fixings (often concealed) and a support system.



#### **Market Outlook**

This sandwich setup allows achieving mechanical performance with minimum weight. The most used materials for cores are polystyrene, polyurethane, phenolic aldehyde, mineral wool. Steel sandwich panel is generally used in constructions of roof, and wall.

A sandwich panel consists of a core/insulating material of low density sandwiched between two layers of metal, bonded under pressure. The sandwich panel market is expected to witness a high growth rate during the forecast period, 2018 to 2023. The major end-user industries of sandwich panel market include industrial buildings, commercial buildings, cold storage facilities, warehouses, amongst others. Sandwich panels provide a quite level of thermal, sound, water insulation, and also prevents moisture condensation.



The global sandwich panels market is predicted to exhibit a 7.04% CAGR from 2018 to 2023 (forecast period) owing to the high demand among real estate developers. Rise in infrastructural projects in developed and developing economies are likely to accelerate the market demand during the forecast period. Furthermore, the construction of special economic zones and commercial buildings owing to rapid industrialization is likely to augment the market size in the coming years.

Buildings & construction is one of the major end-user industries driving the growth of sandwich panel market. With rapid industrialization in the emerging economies, the need for less time-consuming construction solutions is growing which in turn increases the demand for sandwich panels.



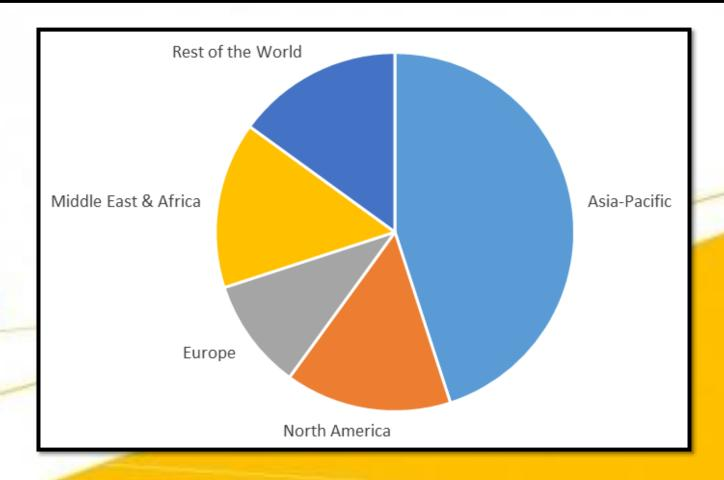
Due to their easy installation property, sandwich panels are costeffective and inexpensive when compared to other wall assemblies. The average growth in the global construction spending has been recorded at 8.1% in the last five years.

Increasing awareness about the energy efficient buildings, improvement in thermal performance of sandwich panels and implementation of stringent energy conservation regulations are expected to be the major drivers for the growth of sandwich panel market during the forecast period.

Increasing adoption of the sandwich panels for residential, commercial, and infrastructure development is expected to boost the market in the coming years.



# Sandwich Panel Market: Market Share by Region (%), Global, 2017





By type, the global market is segmented into glass wool, rock wool, polyurethane (PR)/polyisocyanurate (PIR) sandwich panels, expanded polystyrene (EPS) sandwich panels, and others. Major market applications include residential buildings, commercial buildings, industrial buildings, and cold storage.

Rise in infrastructural projects in developed and developing economies are likely to accelerate the market demand during the forecast period. Furthermore, the construction of special economic zones and commercial buildings owing to rapid industrialization is likely to augment the market size in the coming years.





Sandwich panels in India have been showing strong growth mainly in telecom shelters, cold chain and industrial buildings.

In the Europe, Africa, Middle East (EAME) region, the market for polyurethane- cored sandwich panels has been growing rapidly over the last years and is currently estimated to be 130 million per annum.





# **Machinery Photographs**














PROJECT AT A GLANCE							`in lacs)
COST O	F PROJE	CT		MEANS	OF FINAN	ICE	
<b>Particulars</b>	Existing	Proposed	Total	Particulars	Existing	<b>Proposed</b>	Total
Land & Site Development	_	_			_	_	
Exp.	0.00	145.00	145.00	Capital	0.00	2107.98	2107.98
Buildings	0.00	126.80	126.80	Share Premium	0.00	0.00	0.00
Plant & Machineries	0.00	7081.00	7081.00	Other Type Share Capital	0.00	0.00	0.00
Motor Vehicles	0.00	8.00	8.00	Reserves & Surplus	0.00	0.00	0.00
Office Automation Equipments	0.00	53.00	53.00	Cash Subsidy	0.00	0.00	0.00
Technical Knowhow Fees & Exp.	0.00	35.00	35.00	Internal Cash Accruals	0.00	0.00	0.00
Franchise & Other Deposits	0.00	0.00	0.00	Long/Medium Term Borrowings	0.00	6323.93	6323.93
Preliminary& Pre-operative Exp	0.00	5.00		Debentures / Bonds	0.00	0.00	0.00
Provision for Contingencies	0.00	524.00	524.00	Unsecured Loans/Deposits	0.00	0.00	0.00
Margin Money - Working Capital	0.00	454.11	454.11				
TOTAL	0.00	8431.91	8431.91	TOTAL	0.00	8431.91	8431.91



Year	Annualised		Book Value	Debt	Divid end	Retained Earnings		Payou t	ayou Probab t le Market Price		Yield Price/ Book Value
					Per					No.of	
	EPS	CEPS	Per S	Share	Share	Per S	Per Share			Times	
	`	`	`	`	`	%	`	%	`		%
1-											
2	5.22	10.73	15.22	24.00	0.00	100.00	5.22	0.00	5.22	1.00	0.00
2-3	7.45	12.15	22.67	18.00	0.00	100.00	7.45	0.00	7.45	1.00	0.00
3-4	9.77	13.77	32.44	12.00	0.00	100.00	9.77	0.00	9.77	1.00	0.00
4-5	12.11	15.51	44.55	6.00	0.00	100.00	12.11	0.00	12.11	1.00	0.00
5-6	14.43	17.33	58.98	0.00	0.00	100.00	14.43	0.00	14.43	1.00	0.00



														A
Year	D. S. C. R.		<b>.</b>	-	Equity as- Equity	Net	n on		Profita	ability R	latio		Assets Turnov er Ratio	
	Individ ual		it Overa II					GPM	PBT	PAT	Net Contri bution			
	(Nun	nber of tir	mes)	`	nber of nes)	%	%	%	%	%		%		
Initia I				3.00	3.00									
1- 2	1.51	1.51		1.58	1.58	2.56		9.02%	5.20%	4.40%		18.60 %	2.19	1.04
2-3	1.71	1.61		0.79	0.79	1.55		10.55 %	7.62%	5.39%		18.56 %	2.39	1.30
3-4	1.98	1.72	2.00	0.37	0.37	0.98		11.59 %	9.36%	6.19%		18.56 %	2.47	1.58
4-5	2.33	1.85		0.13	0.13	0.63		12.31 %	10.62%	6.82%		18.56 %	2.45	1.86
5-6	2.76	2.00		0.00	0.00	0.42		12.81 %	11.55%	7.31%		18.56 %	2.36	2.69



#### **BEP**

BEP - Maximum Utilisation Year	

29.83%

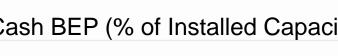
37.74%

27.37%

10.556

2 Years 3 Months

BEP -	Maxi	mum	Utilis	atior	n Year	•		
			_		_			





Total BEP (% of Installed Capacity)

Internal Rate of Return .. (In %age)

Payback Period of the Project is (In Years)

Fixed Assets Coverage Ratio (No. of times)

IRR, PAYBACK and FACR

www.entrepreneurindia.co

#### Major Queries/Questions Answered in the Report?

- 1. What is Discontinuous Sandwich Panel Manufacturing industry?
- 2. How has the Discontinuous Sandwich Panel Manufacturing industry performed so far and how will it perform in the coming years?
- 3. What is the Project Feasibility of Discontinuous Sandwich Panel Manufacturing Plant?
- 4. What are the requirements of Working Capital for setting up Discontinuous Sandwich Panel Manufacturing plant?



- 5. What is the structure of the Discontinuous Sandwich Panel Manufacturing Business and who are the key/major players?
- 6. What is the total project cost for setting up Discontinuous Sandwich Panel Manufacturing Business?
- 7. What are the operating costs for setting up Discontinuous Sandwich Panel Manufacturing plant?
- 8. What are the machinery and equipment requirements for setting up Discontinuous Sandwich Panel Manufacturing plant?



- 9. Who are the Suppliers and Manufacturers of Plant & Machinery for setting up Discontinuous Sandwich Panel Manufacturing plant?
- 10. What are the requirements of raw material for setting up Discontinuous Sandwich Panel Manufacturing plant?
- 11. Who are the Suppliers and Manufacturers of Raw materials for setting up Discontinuous Sandwich Panel Manufacturing Business?
- 12. What is the Manufacturing Process of Discontinuous Sandwich Panel?



- 13. What is the total size of land required for setting up Discontinuous Sandwich Panel Manufacturing plant?
- 14. What will be the income and expenditures for Discontinuous Sandwich Panel Manufacturing Business?
- 15. What are the Projected Balance Sheets of Discontinuous Sandwich Panel Manufacturing plant?
- 16. What are the requirement of utilities and overheads for setting up Discontinuous Sandwich Panel Manufacturing plant?
- 17. What is the Built up Area Requirement and cost for setting up Discontinuous Sandwich Panel Manufacturing Business?



- 18. What are the Personnel (Manpower) Requirements for setting up Discontinuous Sandwich Panel Manufacturing Business?
- 19. What are Statistics of Import & Export for Discontinuous Sandwich Panel?
- 20. What is the time required to break-even of Discontinuous Sandwich Panel Manufacturing Business?
- 21. What is the Break-Even Analysis of Discontinuous Sandwich Panel Manufacturing plant?
- 22. What are the Project financials of Discontinuous Sandwich Panel Manufacturing Business?



- 23. What are the Profitability Ratios of Discontinuous Sandwich Panel Manufacturing Project?
- 24. What is the Sensitivity Analysis-Price/Volume of Discontinuous Sandwich Panel Manufacturing plant?
- 25. What are the Projected Pay-Back Period and IRR of Discontinuous Sandwich Panel Manufacturing plant?
- 26. What is the Process Flow Sheet Diagram of Discontinuous Sandwich Panel Manufacturing project?



- 27. What are the Market Opportunities for setting up Discontinuous Sandwich Panel Manufacturing plant?
- 28. What is the Market Study and Assessment for setting up Discontinuous Sandwich Panel Manufacturing Business?
- 29. What is the Plant Layout for setting up Discontinuous Sandwich Panel Manufacturing Business?



# Table of Contents of the Project Report



1.	PROJECT LOCATION
1.1.	DISTRICT PROFILE & GEOTECHNICAL SITE CHARACTERIZATION
1.1.1.	. General
1.1.2.	. Geography
1.1.3.	. Divisions
1.1.4.	Land Use Pattern and Agriculture
1.1.5.	. Minerals
1.1.6.	. Map
1.1.7.	. Demographics
1.1.8.	. Topography
1.1.9.	. Irrigation Practices & Cropping Pattern
1.1.10	J
1.1.1	1. Rainfall and Climate
1.1.12	2. Geomorphology & Soil Types
1.1.13	3. Ground Water Resources
1.1.14	4. Temperature and Humidity
1.1.1	5. Transport
2.	INTRODUCTION
3.	DIMENSIONS AND CHARACTERISTICS
4.	USES AND APPLICATION
4.1.	BENEFITS



#### **5**. **PROPERTIES** 5.1. PROPERTIES OF DISCONTINUOUS PANELS 5.2. UNIOUE FEATURES PRODUCT DESCRIPTION 6. 6 1 SANDWICH PANELS 6.1.1. Wall Sandwich Panels - PUR / PIR 6.1.2. Wall Sandwich Panel PU 6.1.3. Cold Storage Panel PU Wall Sandwich Panels - EPS 6.1.4. 6.1.5. Wall sandwich panels – MW 6.1.6. Roof Sandwich Panels - PUR / PIR 6.1.7. Roof Sandwich Panel PU 6.1.8. Roof Sandwich Panels - EPS 6.1.9. Roof Sandwich Panels - MW GI Panel 6.1.10. 6.1.11. GIC Panel **7**. GENERAL DESCRIPTION 7.1. **EXTERNAL CHARACTERISTICS**

- 7.2. STAINLESS STEEL SHEET
- 7.3. CORE

#### 8. **BIS SPECIFICATION**

8.1. IS: 11649 (PART 2) – 1986 SPECIFICATION FOR ALUMINIUM HONEY COMB SANDWICH PANELS FOR CIVIL AIRCRAFT FLOORS PART 2 METHODS OF TESTS



8.2. IS: 12436 – 1988 SPECIFICATION FOR PREFORMED RIGID POLYURETHANE (PUR)
AND POLYISOCYANURATE (PIR) FOAMS FOR THERMAL INSULATION
8.3. IS: 14164 – 2008 INDUSTRIAL APPLICATION AND FINISHING'S OF THERMAL

MATERIALS AT TEMPERATURES ABOVE -80°C AND UP TO 750°C - CODE

OF PRACTICE (FIRST REVISION)

#### 9. MARKET SURVEY

INSULATION

- 9.1. GLOBAL SANDWICH PANEL MARKET
- 9.2. INDUSTRY SEGMENTS
- 9.3. GLOBAL COMPETITIVE ANALYSIS
- 9.4. DRIVERS FOR GROWTH
- 9.5. FIRE REQUIREMENTS
- 9.6. BLOWING AGENT CHOICE
- 9.7. INDIAN SANDWICH PANEL MARKET
- 9.8. FUTURE OUTLOOK FOR SANDWICH PANELS

#### 10. EXPORT & IMPORT: STATISTICS DATA OF INDIA

- 10.1. EXPORT: STATISTICS DATA OF SANDWICH PANELS
- 10.2. IMPORT: STATISTICS DATA OF SANDWICH PANELS

#### 11. RAW MATERIAL DETAILS

- 11.1. LIST OF WIDELY USED TYPES OF FACE PLATE MATERIALS
- 11.2. THE COMMERCIALLY AVAILABLE FACE PLATE COMPOSITE MATERIAL SYSTEMS
- 11.3. NON-EXCLUSIVE LIST OF WIDELY USED TYPES OF CORE MATERIALS
- 11.4. THE COMMERCIALLY AVAILABLE SANDWICH CORE MATERIALS
- 11.5. LIST OF WIDELY USED TYPES OF STRUCTURAL ADHESIVES



<b>12.</b> 12.1. 12.2.	MANUFACTURING PROCESS THE TECHNICAL MEASURE MAINLY INVOLVES MANUFACTURING SAFETY PRECAUTIONS
13.	PROCESS FLOW DIAGRAM
14.1. 14.2. 14.3. 14.4. 14.5.	PLANT AND MACHINERY DETAILS  QUICK DETAILS  PACKAGING & DELIVERY  PRODUCT DESCRIPTION  PRODUCTS SPECIFICATION  PRODUCTION PROCEDURE OVERVIEW
15.	SUPPLIERS OF PLANT & MACHINERY
16.	SUPPLIERS OF RAW MATERIAL
17. 17.1. 17.2. 17.3.	PHOTOGRAPHS/IMAGES FOR REFERENCE PRODUCT PHOTOGRAPHS MACHINERY PHOTOGRAPHS RAW MATERIAL PHOTOGRAPHS



**PLANT LAYOUT** 

**18.** 

# **Project Financials**

•	Project at a Glance	Annexure
•	Assumptions for Profitability workings	1
•	Plant Economics	2
•	Production Schedule	3
•	Land & Building	4
	Factory Land & Building	
	Site Development Expenses	



•	Plant & Machinery
•	Other Fixed Assets6 Furniture & Fixtures
	Pre-operative and Preliminary Expenses
	Technical Knowhow
	Provision of Contingencies
•	Working Capital Requirement Per Month7
	Raw Material
	Packing Material
	Lab & ETP Chemical Cost
	Consumable Store



•	Overheads Required Per Month and Per Annum
•	Salary and Wages9
•	Turnover Per Annum10
•	Share Capital11
	Equity Capital  Preference Share Capital



- Annexure 1 :: Cost of Project and Means of Finance
- Annexure 2 :: Profitability and Net Cash Accruals
- Revenue/Income/Realisation
- Expenses/Cost of Products/Services/Items
- Gross Profit
- Financial Charges
- Total Cost of Sales
- Net Profit After Taxes
- Net Cash Accruals



- Annexure 3 :: Assessment of Working Capital requirements
- Current Assets
- Gross Working Capital
- Current Liabilities
- Net Working Capital
- Working Note for Calculation of Work-in-process
- Annexure 4 :: Sources and Disposition of Funds



- Annexure 5 :: Projected Balance Sheets
- ROI (Average of Fixed Assets)
- RONW (Average of Share Capital)
- ROI (Average of Total Assets)
- Annexure 6 :: Profitability Ratios
- D.S.C.R
- Earnings Per Share (EPS)
- Debt Equity Ratio



• Annexure 7 :: Break-Even Analysis

- Variable Cost & Expenses
- Semi-Variable/Semi-Fixed Expenses
- Profit Volume Ratio (PVR)
- Fixed Expenses / Cost
- B.E.P



• Annexure 8 to 11 :: Sensitivity Analysis-Price/Volume

- Resultant N.P.B.T
- Resultant D.S.C.R
- Resultant PV Ratio
- Resultant DER
- Resultant ROI
- Resultant BEP



- Annexure 12 :: Shareholding Pattern and Stake Status
- Equity Capital
- Preference Share Capital
- Annexure 13 :: Quantitative Details-Output/Sales/Stocks
- Determined Capacity P.A of Products/Services
- Achievable Efficiency/Yield % of Products/Services/Items
- Net Usable Load/Capacity of Products/Services/Items
- Expected Sales/ Revenue/ Income of Products/ Services/
   Items



• Annexure 14 :: Product wise Domestic Sales

Realisation

• Annexure 15 :: Total Raw Material Cost

• Annexure 16 :: Raw Material Cost per unit

• Annexure 17 :: Total Lab & ETP Chemical Cost

• Annexure 18 :: Consumables, Store etc.

• Annexure 19 :: Packing Material Cost

• Annexure 20 :: Packing Material Cost Per Unit



• Annexure 21 ::	<b>Employees Expenses</b>
------------------	---------------------------

- Annexure 22 :: Fuel Expenses
- Annexure 23 :: Power/Electricity Expenses
- Annexure 24 :: Royalty & Other Charges
- Annexure 25 :: Repairs & Maintenance Expenses
- Annexure 26 :: Other Manufacturing Expenses
- Annexure 27 :: Administration Expenses
- Annexure 28 :: Selling Expenses



- Annexure 29 :: Depreciation Charges as per Books (Total)
- Annexure 30 :: Depreciation Charges as per Books (P & M)
- Annexure 31 :: Depreciation Charges as per IT Act WDV (Total)
- Annexure 32 :: Depreciation Charges as per IT Act WDV (P & M)
- Annexure 33 :: Interest and Repayment Term Loans
- Annexure 34 :: Tax on Profits
- Annexure 35 :: Projected Pay-Back Period and IRR



# Reasons for Buying our Report:

- This report helps you to identify a profitable project for investing or diversifying into by throwing light to crucial areas like industry size, market potential of the product and reasons for investing in the product
- This report provides vital information on the product like it's characteristics and segmentation
- This report helps you market and place the product correctly by identifying the target customer group of the product



- This report helps you understand the viability of the project by disclosing details like machinery required, project costs and snapshot of other project financials
- The report provides a glimpse of government regulations applicable on the industry
- The report provides forecasts of key parameters which helps to anticipate the industry performance and make sound business decisions



# **Our Approach:**

- Our research reports broadly cover Indian markets, present analysis,
   outlook and forecast for a period of five years.
- The market forecasts are developed on the basis of secondary research and are cross-validated through interactions with the industry players
- We use reliable sources of information and databases. And information from such sources is processed by us and included in the report



#### Scope of the Report

The report titled "Market Survey cum Detailed Techno Economic Feasibility Report on Discontinuous Sandwich Panel." provides an insight into Discontinuous Sandwich Panel market in India with focus on uses and applications, Manufacturing Process, Process Flow Sheets, Plant Layout and Project Financials of Discontinuous Sandwich Panel project. The report assesses the market sizing and growth of the Indian Discontinuous Sandwich Panel Industry. While expanding a current business or while venturing into new business, entrepreneurs are often faced with the dilemma of zeroing in on a suitable product/line. And before diversifying/venturing into any product, they wish to study the following aspects of the identified product:



- Good Present/Future Demand
- Export-Import Market Potential
- Raw Material & Manpower Availability
- Project Costs and Payback Period

We at NPCS, through our reliable expertise in the project consultancy and market research field, have demystified the situation by putting forward the emerging business opportunity in the Discontinuous Sandwich Panel sector in India along with its business prospects. Through this report we have identified Discontinuous Sandwich Panel project as a lucrative investment avenue.



## **Tags**

#Production of Discontinuous Sandwich Panel, #Sandwich Panel Production, #Discontinuous PU Sandwich Panel Production, #Insulated Sandwich Panels, How to make Sandwich Panel, #Sandwich\_Panel\_Manufacturing, Sandwich Panel Manufacturing Process, Discontinuous Sandwich Panel Manufacturing Process, Discontinuous Production of Sandwich Panels, Discontinuous Sandwich Panel Production, #Discontinuous PU Sandwich Panel Plant, Sandwich Panel Plant, Project Report on Discontinuous Sandwich Panel Production, #Project Report on Sandwich Panel Manufacturing Industry, Detailed Project on Sandwich Panel Manufacturing, Project Report on Discontinuous Sandwich Panel Production, #Pre Investment Feasibility Study on Discontinuous PU Sandwich Panel Production, #Techno\_Economic\_feasibility\_study\_on\_Sandwich\_Panel\_Manufacturing, #Feasibility\_Report\_on\_Discontinuous\_Sandwich\_Panel\_Production, Free Project on Discontinuous Sandwich Panel Production, Project profile on Discontinuous Sandwich Panel Production, #Download\_Free\_Project\_Profile\_on\_Sandwich\_Panel\_Manufacturing, Sandwich Panel Manufacture, Sandwich Panel, Sandwich Panels Manufacturing, Start Commercial Production of Sandwich Panels



Niir Project Consultancy Services (NPCS)
can provide Detailed Project Report on
Discontinuous Sandwich Panel
Production.

Sandwich Panel Manufacturing
Business

# See more

https://goo.gl/a8KJmd



# Visit us at

www.entrepreneurindia.co



www.entrepreneurindia.co

# Take a look at Niir Project Consultancy Services on #Street View

https://goo.gl/VstWkd

Locate us on Google Maps

https://goo.gl/maps/BKkUtq9gevT2



### **OUR CLIENTS**

Our inexhaustible Client list includes public-sector companies, Corporate Houses, Government undertaking, individual entrepreneurs, NRI, Foreign investors, non-profit organizations and educational institutions from all parts of the World. The list is just a glimpse of our esteemed & satisfied Clients.

Click here to take a look <a href="https://goo.gl/G3ICjV">https://goo.gl/G3ICjV</a>



# Free Instant Online Project Identification and Selection Service

Our Team has simplified the process for you by providing a "Free Instant Online Project Identification & Selection" search facility to identify projects based on multiple search parameters related to project costs namely: Plant & Machinery Cost, Total Capital Investment, Cost of the project, Rate of Return% (ROR) and Break Even Point % (BEP). You can sort the projects on the basis of mentioned pointers and identify a suitable project matching your investment requisites......Read more



# Download Complete List of Project

## Reports:

#### Detailed Project Reports

NPCS is manned by engineers, planners, specialists, financial experts, economic analysts and design specialists with extensive experience in the related industries.

Our Market Survey cum Detailed Techno Economic Feasibility Report provides an insight of market in India. The report assesses the market sizing and growth of the Industry. While expanding a current business or while venturing into new business, entrepreneurs are often faced with the dilemma of zeroing in on a suitable product/line.



And before diversifying/venturing into any product, they wish to study the following aspects of the identified product:

- Good Present/Future Demand
- Export-Import Market Potential
- Raw Material & Manpower Availability
- Project Costs and Payback Period

The detailed project report covers all aspect of business, from analyzing the market, confirming availability of various necessities such as Manufacturing Plant, Detailed Project Report, Profile, Business Plan, Industry Trends, Market Research, Survey, Manufacturing Process, Machinery, Raw Materials, Feasibility Study, Investment Opportunities, Cost and Revenue, Plant Economics, Production Schedule,



Working Capital Requirement, uses and applications, Plant Layout, Project Financials, Process Flow Sheet, Cost of Project, Projected Balance Sheets, Profitability Ratios, Break Even Analysis. The DPR (Detailed Project Report) is formulated by highly accomplished and experienced consultants and the market research and analysis are supported by a panel of experts and digitalized data bank.

We at NPCS, through our reliable expertise in the project consultancy and market research field, have demystified the situation by putting forward the emerging business opportunity in India along with its business prospects......Read more



# Contact us

#### NIIR PROJECT CONSULTANCY SERVICES

106-E, Kamla Nagar, Opp. Spark Mall,

New Delhi-110007, India.

Email: <u>npcs.ei@gmail.com</u>, <u>info@entrepreneurindia.co</u>

Tel: +91-11-23843955, 23845654, 23845886, 8800733955

Mobile: +91-9811043595

Fax: +91-11-23845886

Website: www.entrepreneurindia.co, www.niir.org

Take a look at NIIR PROJECT CONSULTANCY SERVICES on #StreetView

https://goo.gl/VstWkd



# NIIR PROJECT CONSULTANCY SERVICES

An ISO 9001:2015 Company



#### Who are we?

- One of the leading reliable names in industrial world for providing the most comprehensive technical consulting services
- We adopt a systematic approach to provide the strong fundamental support needed for the effective delivery of services to our Clients' in India & abroad



We at NPCS want to grow with you by providing solutions scale to suit your new operations and help you reduce risk and give a high return on application investments. We have successfully achieved top-notch quality standards with a high level of customer appreciation resulting in long lasting relation and large amount of referral work through technological breakthrough and innovative concepts. A large number of our Indian, Overseas and NRI Clients have appreciated our expertise for excellence which speaks volumes about our commitment and dedication to every client's success.



We bring deep, functional expertise, but are known for our holistic perspective: we capture value across boundaries and between the silos of any organization. We have proven a multiplier effect from optimizing the sum of the parts, not just the individual pieces. We actively encourage a culture of innovation, which facilitates the development of new technologies and ensures a high quality product.



#### What do we offer?

- Project Identification
- Detailed Project Reports/Pre-feasibility Reports
- Market Research Reports
- Business Plan
- Technology Books and Directory
- O Industry Trend
- Databases on CD-ROM
- Laboratory Testing Services
- Turnkey Project Consultancy/Solutions
- Entrepreneur India (An Industrial Monthly Journal)



#### How are we different?

- We have two decades long experience in project consultancy and market research field
- We empower our customers with the prerequisite know-how to take sound business decisions
- We help catalyze business growth by providing distinctive and profound market analysis
- We serve a wide array of customers, from individual entrepreneurs to Corporations and Foreign Investors
- We use authentic & reliable sources to ensure business precision



# Our Approach

Requirement collection

Thorough analysis of the project

**Economic feasibility study of the Project** 

Market potential survey/research

**Report Compilation** 



## Contact us

#### NIIR PROJECT CONSULTANCY SERVICES

106-E, Kamla Nagar, Opp. Spark Mall,

New Delhi-110007, India.

Email: <u>npcs.ei@gmail.com</u>, <u>info@entrepreneurindia.co</u>

Tel: +91-11-23843955, 23845654, 23845886, 8800733955

Mobile: +91-9811043595

Fax: +91-11-23845886

Website: www.entrepreneurindia.co, www.niir.org

Take a look at NIIR PROJECT CONSULTANCY SERVICES on #StreetView

https://goo.gl/VstWkd



# Follow us



https://www.linkedin.com/company/niir-project-consultancy-services



>https://www.facebook.com/NIIR.ORG



**▶**<u>https://www.youtube.com/user/NIIRproject</u>



>https://plus.google.com/+EntrepreneurIndiaNewDelhi



https://twitter.com/npcs\_in



https://www.pinterest.com/npcsindia/





For more information, visit us at:

<a href="https://www.niir.org">www.niir.org</a>
<a href="https://www.entrepreneurindia.co">www.entrepreneurindia.co</a>

