Mackintosh Sheets (Hospital Rubber Sheet) and Surgical Hand Gloves Manufacturing Business.

Production of Medical Gloves and Surgical Mackintosh Rubber Sheet









Introduction

Medical gloves help in protecting patients and physicians from crosscontamination during medical examinations. These products are made up of polymers including latex, rubber, neoprene and vinyl.

Medical gloves are a hand protection equipment, worn on the hands to prevent cross contamination between doctor or caregiver and patient during surgical procedures, medical examinations, and chemotherapy.





Medical gloves are playing an important role in healthcare sector to prevent transmission of microorganism from the patient to the healthcare worker. Moreover, this growth is also driven by the growing awareness of hygiene in hospitals and pharmaceutical industries, thus allowing a barrier to protect from several infectious diseases.

Medical gloves are an important everyday product for all medical professionals working in the healthcare environment. The gloves not only protect them but also create a safety zone in the working environment. They are available in a variety of different materials, including nitrile rubber, latex, neoprene, and vinyl. Medical gloves function as mechanical barriers that help to reduce transmission of pathogens and body fluids from patients to healthcare personnel.



Medical gloves are disposable gloves used during medical procedures, such as diagnosis, surgery and handling of chemotherapy agents. Disposable gloves are recommended in medical application to reduce the risk of contamination with blood and other body fluids.





Mackintosh Sheets (Hospital Rubber Sheet)


Mackintosh sheeting that is also known as Hospital Rubber Cloth. Hospital Rubber Sheet are highly demanded in many parts of the world. These sheets are designed as per industrial standards and specifications. The sheeting has high breaking and tearing strength. They are commonly used in hospital beds for protection of mattresses. Light and easily portable, pliable/supple and soft for skin contact.






Benefits:

- Comes handy where some water, blood and human excrete spills.
- Water proofness property prevents percolation of any fluids and protects mattress from occupant's waste products.
- Extends the life of the underlying mattress
- Most effective when used on the upper part of the mattress
- Provides protection to the individual sleeping on the mattress from allergens and irritants like dust mites, bed bugs etc.





Today's best healthcare facilities are taking further steps in providing maximum comfort and protection for their patient's hospital stay. The maintenance of mattress in a healthcare environment is extremely import. Mackintosh Sheeting (hospital rubber Sheet) are offers comfort durability and protection to contamination and infections. Hospital Rubber Cloth is manufactured from eco-friendly raw materials with rubber blend compounds laminated from both side.





Market Outlook

The global medical gloves market is expected to witness a CAGR of 6.4% and is projected to reach USD 7.72 billion by 2024. This growth is attributed to the growing number of hospitals and pharmaceutical in developing countries and increasing incidences of pandemic diseases. Moreover, advancement in gloves technology and rising awareness regarding hygiene is further boosting the market growth.

Medical gloves play a key role in the multi-trillion dollar global healthcare market. Latex Surgical Gloves are highly flexible and comfortable to wear. Over the years, the demand for our Latex Surgical Gloves has increased consistently in the national market. Latex surgical gloves are made from natural rubber latex which provide excellent tactile sensitivity and comfort.



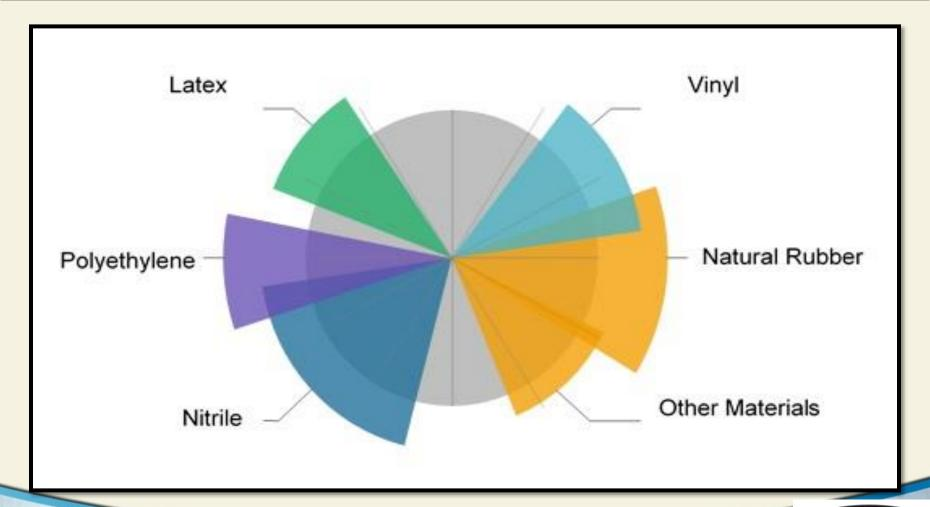
Latex material is known to have very high elasticity meaning the gloves can stretch well to allow easy donning.

The Indian market for medical gloves is still evolving. While the global market is growing at a compound annual growth rate (CAGR) of two per cent, the Indian market is at seven per cent growth. Every day there is a new hospital or nursing home popping up in India, so the demand for medical gloves is expected to increase. The market size therefore only for surgical gloves in India is Rs. 300 crore.





Global Disposable Gloves Market Value (US\$ Mn), by Material, 2017





Some of the factors driving the growth of the global disposable gloves market are increasing awareness about hand hygiene and patient safety among healthcare providers and patients, increasing incidences of infectious diseases, high healthcare expenditure, and increasing patient compliance for surgical treatment. However, low healthcare access in the remote areas of developing countries is the factor restraining the growth of the global disposable gloves market to some extent.

Emergence of health threats and rise in health care awareness among people across the globe has resulted in the implementation of higher standards and regulations for the health care industry by various governments.



As a result, the demand for disposable gloves has increased in recent years. The demand for better health care services is likely to increase significantly in the near future, due to a rise in population, improving income levels, and better education standards across developing economies. This, in turn, is anticipated to drive demand for disposable gloves during the forecast period.

Some of the key players operating in disposable gloves market include Ansell Healthcare Products LLC, Adventa Berhad, Cardinal Health, Inc., Dynarex Corporation, Kossan Rubber Industries Bhd., Hartalega Holdings Berhad, MRK Healthcare Private Limited, Rubberex Corporation Bhd., Semperit AG Holding, Shield Scientific B.V., Supermax Corporation Berhad and Top Glove Corporation Bhd.



Machinery Photographs




Ball Mill



Oven





Mixer



Inspection Conveyor



www.entrepreneurindia.co

PROJECT AT A GLANCE						(`in lacs)
							1
COST O	F PROJE	CT		MEANS	OF FINAN	NCE	
						Propose	
Particulars	Existing	Proposed	Total	Particulars	Existing	d	Total
Land & Site							
Development Exp.	0.00	0.00	0.00	0 Capital	0.00	18.78	18.78
Buildings	0.00	0.00	0.00	OShare Premium	0.00	0.00	0.00
				Other Type Share			
Plant & Machineries	0.00	38.50	38.50	0 Capital	0.00	0.00	0.00
Motor Vehicles	0.00	8.00	8.00	OReserves & Surplus	0.00	0.00	0.00
Office Automation							
Equipments	0.00	9.50	9.50	OCash Subsidy	0.00	0.00	0.00
Technical Knowhow							
Fees & Exp.	0.00	3.00	3.00	OInternal Cash Accruals	o.00	0.00	0.00
Franchise & Other				Long/Medium Term			
Deposits	0.00	0.00	0.00	0 Borrowings	0.00	56.33	56.33
Preliminary& Pre-							
operative Exp	0.00	1.00	1.00	Debentures / Bonds	0.00	0.00	0.00
Provision for				Unsecured			
Contingencies	0.00	3.50	3.50	OLoans/Deposits	0.00	0.00	0.00
Margin Money - Working	-						
Capital	0.00						
TOTAL	0.00	75.11	75.11	1 TOTAL	0.00	75.11	75.11

Yea r	Annualised		Boo k Valu e				ined ings	_		P/E Rati o	Yield Price/ Book Value
					Per					No.of	
	EPS	CEPS	Per S	Share	Share	Per S	Share			Time	
	•	•	•	•	•	%	•	%	•	S	%
			12.9			100.					
1-2	2.92	7.72	2	24.00	0.00	00	2.92	0.00	2.92	1.00	0.00
2-			19.8			100.					
3	6.94	11.06	6	18.00	0.00	00	6.94	0.00	6.94	1.00	0.00
3-			30.5			100.	10.7				
4	10.73	14.26	9	12.00	0.00	00	3	0.00	10.73	1.00	0.00
			44.7			100.	14.1				
4-5	14.17	17.21	6	6.00	0.00	00	7	0.00	14.17	1.00	0.00
			61.9			100.	17.2				
5-6	17.21	19.83	7	0.00	0.00	00	1	0.00	17.21	1.00	0.00



Year	D). S. C. R) •	-	Equity as- Equity	Net Wort	n on		Profita	ability :	Ratio		Assets Turno ver Ratio	Curre nt Ratio
	Individ ual	Cumula tive	Overa 11					GPM	PBT	PAT	Net Contri butio n	P/V Ratio		
				(Num	ber of									
	(Num	nber of ti	mes)	tim	nes)	%	%	%	%	%		%		
Initi al				3.00	3.00									
1-				3.00	3.00						120 6	55.87		
2	1.18	1.18		1.86	1.86	3.21		8.69%	2.32%	2.21%		%	2.50	1.08
								11.93			154.3	53.30		
2-3	1.59	1.38		0.91	0.91	1.92		%	6.52%	4.50%	4	%	2.72	1.27
								14.01			176.2	53.24		
3-4	2.05	1.58	2.02	0.39	0.39	1.14		%	9.34%	6.09%	1	%	2.75	1.53
								15.31			198.0	53.20		
4-5	2.56	1.80		0.13	0.13	0.70		%	11.19%	7.14%	8	%	2.64	1.84

16.04

12.34% 7.81%



2.47

2.64

219.9 53.17

%

2.02

0.00

0.00

0.45

5-6 3.14

\mathbf{T}	5 7
ĸ	н.Р
J.	

BEP - Maximum Utilisation Year	5
Cash BEP (% of Installed Capacity)	73.98%
Total BEP (% of Installed Capacity)	76.22%
IRR, PAYBACK and FACR	
Internal Rate of Return (In %age)	27.14%
	2 Years 4
Payback Period of the Project is (In Years)	Months

Fixed Assets Coverage Ratio (No. of times)



13.646

Major Queries/Questions Answered in the Report?

- 1. What is Surgical Hand Gloves and Mackintosh Sheets Manufacturing industry?
- 2. How has the Surgical Hand Gloves and Mackintosh Sheets Manufacturing industry performed so far and how will it perform in the coming years?
- 3. What is the Project Feasibility of Surgical Hand Gloves and Mackintosh Sheets Manufacturing Plant?
- 4. What are the requirements of Working Capital for setting up Surgical Hand Gloves and Mackintosh Sheets Manufacturing plant?



- 5. What is the structure of the Surgical Hand Gloves and Mackintosh Sheets Manufacturing Business and who are the key/major players?
- 6. What is the total project cost for setting up Surgical Hand Gloves and Mackintosh Sheets Manufacturing Business?
- 7. What are the operating costs for setting up Surgical Hand Gloves and Mackintosh Sheets Manufacturing plant?
- 8. What are the machinery and equipment requirements for setting up Surgical Hand Gloves and Mackintosh Sheets Manufacturing plant?



- 9. Who are the Suppliers and Manufacturers of Plant & Machinery for setting up Surgical Hand Gloves and Mackintosh Sheets Manufacturing plant?
- 10. What are the requirements of raw material for setting up Surgical Hand Gloves and Mackintosh Sheets Manufacturing plant?
- 11. Who are the Suppliers and Manufacturers of Raw materials for setting up Surgical Hand Gloves and Mackintosh Sheets Manufacturing Business?
- 12. What is the Manufacturing Process of Surgical Hand Gloves and Mackintosh Sheets?



- 13. What is the total size of land required for setting up Surgical Hand Gloves and Mackintosh Sheets Manufacturing plant?
- 14. What will be the income and expenditures for Surgical Hand Gloves and Mackintosh Sheets Manufacturing Business?
- 15. What are the Projected Balance Sheets of Surgical Hand Gloves and Mackintosh Sheets Manufacturing plant?
- 16. What are the requirement of utilities and overheads for setting up Surgical Hand Gloves and Mackintosh Sheets Manufacturing plant?
- 17. What is the Built up Area Requirement and cost for setting up Surgical Hand Gloves and Mackintosh Sheets Manufacturing Business?



- 18. What are the Personnel (Manpower) Requirements for setting up Surgical Hand Gloves and Mackintosh Sheets Manufacturing Business?
- 19. What are Statistics of Import & Export for Surgical Hand Gloves and Mackintosh Sheets?
- 20. What is the time required to break-even of Surgical Hand Gloves and Mackintosh Sheets Manufacturing Business?
- 21. What is the Break-Even Analysis of Surgical Hand Gloves and Mackintosh Sheets Manufacturing plant?
- 22. What are the Project financials of Surgical Hand Gloves and Mackintosh Sheets Manufacturing Business?



- 23. What are the Profitability Ratios of Surgical Hand Gloves and Mackintosh Sheets Manufacturing Project?
- 24. What is the Sensitivity Analysis-Price/Volume of Surgical Hand Gloves and Mackintosh Sheets Manufacturing plant?
- 25. What are the Projected Pay-Back Period and IRR of Surgical Hand Gloves and Mackintosh Sheets Manufacturing plant?
- 26. What is the Process Flow Sheet Diagram of Surgical Hand Gloves and Mackintosh Sheets Manufacturing project?



- 27. What are the Market Opportunities for setting up Surgical Hand Gloves and Mackintosh Sheets Manufacturing plant?
- 28. What is the Market Study and Assessment for setting up Surgical Hand Gloves and Mackintosh Sheets Manufacturing Business?
- 29. What is the Plant Layout for setting up Surgical Hand Gloves and Mackintosh Sheets Manufacturing Business?



Table of Contents of the Project Report



1. PROJECT LOCATION

- 1.1. CITY PROFILE & GEOTECHNICAL SITE CHARACTERIZATION
- 1.1.1. General
- 1.1.2. Physical Characteristics
- 1.1.3. Rainfall & Climate
- 1.1.4. Map
- 1.1.5. Culture & Festivals
- 1.1.6. Economy & Major Industries
- 1.1.7. Transportation & Communications

2. INTRODUCTION

- 2.1. SIZING
- 2.2. SURGICAL GLOVES SIZING CHART

3. PRODUCT DETAIL

- 3.1. SURGICAL HAND GLOVES
- 3.2. PRODUCT DESCRIPTION
- 3.3. FEATURES & SPECIFICATIONS
- 3.4. MACKINTOSH SHEET

4. COMPOSITION

5. BIS STANDARDS

- 5.1. IS: 4148 SURGICAL RUBBER GLOVES
- 5.2. IS: 13422 DISPOSABLE SURGICAL RUBBER GLOVES



5.3.	IS: 4135 HOSPITAL RUBBER SHEETING'S
5.4.	IS: 8164 HOSPITAL RUBBER SHEETING WITHOUT REINFORCING FABRIC
6.	MARKET SURVEY
6.1.	RUBBER GLOVES MARKET OPPORTUNITY
6.2.	NORTH AMERICA LEADS THE GLOBAL DISPOSABLE GLOVES MARKET
6.2.1.	Industry Insights
6.2.2.	Material Insights
6.2.3.	Product Insights
6.2.4.	End-Use Insights
6.2.5.	Regional Insights
6.2.6.	Disposable Gloves Market Share Insights
6.3.	REGIONAL TRENDS DRIVING GROWTH
6.4.	TOP PLAYERS
7.	EXPORT & IMPORT: ALL COUNTRIES
7.1.	EXPORT: ALL COUNTRIES FOR SURGICAL GLOVES MITTENS & MITTS
7.2.	EXPORT: ALL COUNTRIES FOR HOSPITAL SHEETING
7.3.	IMPORT: ALL COUNTRIES FOR SURGICAL GLOVES MITTENS & MITTS
7.4.	IMPORT: ALL COUNTRIES FOR HOSPITAL SHEETING
8.	FINANCIALS & COMPARISON OF MAJOR INDIAN PLAYERS/COMPANIES
8.1.	ABOUT FINANCIAL STATEMENTS OF CMIE DATABASE
8.2.	PROFITS & APPROPRIATIONS
8.3.	TOTAL LIABILITIES
8.4.	TOTAL ASSETS
8.5.	NET CASH FLOW FROM OPERATING ACTIVITIES



8.6. SECTION - I 8.6.1. Name of Company with Contact Details 8.6.2. Name of Director(S) 8.6.3. Plant Capacity Location of Plant 8.6.4. 8.6.5. Name of Raw Material(S) Consumed With Quantity & Cost 8.7. SECTION - II 8.7.1. **Assets** 8.7.2. Cash Flow 8.7.3. Cost as % Ge of Sales 8.7.4. Forex Transaction 8.7.5. Growth in Assets & Liabilities 8.7.6. Growth in Income & Expenditure 8.7.7. Income & Expenditure 8.7.8. Liabilities 8.7.9. Liquidity Ratios 8.7.10. **Profitability Ratio** 8.7.11. **Profits** 8.7.12. Return Ratios 8.7.13. Structure of Assets & Liabilities (%) 8.7.14. Working Capital & Turnover Ratios

9. COMPANY PROFILE OF MAJOR PLAYERS

10. EXPORT & IMPORT STATISTICS DATA OF INDIA

- 10.1. EXPORT STATISTICS DATA FOR SURGICAL HAND GLOVES
- 10.2. IMPORT STATISTICS DATA FOR SURGICAL HAND GLOVES



10.3. EXPORT STATISTICS DATA FOR MACKINTOSH SHEETS

11.PRESENT MANUFACTURERS

12.RAW MATERIAL

- 12.1. GRADES & APPLICATIONS
- 12.2. COMPOSITION

13.MANUFACTURING PROCESS

- 13.1. PROCESS OF SURGICAL HAND GLOVES
- 13.2. PROCESS OF MACKINTOSH SHEETS
- 14. PROCESS FLOW DIAGRAM
- 14.1. DIAGRAM OF SURGICAL HAND GLOVES
- 14.2. DIAGRAM OF MACKINTOSH SHEETS

15.BUYER'S LIST

15.1. CONTACT DETAILS OF BUYER'S



- 15.3. PLANT CAPACITY
- 15.4. LOCATION OF PLANT
- 15.5. COMPANY WISE CONSUMPTION DETAIL OF THE RAW MATERIALS

16. SUPPLIERS OF RAW MATERIAL

17. SUPPLIERS OF PLANT & MACHINERY

18. PHOTOGRAPHS/IMAGES FOR REFERENCE

- 18.1. PRODUCT PHOTOGRAPHS
- 18.2. RAW MATERIAL PHOTOGRAPHS
- 18.3. MACHINERY PHOTOGRAPHS



Project Financials

•	Project at a Glance	Annexure
•	Assumptions for Profitability workings	1
•	Plant Economics	2
•	Production Schedule	3
•	Land & Building	4
	Factory Land & Building Site Development Expenses	



•	Plant & Machinery5 Indigenous Machineries						
	Other Machineries (Miscellaneous, Laboratory etc.)						
•	Other Fixed Assets6						
	Furniture & Fixtures						
	Pre-operative and Preliminary Expenses						
	Technical Knowhow						
	Provision of Contingencies						
•	Working Capital Requirement Per Month7						
	Raw Material						
	Packing Material						
	Lab & ETP Chemical Cost						
	Consumable Store						



•	Overheads Required Per Month and Per Annum
•	Salary and Wages9
•	Turnover Per Annum10
•	Share Capital11
	Equity Capital Preference Share Capital



- Annexure 1 :: Cost of Project and Means of Finance
- Annexure 2 :: Profitability and Net Cash Accruals
- Revenue/Income/Realisation
- Expenses/Cost of Products/Services/Items
- Gross Profit
- Financial Charges
- Total Cost of Sales
- Net Profit After Taxes
- Net Cash Accruals



- Annexure 3 :: Assessment of Working Capital requirements
- Current Assets
- Gross Working Capital
- Current Liabilities
- Net Working Capital
- Working Note for Calculation of Work-in-process
- Annexure 4 :: Sources and Disposition of Funds



- Annexure 5 :: Projected Balance Sheets
- ROI (Average of Fixed Assets)
- RONW (Average of Share Capital)
- ROI (Average of Total Assets)
- Annexure 6 :: Profitability Ratios
- D.S.C.R
- Earnings Per Share (EPS)
- Debt Equity Ratio



• Annexure 7 :: Break-Even Analysis

- Variable Cost & Expenses
- Semi-Variable/Semi-Fixed Expenses
- Profit Volume Ratio (PVR)
- Fixed Expenses / Cost
- B.E.P



• Annexure 8 to 11 :: Sensitivity Analysis-Price/Volume

- Resultant N.P.B.T
- Resultant D.S.C.R
- Resultant PV Ratio
- Resultant DER
- Resultant ROI
- Resultant BEP



- Annexure 12 :: Shareholding Pattern and Stake Status
- Equity Capital
- Preference Share Capital
- Annexure 13 :: Quantitative Details-Output/Sales/Stocks
- Determined Capacity P.A of Products/Services
- Achievable Efficiency/Yield % of Products/Services/Items
- Net Usable Load/Capacity of Products/Services/Items
- Expected Sales/ Revenue/ Income of Products/ Services/
 Items



• Annexure 14 :: Product wise Domestic Sales

Realisation

• Annexure 15 :: Total Raw Material Cost

• Annexure 16 :: Raw Material Cost per unit

• Annexure 17 :: Total Lab & ETP Chemical Cost

• Annexure 18 :: Consumables, Store etc.

• Annexure 19 :: Packing Material Cost

• Annexure 20 :: Packing Material Cost Per Unit



• Annexure 21 :: Employees Expenses

• Annexure 22 :: Fuel Expenses

• Annexure 23 :: Power/Electricity Expenses

• Annexure 24 :: Royalty & Other Charges

• Annexure 25 :: Repairs & Maintenance Expenses

• Annexure 26 :: Other Manufacturing Expenses

• Annexure 27 :: Administration Expenses

• Annexure 28 :: Selling Expenses



- Annexure 29 :: Depreciation Charges as per Books (Total)
- Annexure 30 :: Depreciation Charges as per Books (P & M)
- Annexure 31 :: Depreciation Charges as per IT Act WDV (Total)
- Annexure 32 :: Depreciation Charges as per IT Act WDV (P & M)
- Annexure 33 :: Interest and Repayment Term Loans
- Annexure 34 :: Tax on Profits
- Annexure 35 :: Projected Pay-Back Period and IRR



Reasons for Buying our Report:

- This report helps you to identify a profitable project for investing or diversifying into by throwing light to crucial areas like industry size, market potential of the product and reasons for investing in the product
- This report provides vital information on the product like it's characteristics and segmentation
- This report helps you market and place the product correctly by identifying the target customer group of the product



- This report helps you understand the viability of the project by disclosing details like machinery required, project costs and snapshot of other project financials
- The report provides a glimpse of government regulations applicable on the industry
- The report provides forecasts of key parameters which helps to anticipate the industry performance and make sound business decisions



Our Approach:

- Our research reports broadly cover Indian markets, present analysis,
 outlook and forecast for a period of five years.
- The market forecasts are developed on the basis of secondary research and are cross-validated through interactions with the industry players
- We use reliable sources of information and databases. And information from such sources is processed by us and included in the report



Scope of the Report

The report titled "Market Survey cum Detailed Techno Economic Feasibility Report on Surgical Hand Gloves and Mackintosh Sheets." provides an insight into Surgical Hand Gloves and Mackintosh Sheets market in India with focus on uses and applications, Manufacturing Process, Process Flow Sheets, Plant Layout and Project Financials of Surgical Hand Gloves and Mackintosh Sheets project. The report assesses the market sizing and growth of the Indian Surgical Hand Gloves and Mackintosh Sheets Industry. While expanding a current business or while venturing into new business, entrepreneurs are often faced with the dilemma of zeroing in on a suitable product/line. And before diversifying/venturing into any product, they wish to study the following aspects of the identified product:



- Good Present/Future Demand
- Export-Import Market Potential
- Raw Material & Manpower Availability
- Project Costs and Payback Period

We at NPCS, through our reliable expertise in the project consultancy and market research field, have demystified the situation by putting forward the emerging business opportunity in the Surgical Hand Gloves and Mackintosh Sheets sector in India along with its business prospects. Through this report we have identified Surgical Hand Gloves and Mackintosh Sheets project as a lucrative investment avenue.



Tags

#Surgical_Hand_Gloves_Manufacturing, #Hospital_Sheet, Rubber Gloves, Medical Glove, #Surgical_Glove_Making_Business, Surgical Gloves Manufacturing Plant Cost, #Mackintosh_Sheeting, #Mackintosh_Rubber_Sheets_Manufacture, Surgical Gloves Manufacturing Project Report, Mackintosh Rubber Sheet, Glove Manufacturing Process Pdf, #Mackintosh_Rubber_Sheets_Production, Surgical Hand Gloves Production, Gloves Manufacturing Business Plan, Mackintosh Sheet, Gloves Manufacturing Plant Cost, Rubber Sheet, Surgical Gloves Manufacture, Surgical Gloves Manufacturing Process, Disposable Gloves Manufacturing Process, Surgical Hand Gloves, Medical & Surgical Clothing, Surgical, #Medical_Glove_Manufacturing_Business, Manufacture of Surgical Hand Gloves, Medical Rubber Sheets Manufacture, Rubber Mat, Mackintosh Sheet Uses, #Rubber_Sheet_Manufacturing, Rubber Sheet Making Process, Mackintosh Rolls, Draw Sheets & Hospital Sheeting, How to Start Sheet Manufacturing Business in India, #Project_Report_on_Surgical_Hand_Gloves_Manufacturing_Industry, Detailed Project Report on Mackintosh Rubber Sheets Production, Project Report on Surgical Hand Gloves Production. #Pre_Investment_Feasibility_Study_on_Mackintosh_Rubber_Sheets_Production, Techno-Economic feasibility study on Hospital Sheet Production, Feasibility report on Mackintosh Rubber Sheets Production, Free Project Profile on Hospital Sheet Production, Project profile on Surgical Hand Gloves Production, Download free project profile on Mackintosh Rubber Sheets Production, Rubber Sheet Manufacturing Process, Sheet Rubber Production, Processing of Rubber Sheet, Mackintosh Sheets and Surgical Hand Gloves Manufacturing Business



Niir Project Consultancy Services (NPCS)
can provide Detailed Project Report on
Mackintosh Sheets (Hospital Rubber Sheet)
and Surgical Hand Gloves Manufacturing
Business.

Production of Medical Gloves and Surgical Mackintosh Rubber Sheet

See more

https://goo.gl/b7XztE

https://goo.gl/ge8adK

https://goo.gl/e5vRjp



Visit us at

www.entrepreneurindia.co



Take a look at Niir Project Consultancy Services on #Street View

https://goo.gl/VstWkd

Locate us on

Google Maps

https://goo.gl/maps/BKkUtq9gevT2



OUR CLIENTS

Our inexhaustible Client list includes public-sector companies, Corporate Houses, Government undertaking, individual entrepreneurs, NRI, Foreign investors, non-profit organizations and educational institutions from all parts of the World. The list is just a glimpse of our esteemed & satisfied Clients.

Click here to take a look https://goo.gl/G3ICjV



Free Instant Online Project Identification and Selection Service

Our Team has simplified the process for you by providing a "Free Instant Online Project Identification & Selection" search facility to identify projects based on multiple search parameters related to project costs namely: Plant & Machinery Cost, Total Capital Investment, Cost of the project, Rate of Return% (ROR) and Break Even Point % (BEP). You can sort the projects on the basis of mentioned pointers and identify a suitable project matching your investment requisites......Read more



Download Complete List of Project Reports:

Detailed Project Reports

NPCS is manned by engineers, planners, specialists, financial experts, economic analysts and design specialists with extensive experience in the related industries.

Our Market Survey cum Detailed Techno Economic Feasibility Report provides an insight of market in India. The report assesses the market sizing and growth of the Industry. While expanding a current business or while venturing into new business, entrepreneurs are often faced with the dilemma of zeroing in on a suitable product/line.



And before diversifying/venturing into any product, they wish to study the following aspects of the identified product:

- Good Present/Future Demand
- Export-Import Market Potential
- Raw Material & Manpower Availability
- Project Costs and Payback Period

The detailed project report covers all aspect of business, from analyzing the market, confirming availability of various necessities such as Manufacturing Plant, Detailed Project Report, Profile, Business Plan, Industry Trends, Market Research, Survey, Manufacturing Process, Machinery, Raw Materials, Feasibility Study, Investment Opportunities, Cost and Revenue, Plant Economics, Production Schedule,



Working Capital Requirement, uses and applications, Plant Layout, Project Financials, Process Flow Sheet, Cost of Project, Projected Balance Sheets, Profitability Ratios, Break Even Analysis. The DPR (Detailed Project Report) is formulated by highly accomplished and experienced consultants and the market research and analysis are supported by a panel of experts and digitalized data bank.

We at NPCS, through our reliable expertise in the project consultancy and market research field, have demystified the situation by putting forward the emerging business opportunity in India along with its business prospects......Read more



Contact us

NIIR PROJECT CONSULTANCY SERVICES

106-E, Kamla Nagar, Opp. Spark Mall,

New Delhi-110007, India.

Email: <u>npcs.ei@gmail.com</u>, <u>info@entrepreneurindia.co</u>

Tel: +91-11-23843955, 23845654, 23845886, 8800733955

Mobile: +91-9811043595

Fax: +91-11-23845886

Website: www.entrepreneurindia.co, www.niir.org

Take a look at NIIR PROJECT CONSULTANCY SERVICES on #StreetView

https://goo.gl/VstWkd



NIIR PROJECT CONSULTANCY SERVICES

An ISO 9001:2015 Company



Who are we?

- One of the leading reliable names in industrial world for providing the most comprehensive technical consulting services
- We adopt a systematic approach to provide the strong fundamental support needed for the effective delivery of services to our Clients' in India & abroad



We at NPCS want to grow with you by providing solutions scale to suit your new operations and help you reduce risk and give a high return on application investments. We have successfully achieved top-notch quality standards with a high level of customer appreciation resulting in long lasting relation and large amount of referral work through technological breakthrough and innovative concepts. A large number of our Indian, Overseas and NRI Clients have appreciated our expertise for excellence which speaks volumes about our commitment and dedication to every client's success.



We bring deep, functional expertise, but are known for our holistic perspective: we capture value across boundaries and between the silos of any organization. We have proven a multiplier effect from optimizing the sum of the parts, not just the individual pieces. We actively encourage a culture of innovation, which facilitates the development of new technologies and ensures a high quality product.



What do we offer?

- Project Identification
- Detailed Project Reports/Pre-feasibility Reports
- Market Research Reports
- Business Plan
- Technology Books and Directory
- Industry Trend
- Databases on CD-ROM
- Laboratory Testing Services
- Turnkey Project Consultancy/Solutions
- Entrepreneur India (An Industrial Monthly Journal)



How are we different?

- We have two decades long experience in project consultancy and market research field
- We empower our customers with the prerequisite know-how to take sound business decisions
- We help catalyze business growth by providing distinctive and profound market analysis
- We serve a wide array of customers, from individual entrepreneurs to Corporations and Foreign Investors
- We use authentic & reliable sources to ensure business precision



Our Approach

Requirement collection

Thorough analysis of the project

Economic feasibility study of the Project

Market potential survey/research

Report Compilation



Contact us

NIIR PROJECT CONSULTANCY SERVICES

106-E, Kamla Nagar, Opp. Spark Mall,

New Delhi-110007, India.

Email: <u>npcs.ei@gmail.com</u>, <u>info@entrepreneurindia.co</u>

Tel: +91-11-23843955, 23845654, 23845886, 8800733955

Mobile: +91-9811043595

Fax: +91-11-23845886

Website: www.entrepreneurindia.co, www.niir.org

Take a look at NIIR PROJECT CONSULTANCY SERVICES on #StreetView

https://goo.gl/VstWkd



Follow us



https://www.linkedin.com/company/niir-project-consultancy-services



>https://www.facebook.com/NIIR.ORG



▶<u>https://www.youtube.com/user/NIIRproject</u>



>https://plus.google.com/+EntrepreneurIndiaNewDelhi



>https://twitter.com/npcs_in



https://www.pinterest.com/npcsindia/





For more information, visit us at:

www.niir.org
www.entrepreneurindia.co

